STATE OF FLORIDA

COMPLIANCE AND INTERNAL CONTROLS OVER FINANCIAL REPORTING AND FEDERAL AWARDS

In Accordance With OMB Circular A-133

For the Fiscal Year Ended June 30, 2014



STATE OF FLORIDA AUDITOR GENERAL DAVIDW. MARTIN, CPA

The Auditor General conducts audits of governmental entities to provide the Legislature, Florida's citizens, public entity management, and other stakeholders unbiased, timely, and relevant information for use in promoting government accountability and stewardship and improving government operations.

Inquiries regarding financial statement-related findings should be addressed directly to Kathryn Walker, CPA, Audit Manager, by e-mail at kathrynwalker@aud.state.fl.us or by telephone at (850) 412-2781. Inquiries regarding Federal awards findings for State universities or colleges should be addressed directly to James R. Stultz, CPA, Audit Manager, by e-mail at immstultz@aud.state.fl.us, or by telephone at (850) 412-2869. Please address all other inquiries regarding this report to Jane Flowers, CPA, Audit Manager, by e-mail at janeflowers@aud.state.fl.us or by telephone at (850) 412-2757.

This report and other audit reports prepared by the Auditor General can be obtained on our Web site at

www.myflorida.com/audgen; by telephone at (850) 412-2722; or by mail at G74 Claude Pepper Building, 111 West Madison

Street, Tallahassee, Florida 32399-1450.

STATE OF FLORIDA COMPLIANCE AND INTERNAL CONTROLS OVER FINANCIAL REPORTING AND FEDERAL AWARDS

TABLE OF CONTENTS

	PAGE NO.
EXECUTIVE SUMMARY	i
INDEPENDENT AUDITOR'S REPORT ON INTERNAL CONTROL OVER FINANCIAL	
REPORTING AND ON COMPLIANCE AND OTHER MATTERS BASED ON AN AUDIT	
OF FINANCIAL STATEMENTS PERFORMED IN ACCORDANCE WITH GOVERNMENT	
AUDITING STANDARDS	1
INDEPENDENT AUDITOR'S REPORT ON COMPLIANCE FOR EACH MAJOR FEDERAL	
PROGRAM AND REPORT ON INTERNAL CONTROL OVER COMPLIANCE	3
INDEPENDENT AUDITOR'S REPORT ON THE SCHEDULE OF EXPENDITURES OF	
FEDERAL AWARDS REQUIRED BY OMB CIRCULAR A-133	7
SCHEDULE OF FINDINGS AND QUESTIONED COSTS	
SUMMARY OF AUDIT RESULTS	9
LISTING OF MAJOR PROGRAMS.	10
FINANCIAL STATEMENTS FINDINGS	11
FEDERAL FINDINGS AND QUESTIONED COSTS	21
SCHEDULE OF EXPENDITURES OF FEDERAL AWARDS	141
EXHIBIT AND INDEXES	
OTHER REPORTS	319
INDEX OF FINDINGS BY STATE AGENCY	321
INDEX OF FEDERAL FINDINGS BY STATE UNIVERSITY AND COLLEGE	323
INDEX OF FEDERAL FINDINGS BY FEDERAL AGENCY AND COMPLIANCE REQUIREMENT	325

EXECUTIVE SUMMARY

SUMMARY OF INDEPENDENT AUDITOR'S REPORT ON FINANCIAL STATEMENTS

The State of Florida's basic financial statements, as of and for the fiscal year ended June 30, 2014, were fairly presented in all material respects, in accordance with accounting principles generally accepted in the United States. Our report is included in the Florida Comprehensive Annual Financial Report for fiscal year ended June 30, 2014, issued by the Chief Financial Officer.

SUMMARY OF INDEPENDENT AUDITOR'S REPORT ON INTERNAL CONTROL
OVER FINANCIAL REPORTING AND ON COMPLIANCE AND OTHER MATTERS
BASED ON AN AUDIT OF FINANCIAL STATEMENTS PERFORMED
IN ACCORDANCE WITH GOVERNMENT AUDITING STANDARDS

Internal Control Over Financial Reporting

We noted the following matters involving the internal control over financial reporting and its operation to be material weaknesses:

- The Agency for Health Care Administration inadvertently overlooked various errors in the calculation of the year-end receivable due from the Federal Government. (Finding No. 2014-001)
- ➤ The Agency for Health Care Administration did not reclassify drug rebates (refunds) from Other Revenue to a reduction of the corresponding expenditure account. (Finding No. 2014-002)

We noted the following matter involving the internal control over financial reporting and its operation to be a significant deficiency:

➤ The Department of Economic Opportunity was unable to obtain all relevant data needed to calculate the allowance for uncollectibles account related to the overpayment of reemployment assistance benefit payments. (Finding No. 2014-003)

We noted the following additional matters that we reported to management but did not consider to be significant deficiencies:

- ➤ The Department of Financial Services did not consider information in the June 30, 2014, Special Disability Trust Fund Actuarial Report when recording adjusting entries for the Special Disability Trust Fund. (Finding No. 2014-004)
- ➤ The Agency for Health Care Administration procedures for preparing the Schedule of Expenditures of Federal Awards data form were not sufficient to ensure amounts reported were accurate. (Finding No. 2014-005)

SUMMARY OF INDEPENDENT AUDITOR'S REPORT ON COMPLIANCE FOR EACH MAJOR FEDERAL PROGRAM AND REPORT ON INTERNAL CONTROL OVER COMPLIANCE

State agencies, universities, and colleges administered approximately 590 Federal awards programs or program clusters during the 2013-14 fiscal year. Expenditures for the 36 major programs totaled \$31.8 billion, or approximately 91 percent of the total expenditures of \$35 billion, as reported on the supplementary Schedule of Expenditures of Federal Awards.

Compliance requirements for Federal awards programs are established in the *OMB Circular A-133 Compliance Supplement*. Types of compliance requirements include: Activities Allowed or Unallowed; Allowable Costs/Cost Principles; Cash Management; Eligibility; Equipment and Real Property Management; Matching, Level of Effort, Earmarking; Period of Availability of Federal Funds; Procurement and Suspension and Debarment; Reporting; Subrecipient Monitoring; and Special Tests and Provisions.

Compliance

The State of Florida complied, in all material respects, with the compliance requirements applicable to each of its major Federal awards programs, except as described in the following instances, which resulted in opinion qualifications:

- ➤ The Department of Economic Development computer system, CONNECT, used to process and maintain Unemployment Insurance (UI) Program data did not provide accurate and complete UI claims payment data, including overpayment data, such that all Federal reports could be accurately completed and timely submitted. Additionally, the Department of Economic Development could not provide complete records to demonstrate that benefit overpayments were properly identified and handled, and did not follow the established benefit accuracy measurement (BAM) case investigation procedures and methodology necessary to meet Federal BAM program testing requirements for the UI Program. (Finding Nos. 2014-009, 2014-010, and 2014-011)
- ➤ Department of Transportation procedures were not sufficient to ensure that the Federal Financial Reports for the Federal Transit Cluster were properly completed and, as a result, the Department of Transportation submitted reports that may have included inaccurate information. (Finding No. 2014-014)
- ➤ The Department of Education did not meet the Federal maintenance of effort (MOE) requirement for the Career and Technical Education Basic Grants to States Program. (Finding No. 2014-018)
- ➤ The Department of Education did not follow established procedures to obtain periodic certifications for employees whose salaries and benefits were paid solely from Rehabilitation Services Vocational Rehabilitation Grants to States Program funds. (Finding No. 2014-019)
- ➤ The Department of Children and Families failed to impose Child Support Enforcement sanctions for uncooperative Temporary Assistance for Needy Families (TANF) recipients. (Finding No. 2014-027)
- ➤ The Division of Emergency Management did not always require adequate documentation be submitted by subgrantees to substantiate amounts requested for reimbursement for the Homeland Security Grant Program. Additionally, one subgrantee was reimbursed for payments for unused leave charged directly to the Program, contrary to Federal regulations. (Finding No. 2014-045)

The results of our audit also disclosed other instances of noncompliance pertaining to programs administered by various State agencies, universities, and colleges as described in the SCHEDULE OF FINDINGS AND QUESTIONED COSTS. Some of the instances of noncompliance resulted in questioned costs subject to disallowance by the grantor agency.

Internal Control Over Compliance

We noted numerous matters at various State agencies, universities, and colleges involving internal control over compliance and its operation that we considered to be material weaknesses or significant deficiencies. Material weaknesses and significant deficiencies are described in the SCHEDULE OF FINDINGS AND

QUESTIONED COSTS and pertained to several compliance requirements. The following deficiencies in internal control over compliance were considered material weaknesses:

- The Department of Economic Development computer system, CONNECT, used to process and maintain UI Program data did not provide accurate and complete UI claims payment data, including overpayment data, such that all Federal reports could be accurately completed and timely submitted. Additionally, the Department of Economic Development could not provide complete records to demonstrate that benefit overpayments were properly identified and handled for the UI Program and did not follow the established benefit accuracy measurement (BAM) case investigation procedures and methodology necessary to meet Federal BAM program testing requirements. (Finding Nos. 2014-009, 2014-010, and 2014-011)
- ➤ Department of Transportation procedures were not sufficient to ensure that the Federal Financial Reports for the Federal Transit Cluster were properly completed and, as a result, the Department of Transportation submitted reports that may have included inaccurate information. (Finding No. 2014-014)
- ➤ The Department of Education did not follow established procedures to obtain periodic certifications for employees whose salaries and benefits were paid solely from Rehabilitation Services Vocational Rehabilitation Grants to States Program funds. (Finding No. 2014-019)
- ➤ The Department of Children and Families did not always pay TANF benefits in the correct amount, and did not always timely process Income Eligibility and Verification System (IEVS) data exchange responses. (Finding No. 2014-024)
- ➤ The Department of Children and Families failed to impose Child Support Enforcement sanctions for uncooperative TANF recipients. (Finding No. 2014-027)
- ➤ The Division of Emergency Management did not always require adequate documentation be submitted by subgrantees to substantiate amounts requested for reimbursement for the Homeland Security Grant Program. Additionally, one subgrantee was reimbursed for payments for unused leave charged directly to the Program, contrary to Federal regulations. (Finding No. 2014-045)

SUMMARY OF INDEPENDENT AUDITOR'S REPORT ON THE SCHEDULE OF EXPENDITURES OF FEDERAL AWARDS REQUIRED BY OMB CIRCULAR A-133

The State's Schedule of Expenditures of Federal Awards (SEFA) is presented for purposes of additional analysis as required by OMB Circular A-133 and is not a required part of the State's basic financial statements. The State's SEFA does not include Federal awards expenditures for the State's blended component units, Workforce Florida, Inc., Scripps Florida Funding Corporation, and Space Florida; discretely presented component units of the State's universities and colleges; or discretely presented component units other than the State's universities and colleges. Information on the SEFA is fairly stated, in all material respects, in relation to the basic financial statements taken as a whole.

AMERICAN RECOVERY AND REINVESTMENT ACT OF 2009 (ARRA)

During the 2013-14 fiscal year, the State of Florida received and expended over \$458 million in Federal funding provided pursuant to ARRA. The United States Congress mandated additional reporting and transparency requirements to be met by recipients of ARRA funds, and the Federal Single Audit has been identified as one of the tools used to measure the degree of stewardship and accountability provided by the states for moneys provided under ARRA. Expenditures of ARRA funds are separately identified on the supplementary Schedule of Expenditures of Federal Awards. Programs that included ARRA funds, and for which ARRA-related findings are disclosed in the SCHEDULE OF FINDINGS AND QUESTIONED COSTS, are distinctively identified in the SCHEDULE OF FINDINGS AND QUESTIONED COSTS and the INDEX OF FEDERAL FINDINGS BY FEDERAL AGENCY AND COMPLIANCE REQUIREMENT.

SCOPE

As a condition of receiving Federal funds, the U.S. Office of Management and Budget (OMB) requires, as described in OMB Circular A-133, an audit of the State's financial statements and major Federal awards

programs. Pursuant to Section 11.45, Florida Statutes, we conducted an audit of the basic financial statements of the State of Florida as of and for the fiscal year ended June 30, 2014. We also subjected supplementary information contained in the State's Comprehensive Annual Financial Report and the State's Schedule of Expenditures of Federal Awards to auditing procedures applied in our audit of the basic financial statements. Additionally, we audited the State's compliance with governing requirements for the Federal awards programs or program clusters that we identified as major programs for the fiscal year ended June 30, 2014.

OBJECTIVES

The objectives of our audit were:

- ➤ The expression of opinions concerning whether the State's basic financial statements were presented fairly, in all material respects, in accordance with accounting principles generally accepted in the United States of America.
- ➤ The expression of an opinion concerning whether the State's Schedule of Expenditures of Federal Awards is presented fairly, in all material respects, in relation to the State's basic financial statements taken as a whole.
- To obtain an understanding of the internal control over compliance for each major Federal awards program, assess the control risk, and perform tests of controls, unless the controls were deemed to be ineffective.
- The expression of opinions concerning whether the State complied, in all material respects, with laws, regulations, and the provisions of contracts or grant agreements that may have a direct and material effect applicable to each of the major Federal awards programs.

METHODOLOGY

We conducted our audit in accordance with auditing standards generally accepted in the United States of America, applicable standards contained in *Government Auditing Standards* issued by the Comptroller General of the United States, and OMB Circular A-133.



DAVID W. MARTIN, CPA AUDITOR GENERAL

AUDITOR GENERAL STATE OF FLORIDA

G74 Claude Pepper Building 111 West Madison Street Tallahassee, Florida 32399-1450



PHONE: 850-412-2722 FAX: 850-488-6975

The President of the Senate, the Speaker of the House of Representatives, and the Legislative Auditing Committee

INDEPENDENT AUDITOR'S REPORT ON INTERNAL CONTROL OVER FINANCIAL REPORTING AND ON COMPLIANCE AND OTHER MATTERS BASED ON AN AUDIT OF FINANCIAL STATEMENTS PERFORMED IN ACCORDANCE WITH GOVERNMENT AUDITING STANDARDS

We have audited in accordance with auditing standards generally accepted in the United States of America and the standards applicable to financial audits contained in *Government Auditing Standards* issued by the Comptroller General of the United States, the financial statements of the governmental activities, the business-type activities, the aggregate discretely presented component units, each major fund, and the aggregate remaining fund information of the State of Florida, as of and for the fiscal year ended June 30, 2014, and the related notes to the financial statements, which collectively comprise the State of Florida's basic financial statements, and have issued our report thereon dated February 27, 2015. Our report includes a reference to other auditors who audited the financial statements of the Prepaid College Program Fund, Florida Turnpike System, Hurricane Catastrophe Fund, College Savings Plan, trust fund maintained by the State Board of Administration to account for the investments of the Public Employee Optional Retirement Program, assets and investment income of the Florida Retirement System Defined Benefit Pension Plan, Florida Housing Finance Corporation, Citizens Property Insurance Corporation, component units related to the State's universities and community colleges, and certain other funds and entities as described in our report on the State of Florida's financial statements. This report does not include the results of the other auditors' testing of internal control over financial reporting or compliance and other matters that are reported on separately by those auditors.

Internal Control over Financial Reporting

In planning and performing our audit of the financial statements, we considered the State's internal control over financial reporting (internal control) to determine the audit procedures that are appropriate in the circumstances for the purpose of expressing our opinions on the financial statements, but not for the purpose of expressing an opinion on the effectiveness of the State's internal control. Accordingly, we do not express an opinion on the effectiveness of the State's internal control.

Our consideration of internal control was for the limited purpose described in the first paragraph of this section and was not designed to identify all deficiencies in internal control that might be material weaknesses or significant deficiencies and therefore, material weaknesses or significant deficiencies may exist that were not identified. However,

as described in the accompanying **SCHEDULE OF FINDINGS AND QUESTIONED COSTS**, we identified certain deficiencies in internal control that we consider to be a material weaknesses and a significant deficiency.

A deficiency in internal control exists when the design or operation of a control does not allow management or employees, in the normal course of performing their assigned functions, to prevent, or detect and correct, misstatements on a timely basis. A material weakness is a deficiency, or combination of deficiencies, in internal control such that there is a reasonable possibility that a material misstatement of the financial statements will not be prevented, or detected and corrected on a timely basis. We consider the deficiencies described in finding Nos. 2014-001 and 2014-002 in the FINANCIAL STATEMENTS FINDINGS section of the accompanying SCHEDULE OF FINDINGS AND QUESTIONED COSTS to be material weaknesses.

A *significant deficiency* is a deficiency, or a combination of deficiencies, in internal control that is less severe than a material weakness, yet important enough to merit attention by those charged with governance. We consider the deficiency described in finding Nos. 2014-003 in the **FINANCIAL STATEMENTS FINDINGS** section of the accompanying **SCHEDULE OF FINDINGS AND QUESTIONED COSTS** to be a significant deficiency.

Compliance and Other Matters

As part of obtaining reasonable assurance about whether the State's financial statements are free from material misstatement, we performed tests of its compliance with certain provisions of laws, administrative rules, regulations, contracts, and grant agreements, noncompliance with which could have a direct and material effect on the determination of financial statement amounts. However, providing an opinion on compliance with those provisions was not an objective of our audit, and accordingly, we do not express such an opinion. The results of our tests disclosed no instances of noncompliance or other matters that are required to be reported under *Government Auditing Standards*.

Additional Matters

We also noted two additional matters involving the State's internal control that we reported to management as finding Nos. 2014-004 and 2014-005 in the **FINANCIAL STATEMENTS FINDINGS** section of the accompanying **SCHEDULE OF FINDINGS AND QUESTIONED COSTS**.

State of Florida Response to Findings

State agency responses to the findings identified in our audit are included in the **SCHEDULE OF FINDINGS AND QUESTIONED COSTS**. The State agency responses were not subjected to auditing procedures applied in the audit of the financial statements and, accordingly, we express no opinion on them.

Purpose of the Report

The purpose of this report is solely to describe the scope of our testing of internal control and compliance and the result of that testing, and not to provide an opinion on the effectiveness of the State's internal control or on compliance. This report is an integral part of an audit performed in accordance with *Government Auditing Standards* in considering the State of Florida's internal control and compliance. Accordingly, this report is not suitable for any other purpose.

Respectfully submitted,

David W. Martin, CPA February 27, 2015



DAVID W. MARTIN, CPA AUDITOR GENERAL

AUDITOR GENERAL STATE OF FLORIDA

G74 Claude Pepper Building 111 West Madison Street Tallahassee, Florida 32399-1450



PHONE: 850-412-2722 Fax: 850-488-6975

The President of the Senate, the Speaker of the House of Representatives, and the Legislative Auditing Committee

INDEPENDENT AUDITOR'S REPORT ON COMPLIANCE FOR EACH MAJOR FEDERAL PROGRAM AND REPORT ON INTERNAL CONTROL OVER COMPLIANCE

Report on Compliance for Each Major Federal Program

We have audited the State of Florida's compliance with the types of compliance requirements described in the *OMB Circular A-133 Compliance Supplement* that could have a direct and material effect on each of the State of Florida's major Federal programs for the fiscal year ended June 30, 2014. The State of Florida's major Federal programs are identified in the **SUMMARY OF AUDITOR'S RESULTS** section of the accompanying **SCHEDULE OF FINDINGS AND QUESTIONED COSTS**.

The State of Florida's basic financial statements include the operations of component units which received Federal awards during the fiscal year ended June 30, 2014, that are not included in the State's Schedule of Expenditures of Federal Awards required by OMB Circular A-133. Our audit of Federal awards, described below, did not include the operations of the blended component units, Workforce Florida, Inc., Scripps Florida Funding Corporation, and Space Florida; discretely presented component units of the State of Florida's universities and colleges; or discretely presented component units other than the State of Florida's universities and colleges. As applicable, Federal awards administered by these component units are the subjects of audits completed by other auditors. Our audit also did not include the operations of the Legislature.

Management's Responsibility

Management is responsible for compliance with the requirements of laws, regulations, contracts, and grants applicable to its Federal programs.

Auditor's Responsibility

Our responsibility is to express an opinion on compliance for each of the State of Florida's major Federal programs based on our audit of the types of compliance requirements referred to above. We conducted our audit of compliance in accordance with auditing standards generally accepted in the United States of America; the standards applicable to financial audits contained in *Government Auditing Standards*, issued by the Comptroller General of the United States; and OMB Circular A-133, *Audits of States, Local Governments, and Non-Profit Organizations*. Those standards and OMB Circular A-133 require that we plan and perform the audit to obtain reasonable assurance about whether noncompliance with the types of compliance requirements referred to above that could have a direct and

material effect on a major Federal program occurred. An audit includes examining, on a test basis, evidence about the State of Florida's compliance with those requirements and performing such other procedures as we considered necessary in the circumstances.

We believe that our audit provides a reasonable basis for our opinion on compliance for each major Federal program. However, our audit does not provide a legal determination of the State of Florida's compliance.

Basis for Qualified Opinion on the Unemployment Insurance Program, Federal Transit Cluster, Career and Technical Education – Basic Grants to States Program, Rehabilitation Services – Vocational Rehabilitation Grants to States Program, Temporary Assistance for Needy Families (TANF) Program, and Homeland Security Grant Program

As described in the accompanying **SCHEDULE OF FINDINGS AND QUESTIONED COSTS**, the State of Florida did not comply with requirements regarding the following:

Finding No. 2014-	CFDA No(s).	Major Program (or Cluster) Name	Compliance Requirement(s)
009	17.225	Unemployment Insurance	Reporting
010	17.225	Unemployment Insurance	Special Tests and Provisions – Unemployment Compensation Program Integrity - Overpayments
011	17.225	Unemployment Insurance	Special Tests and Provisions – Unemployment Insurance Benefit Payments
014	20.500, 20.507, 20.525, and 20.526	Federal Transit Cluster	Reporting
018	84.048	Career and Technical Education – Basic Grants to States	Matching, Level of Effort, Earmarking
019	84.126	Rehabilitation Services – Vocational Rehabilitation Grants to States	Allowable Costs/Cost Principles
027	93.558	Temporary Assistance for Needy Families	Special Tests and Provisions – Child Support Non-Cooperation
045	97.067	Homeland Security Grant Program	Activities Allowed or Unallowed and Allowable Costs/Cost Principles

Compliance with such requirements is necessary, in our opinion, for the State of Florida to comply with the requirements applicable to the respective Program.

Qualified Opinion on the Unemployment Insurance Program, Federal Transit Cluster, Career and Technical Education – Basic Grants to States Program, Rehabilitation Services – Vocational Rehabilitation Grants to States Program, Temporary Assistance for Needy Families (TANF) Program, and Homeland Security Grant Program

In our opinion, except for the noncompliance described in the Basis for Qualified Opinion paragraph, the State of Florida complied, in all material respects, with the types of compliance requirements referred to above that could have a direct and material effect on the Unemployment Insurance Program, Federal Transit Cluster, Career and Technical Education – Basic Grants to States Program, Rehabilitation Services – Vocational Rehabilitation Grants to States Program, Temporary Assistance for Needy Families (TANF) Program, and Homeland Security Grant Program for the fiscal year ended June 30, 2014.

Unmodified Opinion on Each of the Other Major Federal Programs

In our opinion, the State of Florida complied, in all material respects, with the types of compliance requirements referred to above that could have a direct and material effect on each of its other major Federal programs identified in the SUMMARY OF AUDITOR'S RESULTS section of the accompanying SCHEDULE OF FINDINGS AND QUESTIONED COSTS for the fiscal year ended June 30, 2014.

Other Matters

The results of our auditing procedures disclosed other instances of noncompliance, which are required to be reported in accordance with OMB Circular A-133 and which are described in the accompanying **SCHEDULE OF FINDINGS AND QUESTIONED COSTS** as:

Finding Nos. 2014-:			
006	013	015	017-018
022-026	028-030	032-036	038-040
043-044	046-047	050-069	

Our opinion on each major Federal program is not modified with respect to these matters.

The State agencies', universities', and colleges' responses to the noncompliance findings identified in our audit are described in the accompanying **SCHEDULE OF FINDINGS AND QUESTIONED COSTS**. The State agencies', universities', and colleges' responses were not subjected to the auditing procedures applied in the audit of compliance and, accordingly, we express no opinion on the responses.

Report on Internal Control Over Compliance

Management of the State of Florida is responsible for establishing and maintaining effective internal control over compliance with the types of compliance requirements referred to above. In planning and performing our audit of compliance, we considered the State of Florida's internal control over compliance with the types of requirements that could have a direct and material effect on each major Federal program to determine the auditing procedures that are appropriate in the circumstances for the purpose of expressing an opinion on compliance for each major Federal program and to test and report on internal control over compliance in accordance with OMB Circular A-133, but not for the purpose of expressing an opinion on the effectiveness of internal control over compliance. Accordingly, we do not express an opinion on the effectiveness of the State of Florida's internal control over compliance.

Our consideration of internal control over compliance was for the limited purpose described in the preceding paragraph and was not designed to identify all deficiencies in internal control over compliance that might be material weaknesses or significant deficiencies and therefore, material weaknesses or significant deficiencies may exist that were not identified. However, as discussed below, we identified certain deficiencies in internal control over compliance that we consider to be material weaknesses and significant deficiencies.

A deficiency in internal control over compliance exists when the design or operation of a control over compliance does not allow management or employees, in the normal course of performing their assigned functions, to prevent, or detect and correct, noncompliance with a type of compliance requirement of a Federal program on a timely basis. A material weakness in internal control over compliance is a deficiency, or combination of deficiencies, in internal control over compliance, such that there is a reasonable possibility that material noncompliance with a type of compliance requirement of a Federal program will not be prevented, or detected and corrected, on a timely basis. We consider the deficiencies in internal control over compliance described in the following findings of the accompanying SCHEDULE OF FINDINGS AND QUESTIONED COSTS to be material weaknesses:

Finding No. 2014-	CFDA No(s).	Major Program (or Cluster) Name	Compliance Requirement(s)
009	17.225	Unemployment Insurance	Reporting
010	17.225	Unemployment Insurance	Special Tests and Provisions – Unemployment Compensation Program Integrity – Overpayments
011	17.225	Unemployment Insurance	Special Test and Provisions – Unemployment Insurance Benefit Payments
014	20.500, 20.507, 20.525, and 20.526	Federal Transit Cluster	Reporting
019	84.126	Rehabilitation Services – Vocational Rehabilitation Grants to States	Allowable Costs/Cost Principles
024	93.558	Temporary Assistance for Needy Families	Eligibility
027	93.558	Temporary Assistance for Needy Families	Special Tests and Provisions – Child Support Non-Cooperation
045	97.067	Homeland Security Grant Program	Activities Allowed or Unallowed and Allowable Costs/Cost Principles

A significant deficiency in internal control over compliance is a deficiency, or a combination of deficiencies, in internal control over compliance with a type of compliance requirement of a Federal program that is less severe than a material weakness in internal control over compliance, yet important enough to merit attention by those charged with governance. We consider the deficiencies in internal control over compliance described in the following findings of the accompanying **SCHEDULE OF FINDINGS AND QUESTIONED COSTS** to be significant deficiencies:

Finding Nos. 2	014-:		
006-008	012	016-017	020-023
025	030-042	044	046
048-049	051-052	054-055	058-061

The State agencies', universities', and colleges' responses to the internal control over compliance findings identified in our audit are described in the accompanying **SCHEDULE OF FINDINGS AND QUESTIONED COSTS**. The State agencies', universities', and colleges' responses were not subjected to the auditing procedures applied in the audit of compliance and, accordingly, we express no opinion on the responses.

Purpose of this Report

The purpose of this report on internal control over compliance is solely to describe the scope of our testing of internal control over compliance and the results of that testing based on the requirements of OMB Circular A-133. Accordingly, this report is not suitable for any other purpose.

Respectfully submitted,

David W. Martin, CPA Tallahassee, Florida

March 24, 2015



DAVID W. MARTIN, CPA AUDITOR GENERAL

AUDITOR GENERAL STATE OF FLORIDA

G74 Claude Pepper Building
111 West Madison Street
Tallahassee, Florida 32399-1450



PHONE: 850-412-2722 Fax: 850-488-6975

The President of the Senate, the Speaker of the House of Representatives, and the Legislative Auditing Committee

INDEPENDENT AUDITOR'S REPORT ON THE SCHEDULE OF EXPENDITURES OF FEDERAL AWARDS REQUIRED BY OMB CIRCULAR A-133

We have audited the financial statements of the governmental activities, the business-type activities, the aggregate discretely presented component units, each major fund, and the aggregate remaining fund information of the State of Florida as of and for the year ended June 30, 2014, and the related notes to the financial statements, which collectively comprise the State of Florida's basic financial statements. We issued our Independent Auditor's Report thereon dated February 27, 2015, which contained unmodified opinions on those financial statements. Our audit was conducted for the purpose of forming opinions on the financial statements that collectively comprise the State of Florida's basic financial statements.

The accompanying **SCHEDULE OF EXPENDITURES OF FEDERAL AWARDS** is presented for purposes of additional analysis as required by OMB Circular A-133 and is not a required part of the basic financial statements. Such information is the responsibility of management and was derived from and relates directly to the underlying accounting and other records used to prepare the basic financial statements. The information has been subjected to the auditing procedures applied in the audit of the financial statements and certain additional procedures, including comparing and reconciling such information directly to the underlying accounting and other records used to prepare the basic financial statements or to the basic financial statements themselves, and other additional procedures in accordance with auditing standards generally accepted in the United States of America. In our opinion, the **SCHEDULE OF EXPENDITURES OF FEDERAL AWARDS** is fairly stated in all material respects in relation to the basic financial statements as a whole.

Respectfully submitted,

David W. Martin, CPA February 27, 2015

THIS PAGE INTENTIONALLY LEFT BLANK.

SCHEDULE OF FINDINGS AND QUESTIONED COSTS

SUMMARY OF AUDITOR'S RESULTS

Financial Statements

Type of auditor's report issued:

Unmodified on all opinion units

Internal control over financial reporting:

Material weaknesses identified?

Significant deficiencies identified?

Noncompliance material to financial statements noted?

Federal Awards

Internal control over major Federal programs:

Material weaknesses identified?

Significant deficiencies identified?

Type of auditor's report issued on compliance for major Federal programs:

Unmodified for all major programs, except for the following programs for which the report was qualified:

Unemployment Insurance (17.225)

Federal Transit Cluster (20.500, 50.507, 20.525, and 20.526)

Career and Technical Education – Basic Grants to States (84.048)

Rehabilitation Services - Vocational Rehabilitation Grants to States (84.126)

Temporary Assistance for Needy Families (TANF) (93.558)

Homeland Security Grant Program (97.067)

Any audit findings disclosed that are required to be reported

in accordance with Section .510(a) of OMB Circular A-133?

Dollar threshold used to distinguish between

Type A and Type B programs: \$52,551,223

Auditee qualified as low-risk auditee?

LISTING OF MAJOR PROGRAMS FISCAL YEAR ENDED JUNE 30, 2014

Name of Federal Program or Cluster (1)	CFDA Number(s)	Total Expenditures
SNAP Cluster	10.551 & 10.561	\$ 5,694,715,740
Special Supplemental Nutrition Program for Women, Infants, and Children	10.557	363,534,885
CDBG - State-Administered CDBG Cluster	14.228 & 14.255	63,303,670
Employment Service Cluster	17.207, 17.801, & 17.804	55,592,012
Unemployment Insurance (2)	17.225 & 17.245	1,506,065,692
WIA Cluster	17.258, 17.259, & 17.278	163,609,336
Highway Planning and Construction Cluster (2)	20.205, 20.219, & 23.003	2,051,059,514
Federal Transit Cluster	20.500, 20.507, 20.525 & 20.526	52,292,641
Capitalization Grants for Clean Water State Revolving Funds	66.458	45,066,000
Capitalization Grants for Drinking Clean Water State Revolving Funds (2)	66.468	59,455,576
State Energy Program (2)	81.041	16,779,653
Title I Grants to Local Educational Agencies	84.010	729,168,238
Special Education Cluster	84.027 & 84.173	661,480,106
Federal Family Education Loans	84.032	146,653,803
Career and Technical Education - Basic Grants to States	84.048	57,582,655
Rehabilitation Services - Vocational Rehabilitation Grants to States	84.126	178,689,791
Twenty-First Century Community Learning Centers	84.287	51,795,723
English Language Acquisition State Grants	84.365	39,621,092
Improving Teacher Quality State Grants	84.367	103,875,481
School Improvement Grants Cluster (2)	84.377 & 84.388	42,344,407
State Fiscal Stabilization Fund (SFSF) - Race-to-the-Top Incentive Grants (2)	84.395	234,317,252
Temporary Assistance for Needy Families	93.558	390,487,400
Refugee and Entrant Assistance State Administered Programs	93.566	98,949,839
Low-Income Home Energy Assistance	93.568	84,359,391
CCDF Cluster	93.575 & 93.596	347,702,088
Foster Care Title IV-E	93.658	178,682,298
Adoption Assistance	93.659	99,183,039
Social Services Block Grant	93.667	150,359,706
Children's Health Insurance Program	93.767	384,992,705
Medicaid Cluster (2)	93.775, 93.777, & 93.778	13,131,106,114
Block Grants for Prevention and Treatment of Substance Abuse	93.959	104,533,980
Disaster Grants - Public Assistance (Presidentially Declared Disasters)	97.036	49,555,984
Hazard Mitigation Grant	97.039	55,983,513
Homeland Security Grant Program	97.067	59,270,956
Student Financial Assistance Cluster (2)	(1)	3,660,336,092
Research and Development Cluster (2)	(1)	739,117,867
Total		\$31,851,624,239

Notes: (1) The Schedule of Expenditures of Federal Awards identifies the programs included within the respective clusters.

⁽²⁾ These programs include ARRA funds expended during the 2013-14 fiscal year.

FINANCIAL STATEMENTS FINDINGS

Our audit of the State of Florida's basic financial statements for the fiscal year ended June 30, 2014, disclosed certain matters that we communicated in the INDEPENDENT AUDITOR'S REPORT ON INTERNAL CONTROL OVER FINANCIAL REPORTING AND ON COMPLIANCE AND OTHER MATTERS BASED ON AN AUDIT OF FINANCIAL STATEMENTS PERFORMED IN ACCORDANCE WITH GOVERNMENT AUDITING STANDARDS. These findings are categorized in accordance with auditing standards generally accepted in the United States of America and the standards applicable to financial audits contained in Government Auditing Standards issued by the Comptroller General of the United States. Those standards require that findings be categorized in a manner that discloses their significance. The categorizations established and defined by the standards are as follows:

- A deficiency in internal control exists when the design or operation of a control does not allow management or employees, in the normal course of performing their assigned functions, to prevent, or detect and correct, misstatements on a timely basis. A material weakness is a deficiency, or a combination of deficiencies, in internal control such that there is a reasonable possibility that a material misstatement of the financial statements will not be prevented, or detected and corrected on a timely basis.
- A significant deficiency is a deficiency, or a combination of deficiencies, in internal control that is less severe than a material weakness, yet important enough to merit attention by those charged with governance.

Our audit also disclosed *additional matters*, which are issues that, in the auditor's opinion, should be reported, but which do not clearly fit in the above-noted designations.

MATERIAL WEAKNESS

NET RECEIVABLES

Finding Number 2014-001

Opinion Unit Health and Family Services Fund

Financial Statements
Account Title(s)

Receivables, net; Unavailable Revenue; and Grants and Donations

SW Fund Number(s) 202400

State Agency Florida Agency for Health Care Administration (FAHCA)

OLO-GF-SF-FID 680000-20-2-474001; 680000-20-2-003001

GL Code(s) 164, 473, and 614

Adjustment Amounts \$683,081,251; \$617,314,843; and \$65,766,408

Finding During the FAHCA Bureau of Finance and Accounting (Bureau) supervisory

review, various errors, which had a direct and material effect on the calculated year-end receivable balance due from the Federal Government, were

inadvertently overlooked.

Criteria The State shares Medicaid costs with the Federal Government, based on the

Federal Medical Assistance Percentages (FMAP) published each year by the Secretary of the U.S. Department of Health and Human Services pursuant to Sections 1905(b) and 1101(a)(8)(B) of the Social Security Act. The State's Medicaid claims payments create a receivable from the Federal Government for

the Federal Government's share of the Medicaid costs.

Condition The Bureau utilized an internally prepared spreadsheet to determine the

year-end receivable amount due from the Federal Government. However, the spreadsheet for the 2013-14 fiscal year contained multiple errors, including formula errors and errors related to the FMAP, and supervisory review of the

spreadsheet did not detect the errors.

Cause The Bureau stated that the errors were inadvertently overlooked during the

supervisory review.

Effect The amounts recorded in Receivables, net (Due from the Federal Government)

were understated by \$683,081,251; Unavailable Revenue was understated by \$617,314,843; and revenues related to Grants and Donations were understated

by \$65,766,408.

Recommendation We recommend that the Bureau perform a more rigorous supervisory review of

fiscal year-end receivable balance calculations to ensure that all errors are

identified and appropriately corrected.

State Agency Response and Corrective Action Plan

The calculation for the receivable balance due from federal government is prepared manually using FLAIR data. To enhance reporting capabilities of the receivable, the Bureau of Financial Services (Bureau) is updating its OCA Matrix (data element table) which identifies the federal participation rate (FFP), where the state match is charged, and other critical data elements. The work on the OCA Matrix will aid in the accurate capture of financial information and analysis. The policy for titling OCAs is being changed to better distinguish between state and federal share; which will allow better use of the FLAIR reporting tools available. The new structure will be implemented by July 1, 2015. The Bureau will implement a quarterly review of the FLAIR data in September, December, March, and June, which will validate how we capture and identify state and federal share. The receivable balance due to the federal government will be prepared within the Grants Unit and the secondary review will be conducted by the Policy and Systems Unit Finance and Accounting Director.

In preparation for 2014-2015 year-end, the Bureau will begin the analysis of data quarterly as of March and June to alert staff of any abnormalities prior to the Bureau's year-end submission timeline.

Estimated Corrective Action Date

July 1, 2015

Agency Contact and Telephone Number

Anita B. Hicks (850) 412-3815

MATERIAL WEAKNESS

OTHER REVENUE

Finding Number 2014-002

Opinion Unit Health and Family Service Fund
Financial Statements Other Revenue; Expenditures, Current

SW Fund Number(s) 202400

Account Title(s)

State Agency Florida Agency for Health Care Administration (FAHCA)

OLO-GF-SF-FID 680000 20-2-339094

GL Code(s) 618 and 711 **Adjustment Amount** \$898,436,512

Finding The FAHCA Bureau of Finance and Accounting (Bureau) did not reclassify drug

rebates (refunds) from Other Revenue to a reduction of the corresponding

expenditure account.

Criteria The Statewide Financial Statements Guidance Manual, issued by the Florida

Department of Financial Services (FDFS), provides that when a refund is received in the same fiscal year as the original payment, a reduction of the corresponding expenditure is appropriate. Also, Federal regulations specify that Medicaid expenditures must be net of beneficiary cost-sharing obligations and

applicable credits, including drug rebates.

Condition In previous fiscal years, it has been the Bureau's practice to reclassify Other

Revenue related to refunds to the corresponding expenditure account. A similar

reclassification was not recorded for the current fiscal year.

Cause The Bureau did not follow the refunds guidance provided by the FDFS.

Effect Prior to audit adjustment, Other Revenue and Expenditures were overstated in

the Health and Family Service fund by \$898,436,512.

Recommendation We recommend that the Bureau follow the refunds guidance provided by the

FDFS to ensure that current year refunds are identified and appropriately

reclassified at fiscal year-end to reduce the applicable expenditures.

State Agency Response and Corrective Action Plan

The Agency sought guidance from FDFS regarding the reclassification of all refunds in General Ledger Code (GLC) 61800 for financial statements. Per our

conversation, we were advised that reclassifying was not a requirement but a

preference among agencies.

After further discussion with the Auditor General, it was determined that the portion of refunds from Drug Rebates which could be tied to current year

expenditures should have been reclassified for financial statements.

The agency will ensure that all future Drug Rebates received for current year

expenditures will be reclassified at fiscal year-end to reduce the applicable

expenditures.

Estimated Corrective

Action Date

February 11, 2015

Agency Contact and Anita B. Hicks
Telephone Number (850) 412-3815

14

SIGNIFICANT DEFICIENCY

NET RECEIVABLES

Finding Number 2014-003

Opinion Unit Reemployment Assistance Fund

Financial Statements Receivables, net; Benefit Payments; and Restricted for Reemployment

Account Title(s) Assistance SW Fund Number(s) 507501

State Agency Florida Department of Economic Opportunity (FDEO)

 OLO-GF-SF-FID
 400000 50-2-765002

 GL Code(s)
 159, 535, and 779

 Adjustment Amount
 \$111,428,896

Finding The FDEO was unable to obtain all relevant data needed to calculate the

allowance for uncollectibles account related to the overpayment of reemployment

assistance benefit payments.

Criteria For proprietary funds, generally accepted accounting principles require that

receivable balances be reported net of an allowance for uncollectibles account.

Condition The FDEO's fiscal year-end closing procedures for calculating the allowance for

uncollectibles account required FDEO personnel to consider all overpayment activity for the previous 3 years. Overpayment activity includes overpayment recoveries, expiration of receivable overpayments under the statute of limitations,

and cancellations.

The FDEO's fiscal year-end closing processes include calculating an amount collectible for the accounts receivable utilizing the past 3 year's overpayment activity. However, the FDEO was unable to obtain all the relevant overpayment data to perform this process. Therefore, the FDEO did not consider overpayment recoveries, expiration of receivable overpayments under the statute of limitations, and cancellations. As a result, the FDEO understated the allowance for

uncollectibles account by \$111,428,896.

Cause In response to our audit inquiry, FDEO management stated that the FDEO computer system used to process and maintain payment data. CONNECT could

computer system used to process and maintain payment data, CONNECT, could not provide accurate and complete overpayment data for consideration during

the performance of fiscal year-end closing procedures.

Effect Prior to the audit adjustment, the Receivable, net account was overstated by

\$111,428,896 and the Benefit Payments account was understated by \$111,428,896. Additionally, Restricted for Reemployment Assistance was

overstated by \$111,428,896.

Recommendation We recommend that the FDEO ensure that, during the performance of fiscal year-end closing procedures, all relevant data be obtained and considered in the

determination of receivable and allowance for uncollectibles amounts.

State Agency Response andThe FDEO concurs with the finding and the audit adjustment necessary to increase the allowance for uncollectible accounts by \$111,428,896.

Based upon the audit recommendation and discussions with Auditor General (AG) staff regarding the audit adjustment to be made, FDEO's Bureau of Financial Management (BFM) staff reviewed the related year-end procedure for calculating the allowance for uncollectible accounts related to overpayment of reemployment assistance benefit payments. BFM has made slight revisions to the methodology used in the year-end process to more appropriately determine the allowance for uncollectible accounts. FDEO will ensure that all relevant data

will be obtained and considered in the determination of receivable and allowance

for uncollectible amounts.

Estimated Corrective
Action Date

The revised methodology was reviewed with the FDEO BFM Chief and the Auditor on Friday, February 6, 2015, and will be effective for the current fiscal year-end closing process. BFM's sign-off on the audit adjustment prepared by AG staff was dated December 18, 2014.

Agency Contact and Telephone Number

Emily P. Burke, Chief, Bureau of Financial Management

(850) 245-7362

ADDITIONAL MATTER

LONG-TERM LIABILITIES

Finding Number

2014-004 **Opinion Unit**

Financial Statements Account Titles

Governmental Activities and Aggregate Remaining Fund Information Claims Payable; Long-Term Liabilities; and Expenditures, Current

SW Fund Numbers State Agency

209999 and 900000 Florida Department of Financial Services (FDFS)

OLO-GF-SF-FID

430000 20-2-798001 and 430000 90-9-400001

GL Codes 315, 498, and 711

Adjustment Amounts \$21,071,230, \$25,140,836, \$77,226,440, and \$102,367,276

Finding

The FDFS did not consider information in the June 30, 2014, Special Disability Trust Fund (Fund) Actuarial Report when recording adjusting entries to the Florida

Accounting Information Resource Subsystem (FLAIR).

Criteria

Generally accepted accounting principles require that long-term liabilities be separated into categories of amounts that are due in less than 1 year and those that are due in subsequent years. The Fund's actuarial report provides the information necessary to properly record the Fund's liabilities in FLAIR.

Condition

For the Fund's long- and short-term liabilities, the FDFS, Bureau of Financial Services, recorded amounts based on estimates provided by the FDFS, Bureau of Financial Accountability, rather than information included in the June 30, 2014, actuarial report received on November 1, 2014. Subsequent to our audit inquiry on November 17, 2014, the FDFS, Bureau of Financial Services, received the actuarial report from the FDFS, Bureau of Financial Accountability, and recorded adjustments to correct the liability account balances.

Cause

The FDFS, Bureau of Financial Accountability, had not established procedures to provide the actuarial report, when received, to the Bureau of Financial Services for use in preparing the required FLAIR entries. The FDFS, Bureau of Financial Accountability, subsequently established such procedures on December 18, 2014.

Effect

Prior to audit adjustment, the Nonmajor Governmental Fund's short-term liabilities (60 day estimate) and expenditures were understated by \$21,071,230, the Governmental Activities Long-Term Liabilities, short-term amounts (61 to 365 day estimate) were overstated by \$4,069,606; long-term amounts (greater than 365 day estimate) were overstated by \$77,226,440, and expenditures were overstated by \$81,296,046.

Recommendation

We recommend that the FDFS, Bureau of Financial Accountability, comply with its recently established procedures and provide the actuarial report, when received, to the FDFS, Bureau of Financial Services, for use when preparing and recording liability entries in FLAIR.

State Agency Response and Corrective Action Plan

We concur. While the final actuarial report was not provided to the Bureau of Financial Services, it was provided to the parties specified in Section 440.49, Florida Statutes, on September 18, 2014. The Bureau of Financial Accountability has established procedures to provide the final actuarial report to the Bureau of Financial Services in a timely manner to ensure that liabilities are properly reported for the Special Disability Trust Fund.

Estimated Corrective Action Date

Corrective action implemented as of December 31, 2014.

Agency Contact and Telephone Number

Greg Jenkins, Chief of Financial Accountability, Division of Workers' Compensation, (850) 413-1630

ADDITIONAL MATTERS

SCHEDULE OF EXPENDITURES OF FEDERAL AWARDS

Finding Number State Agency

2014-005

Florida Agency for Health Care Administration (FAHCA)

Finding

FAHCA procedures for preparing the Schedule of Expenditures of Federal Awards (SEFA) data form were not sufficient to ensure the accuracy of reported amounts. As a result, amounts reported on the State's SEFA were materially misstated before adjustment.

Criteria

OMB A-133 § .310(b), Schedule of Expenditures of Federal Awards

To reasonably ensure the accuracy and completeness of the State's SEFA, the Florida Department of Financial Services (FDFS) prepared SEFA Instructions that required State agencies to prepare a SEFA data form and certify its accuracy. Included were specific instructions for each column of the data form.

Condition

Our examination of the FAHCA's SEFA disclosed that expenditures were not always supported by accounting records and, subsequent to submitting the SEFA data form to the FDFS, the FAHCA made financial statement adjustments affecting Federal expenditures. Specifically, our audit tests disclosed that the FAHCA:

- Overstated total expenditures by \$2,189,946,484 for some Federal programs.
- Overstated amounts totaling \$83,782,906 that were subgranted to State entities and amounts totaling \$214,497,833 that were subgranted to non-State entities.

Cause

The FAHCA's SEFA reconciliation and supervisory review procedures failed to detect amounts reported in error. For example, expenditures were recorded twice and some accruals were omitted. In addition, the FAHCA's process for allocating, documenting, and recording payroll-related expenditures made it difficult to readily identify, for some programs, the Federal share of these expenditures. The FAHCA also did not timely make year-end adjusting entries.

Effect

Absent effective procedures for reviewing the data provided prior to submitting the data form to the FDFS, accurately identifying the Federal share of expenditures, and ensuring that year-end adjusting entries are timely made, inaccurate or incomplete information may be reported on the State's SEFA.

Recommendation

We recommend that the FAHCA enhance its procedures to ensure that amounts reported on the SEFA data form are complete and accurate and provided in accordance with FDFS instructions.

State Agency Response and Corrective Action Plan

The Schedule of Expenditures of Federal Awards (SEFA) is prepared manually using FLAIR data. The Bureau of Financial Services (Bureau) has consulted with other state agencies on their SEFA process. The Bureau plans to implement a similar process to the Florida Department of Health (FDOH). Updating its OCA Matrix (data element table), which identifies the federal participation rate (FFP); where the state match is charged; and other critical data elements will assist in the Bureau's reporting responsibilities. Changing the policy for titling OCAs will allow better use of the FLAIR reporting tools available. The new structure will be implemented by July 1, 2015. The SEFA will be prepared within the Grants Unit and the secondary review will be conducted by the Policy and Systems Unit.

Estimated Corrective Action Date

July 1, 2015

Agency Contact and Telephone Number

Anita B. Hicks (850) 412-3815

THIS PAGE INTENTIONALLY LEFT BLANK.

FEDERAL FINDINGS AND QUESTIONED COSTS

Our audit findings with regard to compliance and internal controls over compliance with the requirements of major Federal awards programs are disclosed on the following pages. Where applicable and determinable, we have disclosed actual questioned costs where known or likely questioned costs exceeded \$10,000. To identify the nature and significance of each finding, we have identified each finding with one or more of the following designations:

- > Opinion Qualification. A finding presenting a condition that affects the auditor's ability to give an unqualified opinion on compliance. This would include findings of (a) noncompliance with provisions of laws, regulations, contracts, or grants, the effects of which are material to the respective major Federal award program; or (b) inadequate records that resulted in restrictions being placed on the scope of the audit.
- ➤ *Material Noncompliance*. A finding presenting noncompliance with provisions of laws, regulations, contracts, or grants caused by error or fraud, the effects of which are material in relation to a major Federal program taken as a whole.
- ➤ **Noncompliance**. A finding presenting noncompliance with provisions of laws, regulations, contracts, or grants caused by error or fraud, the effects of which are material in relation to a type of compliance requirement or applicable audit objective identified in the OMB Circular A-133 Compliance Supplement.
- ➤ Material Weakness. A material weakness in internal control over compliance is a deficiency, or combination of deficiencies, in internal control over compliance, such that there is a reasonable possibility that material noncompliance with a type of compliance requirement of a Federal program will not be prevented, or detected and corrected, on a timely basis. A material weakness is considered in relation to a type of compliance requirement or applicable audit objective identified in the OMB Circular A-133 Compliance Supplement.
- Significant Deficiency. A significant deficiency in internal control over compliance is a deficiency, or combination of deficiencies, in internal control over compliance with a type of compliance requirement of a Federal program that is less severe than a material weakness in internal control over compliance, yet important enough to merit attention by those charged with governance. A deficiency in internal control over compliance exists when the design or operation of a control over compliance does not allow management or employees, in the normal course of performing their assigned functions, to prevent, or detect and correct, noncompliance with a type of compliance requirement of a Federal program on a timely basis. A significant deficiency is considered in relation to a type of compliance requirement or applicable audit objective identified in the OMB Circular A-133 Compliance Supplement.
- **Questioned Costs.** Costs that are questioned by the auditor because of an audit finding that reported: (a) a violation or possible violation of a provision of a law, regulation, contract, grant, cooperative agreement, or other agreement or document governing the use of Federal funds, including funds used to match Federal funds; (b) costs, at the time of the audit, which were not supported by adequate documentation; or, (c) costs incurred that appeared unreasonable and did not reflect the actions a prudent person would take in the circumstances.
- > Other. Matters that, in the auditor's opinion, should be reported but do not clearly fit in any of the above-noted designations.

As part of the audit process, our findings were provided to the applicable agencies for management's response. The responses were prepared by agency management and are included with the audit findings. The agency responses include the agency's corrective action plan, a point of contact responsible for ensuring appropriate corrective action, and an estimated corrective action date.

We have presented our findings, generally, by Federal grantor agency and in the order of the Catalog of Federal Domestic Assistance Number (CFDA No.) assigned to each applicable Federal award program. Findings that pertain to multiple programs are generally presented as the first findings within the Federal grantor agency section. In some instances, a finding may pertain to programs provided by more than one Federal grantor agency. In such instances,

the finding is presented within the section for the Federal grantor agency that provided the most funding for the applicable agency. Findings for the Student Financial Assistance Cluster and the Research and Development Cluster are presented within separately marked sections of the report. An **INDEX OF FEDERAL FINDINGS BY FEDERAL AGENCY AND COMPLIANCE REQUIREMENT** is included to assist Federal grantor agencies in identifying applicable findings.

U.S. DEPARTMENT OF HOUSING AND URBAN DEVELOPMENT

Finding Number CFDA Number

2014-006

Drogram Title

14.228 and 14.255

Program Title

Community Development Block Grants – State-Administered CDBG Cluster

(CDBG)
Reporting

Compliance Requirement

State Agency

Florida Department of Economic Opportunity (FDEO)

Federal Grant/Contract Number and Grant Year

B-12-DC-12-0001 2012

Finding Type

Noncompliance and Significant Deficiency

Finding

FDEO procedures were not sufficient to ensure that the Consolidated Annual Performance and Evaluation Report (CAPER) was properly completed. As a result, the FDEO submitted the 2012-13 fiscal year CAPER to the U.S. Department of Housing and Urban Development (USDHUD) with inaccurate information.

Criteria

24 CFR 91.520 *Performance Reports* – Each jurisdiction that has an approved consolidated plan shall annually review and report, in a form prescribed by the USDHUD, on the progress it has made in carrying out its strategic plan and its action plan.

Condition

The USDHUD requires states receiving certain Federal funds to prepare a consolidated plan that provides a framework for a process to identify housing, homeless, community, and economic development needs, and the resources for meeting those needs. The consolidated plan is designed to be a collaborative process whereby a state or local jurisdiction establishes a unified vision for community development actions. It offers state and local jurisdictions the opportunity to shape the various housing and community development programs into effective, coordinated community development strategies. The CAPER is submitted annually based on the State fiscal year and is prepared using the consolidated plan as guidance. The FDEO submitted the 2012-13 fiscal year CAPER during the 2013-14 fiscal year. For the 2012-13 fiscal year, the FDEO reported total CDBG Program expenditures of \$105,392,432. We reviewed the 2012-13 fiscal year CAPER and noted reported amounts that were not in agreement with supporting documentation. Specifically:

- The amount reported for Sidewalk Improvements was \$1,150,963.20, rather than \$33,525, or a 3,333.15 percent overstatement.
- ➤ The amount reported for Sewer Line Improvements was \$5,930,297, rather than \$3,540,983.03, or a 67.48 percent overstatement.
- The amount reported for Water Line Improvements was \$5,699,554, rather than \$3,204,155, or a 77.88 percent overstatement.
- The amount reported for Water Tank/Treatment/Wells was \$3,144,813.67, rather than \$3,650,702.83, or a 13.86 percent understatement.
- The amount reported for Commercial-Industrial Infrastructure was \$3,962,206.34, rather than \$5,808,990.86, or a 31.79 percent understatement.

Cause

The FDEO staff who completed the 2012-13 fiscal year CAPER did not properly extract and use the information from the e-CDBG, the FDEO system used for the administration of CDBG grants, to prepare the report. Additionally, the FDEO did not have written procedures for staff use when preparing the CAPER.

Effect

The FDEO submitted inaccurate and incomplete data to the USDHUD.

Recommendation

We recommend that the FDEO develop written procedures for the preparation of the CAPER to ensure that accurate and complete information is submitted to the USDHUD.

State Agency Response and Corrective Action Plan

The Operations Unit, within DEO's Bureau of Community Revitalization, prepares the CAPER. During the 2012-2013 Fiscal Year CAPER reporting cycle (July 1, 2012 - June 30, 2013), the Operations Unit sustained personnel changes in two key positions: the employee responsible for preparing the CAPER and the supervisor responsible for reviewing the CAPER prior to submittal. This change in staff contributed to the 2012-2013 Fiscal Year CAPER preparation errors.

The Operations Unit staff carefully examined the information prepared in the 2013-2014 Fiscal Year CAPER to ensure that all reported information was accurate and current.

The Operations Unit is currently updating its CAPER procedures to ensure that future information is accurately prepared and reviewed prior to final reporting. The updated procedures will be completed by June 1, 2015 and the applicable Operations Unit staff will be appropriately trained by June 30, 2015, when the procedures will be implemented to prepare the 2014-2015 Fiscal Year CAPER.

Estimated Corrective Action Date

June 30, 2015

Agency Contact and Telephone Number

Ryan Butler (850) 717-8518

U.S. DEPARTMENT OF LABOR

Finding Number 2014-007 **CFDA Number** 17.225

Program Title Activities Allowed or Unallowed and Allowable Costs/Cost Principles

Compliance Requirement State Agency

Federal Grant/Contract

Number and Grant Year

Finding Type

Unemployment Insurance (UI) Program

Florida Department of Economic Opportunity (FDEO)

Various

Significant Deficiency

Finding FDEO staff did not timely complete reconciliations of CONNECT, the system

used for processing all UI claims payment transactions, to the Florida Accounting

Information Resource Subsystem (FLAIR), the State's accounting system.

Criteria OMB Circular A-133, §__.300(b), Auditee responsibilities - The auditee shall

maintain internal control over Federal programs that provides reasonable assurance that the auditee is managing Federal awards in compliance with laws, regulations, and the provisions of contracts or grant agreements that could have

a material effect on each of its Federal programs.

Condition In October 2013 the FDEO transitioned from the Unemployment Compensation

Claims and Benefits Subsystem (UCCB) to CONNECT. CONNECT is a Web-based multi-purpose system that provides a portal for UI claimants to apply for weekly UI benefits, monitor their accounts, and communicate with FDEO staff. CONNECT also serves employers and third party administrators by providing a way to manage UI claims and appeals, update and monitor their UI accounts, and communicate with FDEO staff. The FDEO uses the Unemployment Compensation Trust Fund (UCTF) in FLAIR and CONNECT to account for all collections, including contributions, payments in lieu of contributions, and special assessments; and all payments, including regular benefits paid, Federal and State shares of extended benefits paid, and Federal temporary program benefits paid. During the 2013-14 fiscal year, the FDEO made UI Program claim

payments totaling \$1,346,434,653.84.

The FDEO has established written procedures requiring monthly reconciliations be performed to ensure amounts recorded in FLAIR are accurate and in agreement with supporting records. Our review of monthly reconciliations for the period October 2013 through June 2014 disclosed that the monthly CONNECT to

FLAIR reconciliations had not been completed for any of the 9 months.

Cause FDEO management indicated that they were unable to obtain the necessary

information from CONNECT to perform the monthly reconciliations. While they were unable to perform the monthly reconciliations, FDEO management also indicated that daily reconciliations had been performed. However, the

performance of the daily reconciliations was not documented.

Effect Absent timely reconciliations of information in CONNECT to FLAIR, the FDEO

has limited assurance that all UI Program transactions have been accurately

recorded in FLAIR.

Recommendation To better ensure that all UI Program transactions have been accurately recorded

> in FLAIR, the FDEO should continue efforts to obtain the necessary data to perform monthly reconciliations. In addition, we recommended that

documentation be retained to demonstrate the conduct of all reconciliations.

In the absence of monthly report availability from CONNECT, DEO has State Agency Response and **Corrective Action Plan** converted to daily reconciliation to ensure that all UI Program transactions have

been accurately recorded in FLAIR.

Estimated Corrective Action Date

Documentation of the daily reconciliation has been maintained since February 2014 and will continue to be maintained as recommended.

Agency Contact and Telephone Number

Emily P. Burke, Bureau of Financial Management

(850) 245-7362

U.S. DEPARTMENT OF LABOR

Finding Number 2014-008 CFDA Number 17.225

Program Title Unemployment Insurance (UI) Program

Compliance Requirement Activities Allowed or Unallowed, Allowable Costs/Cost Principles, Eligibility,

Reporting, and Special Tests and Provisions – UI Benefit Payments, EUC Benefit

Payments, and UC Program Integrity – Overpayments

Florida Department of Economic Opportunity (FDEO)

State Agency
Federal Grant/Contract
Number and Grant Year
Finding Type

Various

Significant Deficiency

Finding

CONNECT is a Web-based multi-purpose system that provides a portal for UI claimants to apply for weekly UI benefits, monitor their accounts, and communicate with FDEO staff. CONNECT also serves employers and third party administrators by providing a way to manage UI claims and appeals, update and monitor their UI accounts, and communicate with FDEO staff.

In our information technology operational audit report No. 2015-107, dated February 2015, we disclosed significant deficiencies related to CONNECT. Specifically, in finding Nos. 5, 8, and 9, we described edits that were inadequate to prevent duplicate claims and ineffective input controls, including manual overrides, related to claimant identify verification authentication. In finding No. 14, we disclosed significant deficiencies related to the lack of functioning reports and interfaces used to collect overpayment information. Additionally, in finding Nos. 24 through 27, we disclosed significant security control deficiencies related to access control procedures and access privileges. Details of the findings and recommendations, as well as FDEO management's response are included in report No. 2015-107.

U.S. DEPARTMENT OF LABOR

Finding Number 2014-009 CFDA Number 17.225

Program Title Unemployment Insurance (UI) Program

Compliance Requirement Reporting

State Agency Florida Department of Economic Opportunity (FDEO)

Federal Grant/Contract Number and Grant Year •

Finding Type

Opinion Qualification, Material Noncompliance, and Material Weakness

Finding

The FDEO computer system used to process and maintain UI Program data, CONNECT, did not provide accurate and complete UI claims payment data, including overpayment data, such that all Federal reports could be accurately completed and timely submitted.

Criteria

UI Reports Handbook No. 401, *ETA 2112 UI Financial Transaction Summary* – ETA 2112 is a monthly summary of transactions in a state unemployment fund which consists of the Clearing Account, Unemployment Trust Fund (UTF) Account, and Benefit Payment Account. A properly completed ETA 2112 will accurately show the net result of all transactions in the three accounts comprising the state unemployment fund as they appear in each state's records.

UI Reports Handbook No. 401, *ETA 227 Overpayment Detection and Recovery Activities* - The ETA 227 report is due quarterly on the first day of the second month after the quarter of reference. All applicable data on the ETA 227 report should be traceable to the data regarding overpayments and recoveries in the State's financial accounting system.

On October 15, 2013, FDEO transitioned the processing of all UI claims payment transactions to a new system, CONNECT. At that time, all data processed, including historical data, was converted to CONNECT and the prior system was no longer used for processing. CONNECT is a Web-based multi-purpose system that provides a portal for UI claimants to apply for weekly UI benefits, monitor their accounts, and communicate with FDEO staff. CONNECT also serves employers and third party administrators by providing a way to manage UI claims and appeals, update and monitor their UI accounts, and communicate with FDEO staff. CONNECT is also designed to be used by FDEO staff to obtain financial reporting data.

During the 2013-14 fiscal year, the FDEO reported expenditures totaling \$1,489,961,047. Our review of the required UI Program financial reports for the 2013-14 fiscal year disclosed, as discussed below, that some required reports were not completed and others were not always accurate when submitted.

ETA 227

The quarterly ETA 227 report provides information on overpayments of intrastate and interstate claims under the regular State UI program, and under Federal UI Programs including the Unemployment Compensation for Federal Employees (UCFE) and Unemployment Compensation for Ex-Service members (UCX) programs. FDEO accomplishments related to benefit payment control are shown in the ETA 227 report. The Employment and Training Administration (ETA) and the FDEO use this information to monitor the integrity of the benefit payment processes in CONNECT.

For the 2013-14 fiscal year, the FDEO did not complete or submit ETA 227 reports for the quarters ended December 31, 2013, March 31, 2014, or June 30, 2014.

Condition

ETA 2112

The ETA 2112 is a monthly summary of transactions in the state unemployment fund, which consists of the Clearing Account, Unemployment Trust Fund (UTF), and the Benefit Payment Account. In addition, the ETA 2112 reflects specific areas where adjustments are indicated to determine the adequacy of resources available for regular unemployment benefit payments.

For ETA 2112 reporting purposes, the FDEO prepares monthly reports of preliminary estimates of the reimbursable employer disbursements. The amounts for the first 2 months of each quarter are obtained from FDEO records and the amount for the last month of the quarter is obtained from the Florida Department of Revenue (FDOR). The FDOR was to receive Quarterly Benefit Charge Files from the FDEO generated from CONNECT to calculate the amount for the last month of the quarter based on actual employer billings. However, CONNECT was unable to provide the preliminary reports of estimated amounts for employer reimbursable disbursements until January 2014, and was also unable to provide Quarterly Benefit Charge files to the FDOR until May 2014. As a result, the FDEO was unable to accurately report the reimbursable employer disbursements activity for the months of October 2013 through June 2014 on the ETA 2112. Specifically:

- Amounts reported as UC (Unemployment Compensation) Benefit Debit and EFT (Electronic Funds Transfer) payment amounts, for the months of October and November 2013 totaling approximately \$84,523 and \$22,113, respectively, were reported as the incorrect benefit type.
- For March 2014, the Regular UC Claims were reported as \$55,970, or \$500,000 less than the actual claims amount. Subsequent to our audit inquiry, FDEO staff corrected this error.
- Refund, fraud, and overpayment deposit amounts related to Extended UC benefits for October 2013, totaling \$11,513.19, were reported as Regular UC benefits, resulting in an understatement for Extended UC and an overstatement for Regular UC.
- ➤ Refund, fraud, and overpayment deposits received through credit card repayments totaling \$892,337.47, were omitted for ETA 2112 reporting purposes for the 6 months of October 2013 through February 2014, and May 2014.
- Refund, fraud, and overpayment deposits related to Treasury Offset Program amounts totaling \$1,448,369.12, were omitted from reported amounts for the months of May and June 2014. Additionally, due to CONNECT's inability to provide a summary breakdown of payment amounts by benefit type, the FDEO reported all amounts under the Regular UC grant. As a result, benefit totals for claim types other than Regular UC were potentially overstated or understated by the applicable amount for each benefit type. However, FDEO records did not clearly demonstrate the exact amounts applicable to each benefit type.
- The FDEO did not report the warrant, EFT, and debit cancellation activity for the months of October 2013 through April 2014, until May 2014. Therefore, the net benefits amounts reported on the ETA 2112 reports for the months of October 2013 through May 2014 were incorrect. Additionally, the amounts for warrant, EFT, and debit cancellation activity for the months of October 2013 through June 2014, were all reported under the Regular UC benefit type as CONNECT was unable to provide a summary breakdown of amounts by benefit type. FDEO records did not clearly demonstrate the exact amounts applicable to each benefit type and, therefore, any potential overstatement and understatement amounts could not be determined.

➤ Rebate amounts totaling \$2,701 for the months of March and May 2014 were reported under Regular UC, resulting in Extended UC being understated and Regular UC being overstated. Additionally, Regular UC totaling \$6,156.45, was not included in the rebate totals for the months of April and May 2014, resulting in an overstatement.

Cause

CONNECT, since its inception on October 15, 2013, has not had the functionality necessary to provide FDEO staff with accurate and complete data for Federal reporting purposes.

Effect

Absent accurate information, the U.S. Department of Labor and the FDEO may be unable to determine the adequacy of resources available for payment of unemployment benefits. In addition, the USDOL and the FDEO are not able to effectively monitor the integrity of the UI Program benefit payment processes.

Recommendation

We recommend that the FDEO take action to ensure CONNECT is updated, as appropriate, to provide the functionality necessary to provide FDEO staff with accurate and complete data for Federal reporting purposes.

State Agency Response and Corrective Action Plan

ETA 227 (RA)

DEO has worked closely with USDOL regarding UI required reports since October 15, 2013. DEO and USDOL technical teams worked together to ensure that all interfaces, files, and submitted data were accurate. Through this collaborative effort, DEO and USDOL have successfully resolved issues regarding report compliance.

As part of this effort, DEO worked with USDOL on the ETA 227 report, which is required quarterly. DEO created a plan of action to work on designated reports within timelines from USDOL. The ETA 227 reports were successfully completed for the fourth quarter of 2013 on October 20, 2014, for the first quarter of 2014 on November 24, 2014, and for the second and third quarters of 2014 on November 25, 2014. DEO is currently compliant with USDOL requirements regarding the ETA 227 report.

ETA 2112 (BFM)

Financial Management continues to support RA and IT in their efforts regarding the update of CONNECT to ensure the functionality necessary to provide FDEO staff with accurate and complete data to complete the ETA 2112.

Estimated Corrective Action Date

DEO continues to timely submit the ETA 2112 to USDOL. DEO expects full functionality by September 1, 2015. Corrective action dates regarding the ETA 227 are explained above.

Agency Contact and Telephone Number Altemese Smith, RA (ETA 227)

(850) 599-0304

Emily P. Burke, Bureau of Financial Management (ETA 2112)

(850) 245-7362

U.S. DEPARTMENT OF LABOR

Finding Number CFDA Number Program Title **2014-010** 17.225

Compliance Requirement

Unemployment Insurance (UI) Program

Special Tests and Provisions - Unemployment Compensation Program Integrity -

State Agency

Overpayments
Florida Department of Economic Opportunity (FDEO)

Federal Grant/Contract
Number and Grant Year

Various

Finding Type

Opinion Qualification, Material Noncompliance, and Material Weakness

Finding

The FDEO could not provide complete records to demonstrate that benefit overpayments were properly identified and handled.

Criteria

Section 2103 of Public Law No. 112-96 - States are required to recover overpayments through an offset against Unemployment Compensation (UC) payments. Further, states must enter into two agreements prior to commencing the recoveries: the Cross Program Offset Agreement, which allows states to offset State UI payments from Federal UI payments and the Interstate Reciprocal Overpayment Recovery Agreement, which allows states to recover overpayments from benefits being administered by another state.

Social Security Act, Section 453A - Provides that the State shall furnish information regarding newly hired employees to the National Directory of New Hires maintained by the U.S. Department of Health and Human Services (USDHHS).

FDEO Benefit Payment Control Manual, Chapter VII – Requires that the FDEO perform a cross-match of the National Directory of New Hires database against the CONNECT database of UI claimants to determine if individuals reported as new hires have UI claims. The Manual also provides that the Benefit Payment Control Unit will utilize the services of a collection Agency to assist with recovery of overpayments.

Condition

In October 2013, the FDEO transitioned from the Unemployment Compensation Claims and Benefits Subsystem (UCCB) to CONNECT. CONNECT is a Web-based multi-purpose system that provides a portal for UI claimants to apply for weekly UI benefits, monitor their accounts, and communicate with FDEO staff. CONNECT also serves employers and third party administrators by providing a way to manage UI claims and appeals, update and monitor their UI accounts, and communicate with FDEO staff.

During the 2013-14 fiscal year, the FDEO made UC benefit payments totaling approximately \$1.35 billion. In response to our request for a listing of overpayments established during the 2013-14 fiscal year, the FDEO provided a list of 52,618 established overpayments totaling \$43,178,964. However, CONNECT did not provide the capability for verifying the accuracy and completeness of the overpayments list provided. For example, using the *Overpayments Established for the Month* function within CONNECT, we generated a report of overpayments for the period October 2013 through June 2014 that showed 292,765 established overpayments totaling \$117,295,506.

Additionally, we noted deficiencies in FDEO overpayment recovery documentation and procedures. Specifically:

- The FDEO was unable to provide a valid report showing detailed overpayment activity.
- The FDEO did not perform a cross-match of the National Directory of New Hires database against the CONNECT database of UI claimants to

determine if individuals reported as new hires had UI claims during the period October 15, 2013, through June 30, 2014.

- ➤ The FDEO was unable to submit collection agency files (referrals of overpayments to be collected) during the period October 15, 2013, through June 30, 2014, because CONNECT did not have the functionality necessary to generate the collection agency files.
- The U.S. Department of the Treasury maintains the Treasury Offset Program (TOP), by which payments from the Federal Government are offset to collect delinquent UI debts. The FDEO did not certify to TOP the amount of any outstanding overpayments from the October 2013 transition to CONNECT, until April 15, 2014, due to issues with the validity of CONNECT data.

The FDEO management indicated that the issues noted regarding the identification and handling of overpayments were primarily due to known CONNECT functionality deficiencies.

Absent controls to accurately identify and offset overpayments, unemployment benefits may continue to be paid in error. Additionally, without proper controls, FDEO management has limited assurance that employers were relieved of charges when overpayments were caused by untimely or inaccurate responses, all debts that resulted from an overpayment of the individual's UC benefits were offset against future payments, and that all required efforts to recover overpayments due to the State were made.

We recommend that the FDEO make appropriate modifications to CONNECT to ensure that benefit overpayments are properly identified and that required collection efforts are made.

As it was in Legacy, a request for information could have been submitted to the IT department to obtain the information regarding overpayments established. CONNECT did have the functionality to provide several different reports regarding overpayments, and although some had known issues, there were reports that could have been used to provide the information requested. The Monthly Overpayment by Examiner report gives a breakdown by staff on overpayments created based on an issue. Also, DEO IT would have been able to retrieve data specific to the Auditor's request from the system.

DEO worked closely with collection agencies prior to and after the CONNECT system went live on October 15, 2013. During collaborative meetings, the designs for the interface files were created and reviewed based on Legacy data and the collection agencies' needs. Upon CONNECT "Go Live," issues associated with the interface were identified. These issues will be addressed by June 30, 2015.

The Florida Department of Revenue (DOR) is responsible for the content of the State Directory of New Hires and the reporting of all Florida new hires and wages to the U.S. Department of Health and Human Services (USDHHS). This reporting process has not been interrupted from DOR to USDHHS. DEO continued to receive Florida New Hire files from DOR weekly to identify any claim where a return to work was reported within the State of Florida. From October 15, 2013, DEO has been able to successfully send an outbound file request to USDHHS with an indicator to remove any reported Florida wages. Upon receipt of the inbound file from USDHHS, the system encountered issues. However, since September 2, 2014, the National New Hire inbound file is working as designed. The Benefit Payment Control New Hire Unit is now working on current files.

DEO certified the first Treasury Offset Program (TOP) debt of approximately \$57 million in January 2013. Up until October 9, 2013, DEO continued to run the daily update files and received weekly offset files from the U.S. Department of the Treasury. Between October 15, 2013, and February 14, 2014, the TOP

Cause

Effect

Recommendation

State Agency Response and Corrective Action Plan

interface was deactivated due to technical defects within the CONNECT interfaces. The TOP interface was reactivated on February 14, 2014. The first update file was sent on February 18, 2014, and a second pre-certification for debt was completed the same month. On April 15, 2014, DEO certified to the Treasury 20,186 claimants for a total of \$33,016,205.06. Since the inception of DEO's participation in TOP, DEO has recovered \$26,262,916.34, thus leaving approximately \$67,552,380 certified debt to TOP.

Estimated Corrective Action Date

Automated processes for referrals to the collection agencies will be complete by June 30, 2015.

Agency Contact and Telephone Number

Altemese Smith (850) 599-0301

Auditor's Remarks

FDEO management's response indicates that a request for information could have been submitted to the IT department and that, although some reports had known issues, CONNECT did have the functionality to provide several different reports regarding overpayments that could have been used to provide the information requested. However, the point of our finding is, during the course of our audit field work, we made requests to the responsible FDEO management and the requested detailed overpayment information was not provided.

U.S. DEPARTMENT OF LABOR

Finding Number 2014-011 **CFDA Number** 17.225

Program Title Unemployment Insurance (UI) Program

Compliance Requirement Special Tests and Provisions – UI Benefit Payments

Florida Department of Economic Opportunity (FDEO) **State Agency**

Federal Grant/Contract Various

Number and Grant Year

Finding Type Opinion Qualification, Material Noncompliance, and Material Weakness

Finding The FDEO did not follow the established benefit accuracy measurement (BAM)

case investigation procedures and methodology necessary to meet Federal BAM program testing requirements.

20 CFR Part 602.21(b) and (c) require that each State select representative samples for Quality Control study of at least a minimum size to ensure statistical In addition, each State shall complete prompt and in-depth case investigations to determine the degree of accuracy and timeliness in the administration of the State UI law and Federal programs with respect to benefit determinations, benefit payments, and revenue collections. 20 CFR Part 601.21(e), states that each State shall make and maintain records pertaining to the QC program, and make all such records available in a timely manner for inspection, examination, and audit.

During the 2013-14 fiscal year, the FDEO made UI Program claim payments totaling \$1,346,434,653.84. The Unemployment Insurance (UI) Benefit Accuracy Measurement (BAM) program (formerly Quality Control [QC]) provides the basis for assessing the accuracy of UI payments. It is also a diagnostic tool for use by Federal and FDEO staff to identify errors (e.g., monetary redeterminations, reported wages, and overpayments) and their causes and to correct and track solutions to these problems.

Benefit determinations are to be drawn and examined intensively to determine whether they were properly administered to claimants and whether these claimants were paid the proper amounts, or appropriately denied. The minimum weekly and quarterly samples, based on current annual sample allocations are:

Sample	Annual Allocation	Normal Weekly	Minimum Weekly	Normal Quarterly	Minimum Quarterly
Paid Claims	480	9	6	120	108
Denials	450*	3	2	37-38	32

^{*150} cases each of monetary, separation, and nonseparation denials are selected each year for a total of 450 Denied Case Accuracy (DCA) cases.

Based on the errors identified and information gathered, states will be able to develop plans and implement corrective actions to ensure accurate administration of State law, rules, and procedures.

Each State is required to develop written procedures to guide the operation of the BAM program. The procedures must cover all investigative and administrative functions of the BAM unit. The procedures should be adapted to the particular circumstances of the state, but must adhere to the guidelines contained in the U.S. Department of Labor Employment and Training (ET) Handbook so as to provide for the proper administration of the BAM program. Our test of FDEO actions related to the BAM program disclosed that the FDEO did not follow established BAM case investigation procedures necessary to meet the Federal BAM requirements as follows:

Criteria

Condition

State BAM samples are to be randomly selected from the populations of UI, UCFE, and UCX payments and determinations denying eligibility issued by the State each week. The BAM unit records the number of UI weeks and dollars that were paid in the population from which the sample was selected and the number of denied claims for Denied Claims Accuracy (DCA) so that the sample data can be weighted to make inferences concerning the population. During the 2013-14 fiscal year, the BAM unit selected and tested weekly samples from payments and denied claims just for the period July 1, 2013, through October 15, 2013. FDEO management indicated that subsequent to October 15, 2013, the BAM unit was unable to obtain a statistically valid sample of paid or denied claims for testing.

- ➤ The FDEO did not meet Federal completion requirements for case investigations. During the 2013-14 fiscal year, FDEO records showed that only 129 of the required 480 paid claims case investigations (27 percent) were completed. In addition, only 203 of the required 450 denied claims case investigations (45 percent) were completed.
- ➤ FDEO procedures state that BAM unit case documentation is to be kept within CONNECT, the system used for processing all UI claims payment transactions, and no longer manually maintained. However, our review of 25 BAM case files disclosed that 4 case claims (16 percent) were not available for our review in CONNECT.
- Each case file must contain, at a minimum, a copy of all agency documents from the claimant's original claim file in addition to any documents utilized during the BAM investigation. These documents may include, but are not limited to, documentation of the Federal National Directory of New Hires (NDNH) cross match, the Unemployment Compensation (UC) cross match, claimant wage transcripts, claimant claims history, and the summary of investigation. In 3 of 13 applicable instances (23 percent), paid claim case files did not contain the NDNH cross match information as required by the ET Handbook. In 2 of 21 applicable instances (9.5 percent), BAM case files were missing the summary of investigation, claimant wage transcripts, and claims history documentation required by FDEO procedures.
- ➤ Information in the BAM case files was not always accurately recorded. In 1 of 21 applicable instances (4.8 percent) supporting documentation contained in the case file did not match the name and social security number of the sampled claimant.

FDEO management indicated that, subsequent to October 15, 2013, the BAM unit was unable to obtain a valid sample of paid or denied claims for testing from CONNECT. In addition, FDEO management stated that CONNECT did not have the functionality necessary to generate data from the NDNH for a cross match or the capability to archive data at the time denied case files were submitted to be uploaded into CONNECT. Furthermore, FDEO management indicated that missing or incorrect BAM case file documentation was due to the case investigator's oversight.

Absent the ability to select a statistically valid sample for testing, comply with Federal case completion requirements, and maintain appropriate documentation in BAM case files, FDEO management has diminished assurance that UI payments and determinations are accurate.

We recommend that the FDEO enhance CONNECT functionality to ensure the required BAM program testing can be performed.

Since October 15, 2013, DEO experienced issues within the system that prevented the production of the valid BAM sample. Collaborative efforts began between DEO and USDOL in regards to the BAM sample necessary to complete

Cause

Effect

Recommendation

State Agency Response and Corrective Action Plan

timely reviews. DEO and contracted developers have taken a proactive approach with respect to the BAM program so as to meet federal standards and to ensure the process will be in compliance with USDOL guidelines.

It has been determined that incomplete information was provided during the audit. The following provides the complete information: During the 2013-14 fiscal year, BAM completed 138 of the required 480 paid claims case investigations, and 211 of the required 450 denied claims case investigations. As of February 2015, per USDOL, the BAM process has met ET 395 Handbook sampling requirements.

Estimated Corrective Action Date

Functionality for the NDNH cross match for BAM will be completed by June 30, 2015.

Agency Contact and Telephone Number

Altemese Smith (850) 599-0301

U.S. DEPARTMENT OF TRANSPORTATION

Finding Number 2014-012

CFDA Number 20.205, 20.219, and 23.003 (Includes Recovery Act Funding)

20.500, 20.507, 20.525, and 20.526

Program Title Highway Planning and Construction Cluster

Federal Transit Cluster

Compliance Requirement Activities Allowed or Unallowed, Allowable Costs/Cost Principles, and Special

Florida Department of Transportation (FDOT)

Tests and Provisions

State Agency Federal Grant/Contract

Federal Grant/Contract
Number and Grant Year

Various

Finding Type

Significant Deficiency

Finding The FDOT did not always maintain documentation to ensure that access to the

Consultant Invoice Transmittal System (CITS) and the Laboratory Information Management System (LIMS) was accessible only to authorized users for

authorized uses.

Criteria Information Technology (IT) Best Practices

Access Controls: Management should implement and document procedures that provide access control based on an individual's demonstrated need to view, add, modify, or delete data. The risk of inappropriate or unnecessary access to information can be reduced through the use of security controls to ensure that systems are accessible only to authorized users and for authorized uses. Effective access authorization practices include, among other things, the use of access authorization forms to document the user access privileges that

management has authorized.

ConditionThe FDOT utilized the CITS and LIMS to track payments to vendors and to ensure that materials used in projects were laboratory tested. CITS was

developed to reduce the dependence on manually processed paper documents and allows for the electronic generation and submittal of invoices by consultants over the Internet. CITS generated 26,740 invoices totaling \$880,454,753 during the 2013-14 fiscal year. LIMS is a data management program used to report sampling, testing, and business decisions related to the FDOT's quality

assurance program. During the 2013-14 fiscal year, 488,633 tests were logged

into LIMS.

The FDOT used the Automated Access Request Form System (AARFS) to document access authorization to its various systems. Access requests and approval were recorded and maintained within the AARFS. We reviewed access documentation for two external and eight internal CITS users and six external and four internal LIMS users and noted that access authorization forms were not

available for five of the internal CITS users and one of the internal LIMS users. FDOT staff indicated that documentation may not have been maintained for

Absent appropriate access authorization documentation for all CITS and LIMS users, the FDOT cannot demonstrate that access was appropriately limited to

users whose access was approved prior to the implementation of the AARFS.

authorized users for authorized uses.

Recommendation We recommend that the FDOT adhere to established access authorization

procedures and maintain access authorization documentation for all authorized

CITS and LIMS users.

\ecommendation

Cause

Effect

37

State Agency Response and Corrective Action Plan

FDOT concurs. The Department shall implement the following corrective action plan to resolve the identified deficiencies and improve the overall security of the access controls for the stated systems. By June 15th, 2015, the Office of Information Systems shall work with the appropriate application owners to recertify that users with access to the documented systems, CITS and LIMS still require access privileges and that all users with access to CITS and LIMS have documented access authorization approvals in the Automated Access Request Form System (AARF).

Estimated Corrective Action Date

06/15/2015

Agency Contact and Telephone Number

Tom McCullion, Chief Information Officer

(850) 414-4772

U.S. DEPARTMENT OF TRANSPORTATION

Finding Number
CFDA Number

20.205, 20.219, and 23.003 (Includes Recovery Act Funding)

Program Title

Highway Planning and Construction Cluster

Compliance Requirement State Agency

Subrecipient Monitoring

Federal Grant/Contract

Florida Department of Transportation (FDOT)

Federal Grant/Contract
Number and Grant Year

Various

2014-013

Finding Type

Noncompliance

Finding

FDOT staff did not timely review subrecipient audit reports to determine whether management decisions and corrective actions were required.

Criteria

OMB Circular A-133, §___.400(d), Pass-through entity responsibilities – Pass-through entities are responsible for ensuring that subrecipients expending \$500,000 or more in Federal awards during the subrecipient's fiscal year have met the OMB Circular A-133 audit requirements.

Condition

The FDOT expended approximately \$150 million in Program funding to 195 subrecipients during the 2012-13 fiscal year. The FDOT had established procedures for obtaining OMB Circular A-133 audits from subrecipients that expended \$500,000 or more in Federal funding and for requiring staff to timely review the audit reports received. FDOT staff also maintained a database of subrecipient single audit information. Our examination of the information maintained for the 2011-12 subrecipient fiscal year related to 17 subrecipients disclosed that FDOT staff did not timely review 4 of the subrecipient audit reports received as of December 31, 2013. The number of days between the receipt of the 4 audit reports and the date of FDOT review ranged from 14 to 62 days.

Cause

FDOT staff indicated that the review process was decentralized resulting in

delays.

Effect

Absent the timely review of all required subrecipient audit reports, FDOT management lacked assurance that the subrecipients complied with laws, regulations, and provisions of contracts and grant agreements and could not demonstrate that any management decisions were timely issued to promote prompt corrective actions.

Recommendation

We recommend that the FDOT ensure that, upon receipt, subrecipient audit reports are timely reviewed and any related management decisions are timely issued.

State Agency Response and Corrective Action Plan

FDOT concurs. The Department centralized the single audit compliance process in January 2014 and the district program managers (FDOT Staff) are no longer responsible for reviewing sub recipient single audit reporting packages. Single audit compliance is now the responsibility of one Single Audit Specialist. We also developed a new system (SARA) to document our single audit compliance and it includes a parameter that tracks the due date for the 6-month review. This new process and system will ensure that audit reports are reviewed timely and any management decisions are issued within the required time frame.

Estimated Corrective Action Date

Corrected.

Agency Contact and Telephone Number

Lisa Wilkerson, Statewide Grants Coordinator (850) 414-4391

U.S. DEPARTMENT OF TRANSPORTATION

Finding Number CFDA Number Program Title

20.500, 20.507, 20.525, and 20.526

Program Title
Compliance Requirement

Federal Transit Cluster

State Agency

Reporting

2014-014

Federal Grant/Contract Number and Grant Year Florida Department of Transportation (FDOT)

Finding Type

FL-03-0323-03 2012

Opinion Qualification, Material Noncompliance, and Material Weakness

Finding

FDOT procedures were not sufficient to ensure that the Federal Financial

Reports (FFRs) were properly completed. As a result, the FDOT submitted FFRs during the 2013-14 fiscal year that may have included inaccurate information.

Criteria

The Federal Transit Administration (FTA) requires recipients to quarterly report Federal cash receipts and disbursements, Federal expenditures and unobligated balances, and recipient share (matching and cost sharing by the State and local governments).

Condition

Our review of the cumulative amounts reported on the September 30, 2013, quarterly report disclosed differences between FDOT records and the amounts reported, as shown in the table below.

Line Item	Amount Per Report	Amount Per FDOT Records	Difference	Percent Difference
Line F – Federal Share of Expenditures	\$138,276,899.00	\$143,342,051.11	\$ (5,065,152.11)	3.66%
Line G – Recipient Share of Expenditures	182,809,107.63	218,662,792.09	(35,853,684.46)	19.61%
Line H – Total Expenditures	321,086,006.63	362,004,843.20	(40,918,836.57)	12.74%
Line I – Federal Share of Unliquidated Obligations	12,682,201.00	0.00	12,682,201.00	100.00%
Line J – Recipient Share of Unliquidated Obligations	48,934,790.00	0.00	48,934,790.00	100.00%
Line K – Total Unliquidated Obligations	61,616,991.00	0.00	61,616,991.00	100.00%
Line L – Total Federal Share	150,959,100.00	143,342,051.11	7,617,048.89	5.05%
Line M – Unobligated Balance of Federal Funds	0.00	7,617,048.89	(7,617,048.89)	100.00%

In addition, we reviewed the amount reported on Lines F and G for two subsequent quarterly reports and noted differences between FDOT records and the amounts reported, as show in the table below.

Line Item	Amount Per Report	Amount Per FDOT Records	Difference	Percent Difference
Line F – Federal Share of Expenditures				
December 31,2013	\$150,959,100.00	\$167,787,890.13	\$(16,828,790.13)	11.15%
March 31, 2014	155.851.362.00	176,844,371.00	(20,993,009.00)	13.47%
Line G - Recipient Share of Expenditures				
December 31,2013	182,809,107.63	238,755,363.79	(55,946,526.16)	30.60%
March 31, 2014	182,809,107.63	258,914,171.54	(76,105,063.91)	41.63%

Cause

The FDOT did not have adequate written procedures related to the accurate completion of the FFRs. Additionally, a sufficient independent review of the reports prior to submission may have detected the differences; however, the FDOT did not document such review or approval.

Effect

The FDOT may have submitted inaccurate data to the FTA.

Recommendation

We recommend that the FDOT enhance written procedures to ensure the amounts reported on the quarterly FFRs are accurate.

State Agency Response and Corrective Action Plan

FDOT concurs. The new process was implemented with the FFR submitted for the 1st quarter of FFY 2015. The revised FFR reporting process is provided for

reference.

Estimated Corrective Action Date

Corrected.

Agency Contact and Telephone Number

Ed Coven, State Transit Manager

(850) 414-4522

THIS PAGE INTENTIONALLY LEFT BLANK.

U.S. DEPARTMENT OF EDUCATION

Finding Number CFDA Number

84.027 and 84.173

2014-015

Program Title Compliance Requirement

Special Education Cluster (IDEA)Matching, Level of Effort, Earmarking

State Agency

Florida Department of Education (FDOE)

Federal Grant/Contract Number and Grant Year

H027A130129-13A 2013 and H173A130027 2013

Finding Type

Noncompliance

Prior Year Finding

Report No. 2014-173, Finding No. 2013-023

Finding

The FDOE did not correctly allocate IDEA funding to local educational agencies (LEAs) in accordance with Federal regulations.

Criteria

34 CFR 300.705(b) – Allocations to LEAs 34 CFR 300.816(c) – Allocations to LEAs

Condition

To allocate the IDEA Part B Grants and IDEA Preschool Grants, Federal regulations require the FDOE to first distribute IDEA funds to the LEAs based on the amount that each would have received from the 1999 fiscal year appropriation for the IDEA Part B Grants, and the 1997 fiscal year appropriation for the IDEA Preschool Grants. The amounts allocated in 1999 and 1997 for the IDEA Part B Grant and IDEA Preschool Grant were \$179,007,131 and \$13,133,108, respectively.

Once the base allocation is calculated, 85 percent of any remaining IDEA Part B and IDEA Preschool Grant funds are required to be allocated to the LEAs on the basis of the relative numbers of children enrolled in public and private elementary and secondary schools within the LEA's jurisdiction.

The final 15 percent of any remaining IDEA Part B and IDEA Preschool Grant funds are required to be allocated to the LEAs in accordance with their relative numbers of children living in poverty, as determined by the FDOE. To determine the number of children living in poverty, the FDOE utilized the Free and Reduced Lunch (FRL) count. This count was determined annually; however, in some instances, schools may elect to offer lunches at no charge regardless of the economic status of the students. This election defines a school as a "Provision 2 school" and prohibits the school from collecting FRL eligibility data on an annual basis. Guidance provided by the USED stated that, when determining Title I eligibility and allocations for a Provision 2 school, LEA officials may assume that the school had the same percentage of students eligible for free and reduced price lunches as it had in the most recent year for which the school collected the eligibility information.

Our review of the 2013-14 fiscal year IDEA Part B and IDEA Preschool Grant allocations disclosed that 7 of the 75 LEAs had Provision 2 schools. We noted that for these 7 LEAs, the FDOE did not follow USED guidance for calculating the relative numbers of children living in poverty.

Cause

The FDOE continued to apply the methodology used in previous years as it sought guidance from the USED.

Effect

The LEAs were not allocated IDEA funds in the correct amounts.

Recommendation

We recommend that the FDOE allocate IDEA funds to the LEAs in accordance with Federal regulations and USED guidance.

State Agency Response and Corrective Action Plan

As previously noted, FDOE continues to work with USED Office of Special Education programs (OSEP) regarding the resolution of this issue. However, on June 11, 2014, OSEP issued a policy letter providing guidance on the use of the Community Eligibility Option (CEP) in school districts relative to calculation of the numbers of students living in poverty. The CEP is very similar to Provision 2, and in fact, essentially replaces Provision 2. In this policy letter, OSEP reiterates that "SEAs have the discretion to define poverty for the purpose of allocating IDEA Part B funds" (34 CFR 300.705(b)(3)(ii) and 34 CFR 300.816(c)(2)). The letter also states that "OSEP recommends, but does not require that SEAs that wish to use National School Lunch Program data for purposes of determining the number of children living in poverty.... " Our discussions with OSEP indicate that the state's discretion applies also to use of Provision 2 data. They have also indicated that their emphasis is on consistency across districts and across fiscal years to ensure that LEAs do not experience drastic changes in their funding unrelated to significant changes in their populations.

Estimated Corrective Action Date

Upon formal response from USED OSEP.

Agency Contact and Telephone Number

Martha K. Asbury (850) 245-0420

U.S. DEPARTMENT OF EDUCATION

Finding Number

2014-016

CFDA Number Program Title 84.027 and 84.173

Compliance Requirement

Special Education Cluster (IDEA)
Matching, Level of Effort, Earmarking

State Agency

Florida Department of Education (FDOE)

Federal Grant/Contract Number and Grant Year

H027A130129-13A 2013 and H173A130027 2013

Finding Type

Significant Deficiency

Prior Year Finding

Report No. 2014-173, Finding No. 2013-024

Finding

The FDOE could not provide documentation to support all budgeted amounts used in the State-level maintenance of effort (MOE) calculation for the 2013-14

fiscal year.

Criteria

20 USC 1412(a)(18) - Maintenance of State Financial Support - The State may not reduce the amount of State financial support for special education and related services for children with disabilities (or State financial support otherwise made available because of excess costs of educating those children) below the amount of State financial support provided for the preceding fiscal year.

Condition

The FDOE demonstrated compliance with the MOE requirement for State contributions to special education programs by calculating State-level MOE to appropriated or budgeted amounts for special education. The FDOE submitted to the USED a calculation for the 2013-14 fiscal year that included a total budgeted amount for MOE of \$751,688,481; however, the FDOE was unable to provide support for budgeted amounts used in the calculation totaling \$61,583,300 (approximately 8.2 percent).

Cause

FDOE staff did not obtain and maintain documentation supporting some of the amounts used in the MOE calculation.

Effect

Absent support for the calculation of the State-level MOE, the FDOE could not demonstrate compliance with the MOE requirement.

Recommendation

We recommend that the FDOE maintain documentation to support the calculation of the State-level MOE.

State Agency Response and Corrective Action Plan

As previously noted, the FDOE is dependent on the other state agencies to provide a small portion of the data used in calculating the State-level MOE. The FDOE does not have access to the supporting documentation for these calculations, primarily because these are estimated projections rather than actual historical data. MOE is intended to be determined based on budgeted amounts and projected numbers of students. Each of the other agencies has a different methodology for budget projections and there is no requirement that they provide their data to us. USED has repeatedly acknowledged the various difficulties all states encounter in including the other agencies in the MOE calculation. FDOE will continue to work with USED to secure a formal resolution of this issue.

Estimated Corrective Action Date

Upon formal response from USED OSEP.

Agency Contact and Telephone Number

Martha K. Asbury (850) 245-0420

U.S. DEPARTMENT OF EDUCATION

Finding Number 2014-017 **CFDA Number** 84.048

Program Title Career and Technical Education – Basic Grants to States (CTE)

Compliance Requirement Allowable Costs/Cost Principles

State Agency Florida Department of Education (FDOE)

Federal Grant/Contract **Number and Grant Year**

V048A130009 2014

Finding Type Noncompliance and Significant Deficiency Questioned Costs - \$555,278.73

Prior Year Finding Report No. 2014-173, Finding No. 2013-025

The FDOE did not follow established procedures to obtain periodic certifications **Finding**

for employees whose salaries and benefits were paid solely from CTE Program

funds.

Criteria OMB Circular A-87, Attachment B, Section 8.h., Support of Salaries and Wages

Condition During the 2013-14 fiscal year, the FDOE expended CTE Program funds totaling

\$57,648,487, of which \$1,744,584 represented salary and benefits costs for FDOE employees. As similarly noted in audit report No. 2014-173, finding No. 2013-025, our review of salary and benefits charges to the Program disclosed that the FDOE did not obtain periodic payroll certifications to support salary and benefits totaling \$555,279 for the 11 employees who were paid solely

from CTE Program funds.

Cause In April 2013, the FDOE revised instructions that were to go into effect

July 1, 2013, related to semiannual certifications for employees working 100 percent on a Federal program. However, FDOE management indicated that the collection of the semiannual certifications did not occur during the 2013-14

fiscal year.

Effect Absent the periodic certifications, salary and benefits costs charged to the

Program may not be appropriately supported and could be subject to

disallowance by the USED.

Recommendation We recommend that the FDOE follow its procedures to obtain semiannual

certifications for employees working solely on the CTE Program.

State Agency Response and **Corrective Action Plan**

FDOE has implemented semiannual certifications department-wide for all employees working on a single cost objective; however, collection of the

semi-annual certifications did not occur during this audit period due to some technical difficulties. These issues have been resolved and the collection of the

semi-annual certifications is proceeding as planned.

Estimated Corrective Action Date

April 15, 2015

Agency Contact and Martha K. Asbury **Telephone Number** (850) 245-0420

U.S. DEPARTMENT OF EDUCATION

Finding Number 2014-018 **CFDA Number** 84.048

Cause

Program Title Career and Technical Education – Basic Grants to States (CTE)

Compliance Requirement Matching, Level of Effort, Earmarking and Reporting

State Agency Florida Department of Education (FDOE) **Federal Grant/Contract** V048A110009 2011

Number and Grant Year Finding Type Opinion Qualification, Material Noncompliance - Matching, Level of Effort,

Earmarking

Noncompliance - Reporting Questioned Costs - \$32,502

Report No. 2014-173, Finding No. 2013-026 **Prior Year Finding**

The FDOE did not meet the Federal maintenance of effort (MOE) requirement Finding and incorrectly reported the non-Federal share of outlays amount on the Final

Financial Status Report (FSR) submitted in December 2013 for the reporting

period July 2011 through September 2013.

Criteria 20 USC 2413 - State Administrative Costs - The State must provide from non-Federal sources an amount that is not less than the amount provided by the State from non-Federal sources for State administrative costs for the preceding

fiscal year.

34 CFR 80.41 - Financial Reporting

Condition For the 2011 Federal grant, the FDOE was required to expend from non-Federal

> sources \$931,948 for State administrative costs. Based on its established procedures, which had been approved by the USED, the FDOE should have calculated the administrative costs using the time and effort percentages from the May 2012 personnel activity reports. However, the FDOE revised its methodology, absent USED approval, and calculated the administrative costs by averaging the time and effort percentages from the January 2012 and May 2012 personnel activity reports. By calculating administrative costs using the revised methodology, the FDOE reported \$1,080,620 for the non-Federal share of outlays on the Final FSR for the reporting period July 2011 through September 2013 and determined that it met the MOE requirement. However, when the FDOE calculated the administrative costs using only the May 2012 personnel activity reports, consistent with the method approved by the USED, the FDOE determined that the non-Federal share of outlays totaled \$899,446, or \$32,502

(approximately 3.5 percent) less than the MOE amount required.

The FDOE did not follow the methodology approved by the USED. In a program determination letter (PDL) dated October 29, 2013, the USED required the FDOE to submit to the USED a request to adopt a modified procedure for calculating non-payroll costs used to meet the MOE. Subsequently, in a letter dated December 19, 2013, the FDOE submitted a request to the USED for approval of

the modified procedure but, as of January 14, 2015, had not received a response

from the USED.

The FDOE cannot demonstrate compliance with the MOE requirement or **Effect** substantiate that amounts reported on the FSR as administrative expenditures

from non-Federal sources were calculated using the USED-approved

procedures.

Recommendation We recommend that the FDOE follow the USED-approved procedures for calculating the non-Federal share of outlays amount. We also recommend that

the FDOE appropriately revise the Final FSR for the reporting period July 2011

through September 2013.

State Agency Response and Corrective Action Plan

Despite numerous inquiries over the past 14 months, FDOE has not received a response to the request to make a minor modification to the calculation of MOE for the Career and Technical Education program. This modification is completely consistent with Florida's substitute system for calculating time and effort, and is a more accurate reflection of actual administrative expenditures; therefore, FDOE will continue to calculate MOE and administrative costs using both procedures and will resubmit the Final FSR for the reporting period of July 2011 through September 2013 should the final determination by USED require us to do so.

Estimated Corrective Action Date

Upon formal response from USED.

Agency Contact and Telephone Number

Martha K. Asbury (850) 245-0420

U.S. DEPARTMENT OF EDUCATION

Finding Number 2014-019 **CFDA Number** 84.126

Program Title Rehabilitation Services – Vocational Rehabilitation Grants to States (VR)

Compliance Requirement Allowable Costs/Cost Principles

Florida Department of Education (FDOE) **State Agency**

Federal Grant/Contract H126A130086 2013 and H126A140086 2014 **Number and Grant Year**

Finding Type Opinion Qualification, Material Noncompliance, and Material Weakness

Questioned Costs - \$47,464,508.29 (Federal Share - \$37,898,243.31; Federal

Grant Award Nos. H126A130086 \$13,287,375.07 and H126A140086

\$24,610,868.24)

Report No. 2014-173, Finding No. 2013-027 **Prior Year Finding**

Finding The FDOE Division of Vocational Rehabilitation (DVR) did not follow established

procedures to obtain periodic certifications for employees whose salaries and

benefits were paid solely from VR Program funds.

Criteria OMB Circular A-87, Attachment B, Section 8.h., Support of salaries and wages

During the 2013-14 fiscal year, the FDOE expended VR Program funds totaling Condition

approximately \$217 million of which \$58,210,364 represented salary and benefits costs for FDOE employees. Our review of the salaries and benefits charges to the Program disclosed that the DVR did not obtain periodic payroll certifications to support salary and benefits totaling \$47,464,508.29 for employees paid solely

from VR Program funds.

In April 2013, the FDOE revised instructions that were to go into effect Cause

> July 1, 2013, related to semiannual certifications for employees working 100 percent on a Federal program. However, FDOE management indicated that the collection of the semiannual certifications did not occur during the

2013-14 fiscal year.

Effect Absent the periodic certifications, salary and benefits costs charged to the

Program may not be appropriately supported and could be subject to

disallowance by the USED.

Recommendation We recommend that the FDOE obtain semiannual certifications for employees

working solely on the VR Program.

State Agency Response and

FDOE has implemented semiannual certifications department-wide for all **Corrective Action Plan**

employees working on a single cost objective; however, collection of the semi-annual certifications did not occur during this audit period due to some technical difficulties. These issues have been resolved and the collection of the

semi-annual certifications is proceeding as planned.

Estimated Corrective

Action Date

April 15, 2015

Agency Contact and Martha K. Asbury **Telephone Number**

(850) 245-0420

THIS PAGE INTENTIONALLY LEFT BLANK.

U.S. DEPARTMENT OF HEALTH AND HUMAN SERVICES

Finding Number CFDA Number

Various (Includes Recovery Act Funding) (See Finding)

Program Title

Various (See Finding)

2014-020

N/A

Compliance Requirement State Agency

Activities Allowed or Unallowed, Allowable Costs/Cost Principles, and Eligibility

Federal Grant/Contract

Florida Department of Children and Families (FDCF)

Number and Grant Year

Finding Type

Significant Deficiency

Finding

The Florida On-line Recipient Integrated Data Access (FLORIDA) System is a Statewide system operated and maintained by the FDCF to assist in public assistance program eligibility determination and benefit issuance. information technology operational audit report No. 2014-196, dated June 2014, we disclosed in finding Nos. 1 through 7, deficiencies related to the FLORIDA System regarding application controls, security controls, and program modification that we consider collectively to be a significant deficiency. Details of the findings and recommendations are included in that report.

The FLORIDA System is used in administering the following major programs:

Program that includes Recovery Act Funding:

93.775, 93.777, and 93.778 - Medicaid Cluster

Programs that do not include Recovery Act Funding:

10.551 and 10.561 – Supplemental Nutrition Assistance Program (SNAP) Cluster

93.558 - Temporary Assistance for Needy Families (TANF)

93.566 - Refugee and Entrant Assistance - State-Administered Programs

U.S. DEPARTMENT OF HEALTH AND HUMAN SERVICES

Finding Number 2014-021

CFDA Number Various (Includes Recovery Act Funding) (See Condition)

Program Title Various (See Condition)

Compliance Requirement Activities Allowed or Unallowed; Allowable Costs/Cost Principles; Eligibility;

Period of Availability of Federal Funds; Procurement and Suspension and

Debarment; Reporting; and Special Tests and Provisions

State Agency Florida Northwood Shared Resource Center (NSRC) (Transferred to the

Florida Agency for State Technology [FAST] effective July 1, 2014)

Federal Grant/Contract Number and Grant Year

Various

Finding Type

Significant Deficiency

Finding The NSRC did not have a complete, system-generated log of all systems

software changes. Also, NSRC staff were unable to provide documentation to evidence that implemented changes were appropriately approved for some

software changes.

Criteria Information Technology (IT) Industry Standards: General Controls

Federal Information System Controls Audit Manual (FISCAM), February 2009:

3.3 - Configuration Management - Controls provide reasonable assurance that changes to information system resources are authorized and systems are

configured and operated securely and as intended.

Effective change control procedures help to ensure that all changes are tracked, documented, and approved. Comprehensive documentation includes

documentation that changes were properly approved by management.

Condition

The NSRC provided us a listing of hardware and system software changes that had been manually entered by staff into the ServiceCenter system used for tracking the authorization, testing, approval, and implementation of hardware and

system software changes. While NSRC staff were able to provide logs of all system activity, the NSRC did not have a mechanism to provide reasonable assurance that all changes to hardware and system software were entered and

tracked in the ServiceCenter system.

Notwithstanding the limitations of manually entered change records, we reviewed selected hardware and software changes recorded in the ServiceCenter system. Our review disclosed four changes for which NSRC staff were unable to provide documentation evidencing that implemented changes were appropriately

approved.

The NSRC was established as a primary data center to serve as an information system utility for customer entities. The NSRC provides services for various systems managed by the Florida Department of Children and Families, including the Florida Online Recipient Integrated Data Access (FLORIDA) System, the GRANT System, the Information Systems for Allocating Costs-Resources Billing, and the Random Moment Sampling System. These systems are used in

administering aspects of the following major programs:

Program that includes Recovery Act Funding:

93.775, 93.777, and 93.778 - Medicaid Cluster

52

Programs that do not include Recovery Act Funding:

10.551 and 10.561 - Supplemental Nutrition Assistance Program (SNAP) Cluster

93.558 - Temporary Assistance for Needy Families (TANF)

93.566 – Refugee and Entrant Assistance – State-Administered Programs

93.658 – Foster Care - Title IV-E 93.659 – Adoption Assistance

93.667 – Social Services Block Grant

93.959 - Block Grants for Prevention and Treatment of Substance Abuse

Cause The NSRC established policy was not followed.

Effect Without a mechanism in place to provide reasonable assurance that all hardware

and system software changes are tracked and independently approved, the risk is increased that erroneous or unauthorized changes could be moved into the

production environment without timely detection.

Recommendation The NSRC should establish a monitoring process to provide reasonable

assurance that all hardware and system software changes are entered into the ServiceCenter system. Additionally, the NSRC should ensure that all changes are appropriately approved and documentation of the approval is retained.

State Agency Response and Corrective Action Plan

Northwood is implementing a ticketing system in March 2015. The new Cherwell ticketing system will provide Northwood employees the functionality to track

hardware and system software changes at the level needed.

Also, Northwood is currently working in a manner consistent with directives present in HB 7073, which was signed into law effective July 1, 2014, and examining the roles and responsibilities that need to be established to effectively establish, develop and document written monitoring processes. It is anticipated

these should be in place before January 1, 2016.

Estimated Corrective Action Date

January 1, 2016

Agency Contact and Telephone Number

Tony Powell, Chief Operations Officer

er (850) 922-6347

U.S. DEPARTMENT OF HEALTH AND HUMAN SERVICES

Finding Number

CFDA Number Various (See Finding) Various (See Finding) **Program Title**

Compliance Requirement Activities Allowed or Unallowed, Allowable Costs/Cost Principles, Equipment and

Real Property Management, and Subrecipient Monitoring

Florida Department of Children and Families (FDCF)

Federal Grant/Contract N/A

Number and Grant Year

Noncompliance and Significant Deficiency **Finding Type**

2014-022

Finding

State Agency

In our operational audit report No. 2015-156, dated March 2015, we addressed the oversight of foster care programs and related services by the FDCF and selected Community-Based Care Lead Agencies (CBCs). Our audit disclosed opportunities to improve the efficiency and effectiveness of FDCF and CBC subrecipient monitoring processes and CBC tangible personal property administration. Our audit also disclosed that the FDCF did not always have systems or processes in place to reconcile client service data to the associated expenditure data in their accounting records. Additionally, our audit disclosed that payments made by the CBCs were not always accurate and adequately supported and the CBCs did not always comply with applicable State and Federal laws, rules, and regulations. Our audit findings related to the following Federal programs:

93.558 - Temporary Assistance for Needy Families

93.658 - Foster Care Title IV-E 93.659 - Adoption Assistance

93.667 - Social Services Block Grant

Details of the findings and recommendations, as well as management's responses are included in report No. 2015-156.

U.S. DEPARTMENT OF HEALTH AND HUMAN SERVICES

Finding Number 2014-023

CFDA Number 93.558 and 93.959

Program Title Temporary Assistance for Needy Families

Block Grants for Prevention and Treatment of Substance Abuse

Compliance Requirement Activities Allowed or Unallowed, Allowable Costs/Cost Principles, Procurement

and Suspension and Debarment, and Subrecipient Monitoring

Florida Department of Children and Families (FDCF)

State Agency Federal Grant/Contract

ΝΙ/Δ

Number and Grant Year Finding Type

Noncompliance and Significant Deficiency

Finding

In our operational audit report No. 2015-155, dated March 2015, we addressed the oversight of substance abuse and mental health services at the FDCF and selected behavioral health managing entities (MEs). Our audit disclosed opportunities to improve the efficiency and effectiveness of FDCF procurement and subrecipient monitoring processes. Our audit also disclosed that the FDCF and MEs did not always have systems or processes in place to reconcile client service data to the associated payment data in their accounting records. Additionally, our audit disclosed that payments made by the MEs were not always accurate and adequately supported and complied with applicable State and Federal laws, rules, and regulations.

Details of the findings and recommendations, as well as management's responses are included in report No. 2015-155.

U.S. DEPARTMENT OF HEALTH AND HUMAN SERVICES

Finding Number 2014-024 CFDA Number 93.558

Program Title Temporary Assistance for Needy Families (TANF)

Compliance Requirement Allowable Costs/Cost Principles, Eligibility, Special Tests and Provisions –

Income Eligibility and Verification System

State Agency

Federal Grant/Contract Number and Grant Year

Finding Type

Florida Department of Children and Families (FDCF)

1302FLTANF 2013, 1402FLTANF 2014 Noncompliance and Material Weakness

Questioned Costs - \$1,623 (Federal Share \$227.22; Federal Grant Nos.

1302FLTANF \$34.44, 1402FLTANF \$192.78)

Prior Year Finding Report No. 2014-173, Finding No. 2013-039

Finding TANF benefits were not always paid in the correct amount. In addition, the

FDCF did not always timely process Income Eligibility and Verification System

(IEVS) data exchange responses.

Criteria 42 USC 1320b-7 Income and eligibility verification system

45 CFR 205.55 Requirements for requesting and furnishing eligibility and income

information

Sections 414.095 and 414.105, Florida Statutes

TANF State Plan Section 5.13 Relative Caregiver Program

Program Policy Manual Sections 1420.2100 Applying the Family Cap Policy and

Chapter 3020 relating to Data Exchange Policy

Condition

During the 2013-14 fiscal year, the FDCF made TANF cash benefits payments totaling \$160,863,453.28. We examined FDCF records of eligibility for 60 participant cases and noted 2 instances where the payment amount was incorrect. Specifically:

- A child born to a recipient of TANF cash assistance more than 10 months from the date of application is subject to a family cap which reduces the additional amount of benefit paid with regard to that child. Our examination disclosed that, for 1 case, the family cap was not applied to a child born more than 10 months after the date of application. The error resulted in overpayments of \$1,074.
- A client was paid \$549 per month, the appropriate payment for a relative caregiver of two children. However, when the children left the home, FDCF did not timely discontinue benefits resulting in an overpayment of \$549.

We also examined FDCF IEVS data exchange records for 40 participant cases. Our examination disclosed that, for 11 cases, the FDCF did not process IEVS data exchange responses within the established time frame. Federal regulations require the FDCF to verify certain eligibility information through electronic data exchange with other State and Federal agencies. The FDCF established a 10-day time frame for processing data exchange responses considered verified upon receipt and a 45-day time frame for processing all other data exchange responses. As of June 30, 2014, 8 cases required to be processed within 10 days were 9 to 291 days late (average of 88 days late) and 4 cases required to be processed within 45 days were 13 to 46 days late (average of 25 days late).

Adjustments to payment amounts for changes in eligibility and determination of family cap applicability are manual processes requiring employee action. Due to employee errors, some actions were not appropriately completed or were not timely performed.

Cause

Effect

TANF cash assistance payments were made for incorrect amounts. Additionally, the failure to timely review data exchange information may preclude the FDCF from promptly identifying changes in client eligibility status.

Recommendation

We recommend that the FDCF take the necessary steps to ensure that TANF cash assistance payments are made in the correct amounts. In addition, we recommend that the FDCF ensure data exchange responses are processed and any related eligibility status adjustments are made within the established time frames.

State Agency Response and Corrective Action Plan

- 1. Regarding the family cap error, a refresher training on family cap policy was completed by September 30, 2014, for all eligibility staff and supervisors statewide that process TANF eligibility. (Note: the error occurred before the refresher training was provided). Additionally, a training on family cap policy with emphasis on ensuring the family cap policy is properly applied to each child added to a case will be requested for the local site where the error occurred.
- 2. Regarding the Relative Caregiver (RCG) error, a training on RCG policy emphasizing the importance of timely closing and discontinuing benefits for RCG cases when the children leave the household will be requested for the local site where the error occurred.
- 3. The two cases with a possible overpayment will be referred to Benefit Recovery.
- 4. Regarding the 11 cases with IEVS Data Exchanges (DEs) that were not processed timely, the Department concurs. The policy for DE includes requirements for prioritizing the alerts to process within the established time standards. Policy Transmittal I-09-05-0014, Work Priorities for the Case Maintenance Unit (CMU), provides guidance to staff in processing this workload.
- 5. As part of its quality assurance efforts, the Department monitors TANF cases including priority DEs at the state and local levels to ensure they are processed timely and accurately and requires corrective action, where necessary. In addition to the case reviews of the CMU (where the majority of DEs are processed), a DE review element is included in the TANF case reviews in the Quality Management System (QMS), the statewide electronic case review system, so that DEs are reviewed consistently throughout service delivery process.

Estimated Corrective Action Date

May 1, 2015

Agency Contact and Telephone Number

Cindy Mickler (850) 717-4123

U.S. DEPARTMENT OF HEALTH AND HUMAN SERVICES

Finding Number 2014-025

CFDA Number Various (See Condition) **Program Title** Various (See Condition)

Compliance Requirement Reporting

State Agency Florida Department of Children and Families (FDCF)

Federal Grant/Contract
Number and Grant Year

Noncompliance and Significant Deficiency

Finding Type Nonco

Report No. 2014-173, Finding No. 2013-036

Finding

The FDCF did not always report, or timely report, applicable subaward data in the Federal Funding Accountability and Transparency Act (FFATA) Subaward Reporting System (FSRS) pursuant to Federal regulations. In addition, the subaward key data elements reported by the FDCF were not always accurate.

Criteria

2 CFR part 170, Reporting Subaward and Executive Compensation Information

Condition

FFATA regulations required the FDCF, as a recipient, to report in the FSRS key data elements such as subaward date, subawardee, Dun and Bradstreet Data Universal Number System (DUNS) number, amount of subaward, subaward obligation/action date, date of report submission, and subaward number for its subawards. The FSRS is a reporting tool used to capture and report subaward and executive compensation data and make it available to the public via a single, searchable Web site. FFATA reporting is required for grants or cooperative agreements exceeding \$25,000, effective on or after October 1, 2010, and made with a new Federal Assistance Identification Number on or after that date. Pursuant to Federal regulations, the FDCF should have reported, by the end of the month following the month in which an obligation was made, the key data elements for such grants.

We tested 40 subawards and noted that, as of June 30, 2014, the FDCF had not reported data for 14 of 40 applicable subawards. The awarded amounts applicable to these 14 subawards totaled approximately \$508.5 million for the 2013-14 fiscal year.

Our audit tests also disclosed that 17 of the 26 subawards reported by the FDCF in the FSRS were not reported timely or were reported with incorrect subaward amounts. The total amount awarded for these 17 subawards was approximately \$13.1 million.

The FDCF timely reported another subaward of \$86,533 in the FSRS; however, the obligation date and subaward amount reported were incorrect.

The subawards were funded by the following programs:

10.561 – Supplemental Nutrition Assistance Program (SNAP) 93.558 – Temporary Assistance for Needy Families (TANF)

93.658 – Foster Care - Title IV-E 93.659 – Adoption Assistance 93.667 – Social Service Block Grant

93.959 - Block Grants for Prevention and Treatment of Substance Abuse

Cause

The FDCF did not have an effective process in place to accurately report all subawards in accordance with FFATA reporting requirements.

Effect

The applicable subaward data was not timely reported in the FSRS as required.

Recommendation

We recommend that the FDCF ensure that all required key data elements are timely and accurately reported in the FSRS for all applicable subawards.

State Agency Response and Corrective Action Plan

The Department of Children and Families asserts there may be a compelling reason as to why subaward data was not reported timely and accurately in the Federal Funding Accountability and Transparency (FFATA) Subaward Reporting System (FSRS), pursuant to Federal Regulations. Only by reviewing the sampling of subawards audited by the Auditor General in which an error was identified, can the Department accurately determine if a particular subaward was truly entered as the result of keying error in FSRS, or if another legitimate reason existed for the error. The Department asserts the error and/or delay in reporting the information on the subaward may be due to the Federal system's failure to timely enter the grant award/subaward data in the Federal Assistance Awards Data System (FAADS) for the Department, in turn, to timely and accurately report it into the FSRS. The Department strives to report subawards and data elements timely and accurately, pursuant to Federal Regulations.

The Department will review the current contracting unit processes to ensure key data elements and/or subawards are timely and accurately reported in the future.

Estimated Corrective Action Date

Ongoing

Agency Contact and Telephone Number

Donna Fitzgerald, Financial Management (850) 717-4743

Kristen Krueger Griswold, Contracted Client Services (850) 413-6171

U.S. DEPARTMENT OF HEALTH AND HUMAN SERVICES

Finding Number 2014-026 CFDA Number 93.558

Program Title Temporary Assistance for Needy Families (TANF)

Compliance Requirement Reporting

State Agency Florida Department of Children and Families (FDCF)

Federal Grant/Contract Number and Grant Year

1402FLTANF 2014

Finding Type

Noncompliance

Prior Year Finding Report No. 2014-173, Finding No. 2013-041

Finding The FDCF reported incorrect information on the ACF-199 TANF Data Reports.

Criteria 42 USC 611 Data collection and reporting

45 CFR 265.3 What reports must the State file on a quarterly basis?

Condition We selected a sample of 25 cases for each of the ACF-199 TANF Data Reports

for the quarters ended June 30, 2013, December 31, 2013, and March 31, 2014, and examined the related case data reported. Our examination disclosed that, for 3 cases included in the December 31, 2013, report and for 4 cases included in the March 31, 2014, report, the number of months was not calculated and reported correctly on line 44 — Number of Months Countable toward Federal Time Limit. For the 3 cases included in the December 31, 2013, report, a total of 86 months were not included in the total number of months reported. For the 4 cases included in the March 31, 2014, report, a total of 69 months were not

included in the total number of months reported.

Cause The FDCF Office of Information Technology Services within the Office of

Administrative Services made a system organization change to the Archive Database and the FDCF reporting section was not made aware of the change.

Effect The ACF-199 TANF Data Reports for the quarters ended December 31, 2013,

and March 31, 2014, were submitted with incorrect data shown for the number of

months countable toward the Federal time limit.

Recommendation We recommend that the FDCF ensure that files used in the Federal reporting

process contain all applicable data so that the reported information is accurate.

State Agency Response and Corrective Action Plan

The December 2013 and March 2014 ACF-199 TANF Data reports were corrected and resubmitted to the Administration for Children and Families (ACF) on December 31. 2014. ACF confirmation emails received on

December 31, 2014 show that both reports were successfully transmitted.

The Department's Information Technology Services (ITS) will notify the Economic Self-Sufficiency (ESS) Data Unit when changes are made to the Florida database. The ESS Data Unit will evaluate the changes for any impact on their

work and make adjustments accordingly.

Estimated Corrective

Action Date

April 30, 2015

Agency Contact and Pat W. Brown **Telephone Number** (850) 717-4087

U.S. DEPARTMENT OF HEALTH AND HUMAN SERVICES

Finding Number 2014-027 **CFDA Number** 93.558

Program Title Temporary Assistance for Needy Families (TANF)

Compliance Requirement Special Tests and Provisions – Child Support Non-Cooperation

State Agency Florida Department of Children and Families (FDCF)

Federal Grant/Contract **Number and Grant Year**

1302FLTANF 2013, 1402FLTANF 2014

Finding Type Opinion Qualification, Material Noncompliance, and Material Weakness

Questioned Costs – \$6,389 (Federal Share \$894.46; Federal Grant Nos.

1302FLTANF \$25.20, 1402FLTANF \$869.26)

Prior Year Finding Report No. 2014-173, Finding No. 2013-042

The FDCF failed to impose Florida Department of Revenue (FDOR) Child Support Enforcement (CSE) sanctions for uncooperative TANF recipients.

> 42 USC 608(a)(2), Reduction or elimination of assistance for non-cooperation in establishing paternity or obtaining child support

> 45 CFR 264.30, What procedures exist to ensure cooperation with the child support enforcement requirements? 45 CFR 264.31, What happens if a State does not comply with the IV-D sanction requirement?

> 45 CFR 264.31, What happens if a State does not comply with the IV-D sanction requirement?

> Section 414.095(6), Florida Statutes, Child Support Enforcement – As a condition of eligibility for public assistance, the family must cooperate with the state agency responsible for administering the child support enforcement program.

> Under State and Federal law, the State CSE Program must take action to locate noncustodial parents, establish paternity, and secure child support, medical support, and other benefits for children receiving public assistance. Applicants for and recipients of TANF (participants) must cooperate with the State CSE Program as a condition of eligibility, unless it is determined that good cause for noncooperation exists. Noncooperation without cause is to result in sanctions involving the loss of TANF eligibility.

> During the 2013-14 fiscal year, the FDCF made TANF cash assistance payments totaling \$160,863,453.28. Also, during the 2013-14 fiscal year, the FDOR referred more than 10,663 sanctions to FDCF to impose for uncooperative TANF participants. Our examination of FDCF case records for 40 TANF participants who, pursuant to FDOR records, were uncooperative without good cause, disclosed that, although FDOR records indicated that a sanction request had been sent to the FDCF for nine cases, the FDCF could not provide documentation showing that the request had been received and reviewed. As a result, for six cases, TANF participants received possible overpayments totaling \$6,389.

> The sanctions were not received by FDCF's Florida On-line Recipient Integrated Data Access (FLORIDA) System because identifying data elements in FLORIDA and FDOR's Child Support Automated Management System (CAMS) did not match.

> TANF Participants continued to receive cash assistance although they were not eligible.

> We recommend that the FDCF collaborate with the FDOR to ensure that all sanction requests are properly transmitted and received.

Finding

Criteria

Condition

Cause

Effect

Recommendation

State Agency Response and Corrective Action Plan

Florida Department of Children and Families (FDCF), Information Technology Services has made modifications to the current interface to notify Florida Department of Revenue (FDOR) when sanction alerts have been posted and to which case the alert posted. This will allow FDOR to research any sanction request sent to FDCF to which FDOR did not receive notification of posting and in turn contact DCF for further assistance. The modifications are currently in testing and are expected to be fully implemented by May 31, 2015.

FDCF will continue to work with FDOR to make any system improvements, where necessary, to ensure that FDCF is receiving and posting all sanction requests in a timely manner.

Estimated Corrective Action Date

May 31, 2015

Agency Contact and Telephone Number

LaQuetta Anderson (850) 320-9190

Cindy Mickler (850) 717-4123

U.S. DEPARTMENT OF HEALTH AND HUMAN SERVICES

Finding Number 2014-028 **CFDA Number** 93.558

Program Title Temporary Assistance for Needy Families (TANF) **Compliance Requirement** Special Tests and Provisions - Penalty for Refusal to Work

State Agency

Prior Year Finding

Florida Department of Children and Families (FDCF)

Federal Grant/Contract **Number and Grant Year**

1302FLTANF 2013, 1402FLTANF 2014

Finding Type Noncompliance

Questioned Costs – \$302 (Federal Share \$42.28; Federal Grant Nos.

1302FLTANF \$8.54, 1402FLTANF \$33.74) Report No. 2014-173, Finding No. 2013-043

Finding The FDCF failed to timely impose sanctions on TANF recipients who did not

comply with work activity requirements.

Criteria 45 CFR 261 – Ensuring that Recipients Work

42 USC 607(e) – Mandatory work requirements, Penalties against individuals

Section 414.065, Florida Statutes, Noncompliance with work requirements

Condition Under State and Federal law, applicants for and recipients of TANF (participants)

are required to engage in work activities and the FDCF is to discontinue cash assistance to those who fail to comply with required work activities and who do not meet a good cause reason. The Florida Department of Economic Opportunity (FDEO) is responsible for developing work activities and notifying the FDCF when participants do not comply with the required work activities. During the 2013-14 fiscal year, the FDEO provided 24,814 sanction requests to the FDCF for participants determined to be noncompliant with work activity

requirements.

Our examination of FDCF case records for 60 TANF participants disclosed that in 2 cases the FDCF did not properly impose sanctions on participants who did not comply with work activity requirements. For these 2 cases, the FDCF did not timely terminate benefit payments resulting in overpayments of \$241 and \$61.

Sanctions are imposed manually by employees or by system action. Due to Cause

employee or system error, some actions were not appropriately completed or were not timely performed.

Effect When sanctions are not accurately imposed, participants may receive incorrect

amounts of TANF assistance.

Recommendation We recommend that the FDCF ensure sanctions are properly imposed when

participants do not comply with work activity requirements.

State Agency Response and **Corrective Action Plan**

Regarding the two errors cited, a training on imposing work sanctions with emphasis on ensuring that the TANF benefit is properly and timely terminated will

be requested for the local sites where each error occurred.

As part of its quality assurance efforts, the Department monitors work sanctions at the state and local levels through a targeted review to ensure they are processed timely and accurately and requires corrective action, where

necessary.

The two cases with a possible overpayment will be referred to Benefit Recovery.

Estimated Corrective Action Date

May 1, 2015

Agency Contact and Cindy Mickler **Telephone Number** (850) 717-4123

U.S. DEPARTMENT OF HEALTH AND HUMAN SERVICES

Finding Number 2014-029 **CFDA Number** 93.566

Program Title Refugee and Entrant Assistance – State-Administered Programs (REAP)

Compliance Requirement Activities Allowed or Unallowed and Allowable Costs/Cost Principles

State Agency Florida Department of Health (FDOH)

Federal Grant/Contract 1401FLRCMA 2014 **Number and Grant Year**

Finding Type Noncompliance

Questioned Costs - \$13,847.68

Prior Year Finding Report No. 2014-173, Finding No. 2013-044

Finding The FDOH did not always correctly allocate salary and benefits expenditures to

REAP.

Criteria OMB Circular A-87, Appendix A, Section C, Basic Guidelines, and Appendix B,

Section 8.h, Support of Salaries and Wages

FDOH Financial Memorandum FM12-02, Federal Timekeeping Requirements

The FDOH Refugee Health Program within the Bureau of Family Health Services performed medical screening and immunizations for refugees. 2013-2014 fiscal year, expenditures for the administration of refugee medical screenings and immunizations totaled \$23,527,919.68 and included salary and benefits costs totaling \$6,405,459.64.

FDOH employees use the Electronic Activity Record System (EARS), an automated online time activity recording system designed to capture the time and efforts of direct clinical staff or client care services staff at the local county health departments (CHD). CHD direct services staff are to report in EARS, 100 percent of their activities to meet Federal requirements for periodic certifications.

Prior to July 31, 2013, salary allocation was performed through a manual process based on the time spent working on and coded to the Refugee Health Program. During this time, the Refugee Health Program was a subcomponent of the Tuberculosis Program in EARS, which created confusion among staff responsible for coding as well as those staff in fiscal offices responsible for salary allocation. Effective July 1, 2013, the Refugee Health Program established a code in EARS to be utilized by staff solely to record time for REAP work performed. Employees working on REAP were provided with guidance on utilizing the new code when allocating hours in EARS. The salary allocation became an automated electronic process based on the EARS coding, and when staff move to another program, the allocation should change based on the EARS coding.

As part of our review of expenditures for 18 employee's salaries charged to REAP, we reviewed supporting documentation related to the allocation of employee time in EARS and other payroll documentation to determine the nature of the duties performed, the programs the work activities related to, and the approximate amount of time the employees worked on REAP. For 7 employees, we noted inconsistencies in the salary and benefits costs charged to REAP in the State's accounting system (FLAIR). For the entire bi-weekly time period (or in the case of two employees, a portion of the bi-weekly time period), this compensation was for work not related to REAP.

Salary and benefits costs totaling \$13,847.68 were charged to REAP in FLAIR, although the applicable EARS reports indicated that the employees had not worked on REAP during the corresponding time period.

Condition

Cause For two of the seven employees, no payroll reallocations were set up in the

FDOH Payroll Reallocation system to correctly reflect the employees' time spent on REAP. For the remaining five employees, time worked on other programs

was improperly coded to REAP.

Effect The FDOH allocated salary and benefits costs to REAP that were not

substantiated by appropriate records.

RecommendationWe recommend that the FDOH ensure that the salary and benefits costs charged

to REAP are appropriate and properly supported.

State Agency Response and Corrective Action PlanThe Refugee Health Program Office within the Bureau of Family Health Services communicated via email on February 23, 2015 with the counties referenced in the findings to review the findings, coordinate an interim response, and correct erroneous staff salary charges.

The Refugee Health Program has a unique program component in the Employee Activity Record System (EARS). This program component is included in the FDOH Time Coding Manual. EARS coding requirements and allowable expenditure criteria (including staff salary) have been placed in the revised Refugee Health Program Guidelines and Program Attachment I. The Refugee Health Program Administrator, or designee, sends trimester reminders to all Refugee Health Program managers and administrators at county health departments to ensure staff are properly coding their time in EARS and all expenditures charged to the REAP are related to the provision of Refugee Health services.

Proper EARS coding and salary allocations based on EARS coding has been added to the program's quality improvement monitoring tool and will be reviewed during the desk review portion of the monitoring. Identified discrepancies will be noted as a finding, and an associated response and corrective action plan will be required.

Estimated Corrective Action Date

June 30, 2015

Agency Contact and Telephone Number

Kelly A. Browne (850) 245-4444, #2306

U.S. DEPARTMENT OF HEALTH AND HUMAN SERVICES

Finding Number 2014-030

CFDA Number Various (See Condition) Various (See Condition) **Program Title Compliance Requirement** Subrecipient Monitoring

Various

State Agency

Federal Grant/Contract Number and Grant Year Florida Department of Children and Families (FDCF)

Finding Type Prior Year Finding Noncompliance and Significant Deficiency Report No. 2014-173, Finding No. 2013-037

Finding

FDCF procedures were not adequate to ensure that subrecipient audit reports were reviewed and that determinations were timely made regarding whether management decisions and corrective actions were required.

Criteria

OMB Circular A-133, § .400, Pass-through entity responsibilities - Pass-through entities are responsible for ensuring that subrecipients expending \$500,000 or more in Federal awards during the subrecipient's fiscal year have met the OMB Circular A-133 audit requirements.

FDCF Operating Procedure 75-2, Contract Management System For Contractual Services, provides the operating procedures to ensure the FDCF is in compliance with applicable state and federal laws, rules and regulations governing contracts for services.

Condition

During the 2012-13 State fiscal year, the FDCF provided approximately \$617 million in Federal funds to the subrecipients through 435 contracts. The FDCF had established procedures for obtaining audit reports from subrecipients that expended \$500,000 or more in Federal funding. The procedures required the Contract Managers to include in all contracts an attachment communicating the Single Audit Act requirements and requiring that copies of audit reports be directed to the Contract Manager and electronic copies and management letters, if applicable, be provided to the FDCF Office of the Inspector General, Single Audit Unit (SAU). The SAU was to review the audit reports and notify the Contract Manager when the issuance of a Management Decision Letter was necessary. To document the review process, SAU staff were to complete a Desk Review Checklist that included the reporting requirements of OMB Circular A-133. The completed checklist was to be scanned and stored as a working paper in the Integrated Internal Audit Management System (IIAMs), the system used by the FDCF to document audit report review. To facilitate the tracking of each audit report received by the SAU, IIAMS automatically assigned a project number to each audit report.

OMB Circular A-133, issued pursuant to the Federal Single Audit Act, requires subrecipients expending \$500,000 or more in Federal awards during the subrecipient's fiscal year to complete an audit within 9 months of the end of subrecipient's fiscal year.

Our examination of documentation related to 25 subrecipients disclosed that the SAU review of 4 subrecipients' audit reports, required to be filed with the FDCF during 2013-14 fiscal year, was not timely performed or documented. Specifically, we noted that:

IIAMS did not evidence that 3 subrecipients' audit reports had been provided to the SAU and there was no evidence of SAU review as a completed Desk Review Checklist was not available. Subsequent to our audit inquiry, evidence that the SAU completed Desk Review Checklist was provided for 1 of the subrecipients.

The audit report for another subrecipient was not timely received by the FDCF. Subsequent to our audit inquiry, FDCF staff requested the audit report from the subrecipient and provided evidence that the audit report was obtained 198 days beyond the due date of 9 months after the subrecipient's fiscal year and that the SAU had completed the Desk Review Checklist.

The applicable subrecipients received funding from the following programs:

93.566 – Refugee and Entrant Assistance-State Administered Programs 93.959 – Block Grants for Prevention and Treatment of Substance Abuse

Cause

FDCF Contract Managers did not always timely obtain and provide subrecipient audit reports to the SAU for review. The SAU had no written procedures addressing the receipt and review of subrecipient audit reports.

Effect

Subrecipient audit reports may not be timely received and reviewed. Absent timely audit report review, the FDCF cannot demonstrate that determinations were timely made regarding whether management decisions and corrective actions were required.

Recommendation

We recommend that the FDCF develop written procedures and take other appropriate actions to ensure that all required subrecipient audit reports are timely received, properly and timely reviewed, and that any related management decisions are timely issued.

State Agency Response and Corrective Action Plan

The Single Audit Unit (SAU) established updated procedures in the Audit Management System, effective July 1, 2014. The SAU works closely with Contract Management to ensure that all single audits are received and reviewed as required. Additionally, the SAU will work with Contracted Client Services to ensure that Contract Managers understand the importance of the single audit requirements.

The Office of Contracted Client Services will work with the contract managers to comply with the expectations of the SAU.

Estimated Corrective Action Date

Completed

Agency Contact and Telephone Number

Karen Preacher, Office of Inspector General (850) 717-4164

Kristen Krueger Griswold, Office of Contracted Client Services (850) 413-6171

U.S. DEPARTMENT OF HEALTH AND HUMAN SERVICES

Finding Number 2014-031 **CFDA Number** 93.568

Program Title Low-Income Home Energy Assistance Program (LIHEAP) Matching, Level of Effort, Earmarking and Period of Availability of Federal Funds

Compliance Requirement

State Agency

Federal Grant/Contract **Number and Grant Year** Various

Finding Type Significant Deficiency

Finding The FDEO did not always maintain documentation to ensure that access to the

eGrants application was accessible only to authorized users.

Florida Department of Economic Opportunity (FDEO)

Criteria Information Technology (IT) Best Practices

> Access Controls: Management should implement and document procedures that provide access control based on an individual's demonstrated need to view, add, modify, or delete data. The risk of inappropriate or unnecessary access to information can be reduced through the use of security controls to ensure that systems are accessible only to authorized users and for authorized uses. Effective access authorization practices include, among other things, the use of access authorization forms to document the user access privileges that

management has authorized.

Condition The FDEO utilized the eGrants application to manage contracts for Federal

projects and activities, including generating payments to subgrantees totaling \$79,108,038 during the 2013-14 fiscal year related to the LIHEAP Program. FDEO procedures required that requests and authorization for user access to the eGrants application were to be documented through e-mail correspondence and forwarded to the designated security officer. We reviewed access documentation for 6 internal and 14 external eGrants application users and noted that access

authorization documentation was not available for 3 of the internal users.

Cause FDEO management indicated that user access authorization documentation was

not always maintained due to staff turnover and reassignment.

Effect Absent appropriate access authorization documentation for all eGrants

application users, the FDEO cannot demonstrate that access was appropriately

limited to authorized users for authorized purposes.

Recommendation We recommend that the FDEO adhere to established access authorization

procedures and maintain access authorization documentation for all authorized

eGrant users.

State Agency Response and Corrective Action Plan

Subsequent to the auditors initial determinations, DEO's Bureau of Community Assistance obtained the required user access authorization forms for each of the three identified employees. Copies of the completed user access authorization forms were filed with the designated program area security officer for tracking

and record retention.

In addition, the designated program area security officer executes the enhanced user account verification procedures (specified in the Bureau of Community Assistance eGrants Security Procedures manual) to ensure that current and future user access is properly authorized and tracked for all internal and external

users.

Estimated Corrective

Action Date

August 27, 2014

Agency Contact and Ryan Butler **Telephone Number** (850) 717-8518

U.S. DEPARTMENT OF HEALTH AND HUMAN SERVICES

Finding Number 2014-032 CFDA Number 93.767

Program Title Children's Health Insurance Program (CHIP)

Compliance Requirement Activities Allowed or Unallowed and Allowable Costs/Cost Principles

State Agency Florida Department of Children and Families (FDCF)

Federal Grant/Contract Number and Grant Year

05-1305FL5021 2013

Finding Type Noncompliance and Significant Deficiency

Questioned Costs - \$653,809.05 (Federal Share \$465,185.14)

Prior Year Finding Report No. 2014-173, Finding No. 2013-048

The FDCF did not ensure that capitation payments made to managing entities

(MEs) for the Behavioral Health Network (BNET) program were accurate.

Criteria OMB Circular A-87, Attachment A, Section C, Basic Guidelines

42 USC 1397ee(a)(1) – CHIP funds may be used for child health assistance

42 030 1397ee(a)(1) – Of the funds may be used for child health assistance

The FDCF contracted with 7 MEs to provide administration, management, support, and oversight of the BNET program. The MEs subcontracted with community-based organizations to provide behavioral health services to eligible children. Each month, the MEs submitted a capitation payment request to the FDCF for BNET program services provided to eligible enrolled children. The BNET capitation rate in effect during the 2013-14 fiscal year was \$1,000 per eligible enrolled child per month. During the 2013-14 fiscal year, the FDCF made BNET capitation payments totaling approximately \$11 million to the MEs.

Our review of 15 BNET capitation payments, made during the 2013-14 fiscal year and totaling \$2,262,627.14, disclosed that 7 capitation payments made to 7 MEs exceeded by \$186,161.13 the amounts that should have been paid based on the \$1,000 BNET capitation rate and number of eligible enrolled children for the applicable month. Additionally, our analysis of all the BNET capitation payments made to the 7 MEs during the 2013-14 fiscal year disclosed that, in total, the payments exceeded the maximum allowable BNET capitation rate by \$653,809.05.

The FDCF performed similar 2013-14 fiscal year-end reconciliations of the total payments budgeted for each ME and identified BNET overpayments totaling \$486,688.86. In October 2014, the FDCF sent letters requesting the MEs to refund the overpayments.

The FDCF allowed the MEs to charge administrative costs in addition to the BNET capitation rate.

Payments were made in excess of allowable BNET capitation rates.

We recommend that the FDCF ensure that BNET capitation payments do not

exceed established capitation rates.

FDCF has made substantial progress in ensuring that capitation payments made to MEs for the BNET program are accurate. In December 2013, FDCF notified the MEs via a policy memorandum that the total payments among all parties (MEs and subcontracted BNET provider agencies) are limited to the \$1,000 capitation rate. This directive is now well understood by all MEs and FDCF ME contract managers. Subsequent to disseminating this BNET policy guidance, the majority of MEs opted to initiate discounting the \$1,000 capitation rate at an allowable amount consistent with the terms of their contracts. The BNET provider agencies involved agreed to accept the discounted rates. The remaining MEs elected to forgo discounting the rate, choosing to absorb the cost of their

Condition

Cause

Effect

Recommendation

State Agency Response and Corrective Action Plan

BNET support operations. ME contracts are due for renewal starting in July 2015.

The ME contract incorporated document relating to BNET guidance and ME payment provisions is under review for further clarity and accuracy. The changes are expected to be included in existing contracts in July 2015. Centralization of ME payment reconciliation for BNET services has resulted in a very effective process improvement. The number of incorrect payments submitted has declined as instances of incorrect payments are returned to the FDCF ME contract managers for correction and re-submittal. MEs receiving unearned premiums or payment in excess of the capitation rate were directed to return the overpayments to the FDCF and were responsive. The federal share of recovered funds will be returned to the Agency for Health Care Administration and appropriately reflected in federal reports.

Estimated Corrective Action Date

August 1, 2015

Agency Contact and Telephone Number

Patrick Williams, BNET Coordinator (850) 717-4318

U.S. DEPARTMENT OF HEALTH AND HUMAN SERVICES

Finding Number 2014-033 **CFDA Number** 93.767

Program Title Children's Health Insurance Program (CHIP)

Compliance Requirement

State Agency

Federal Grant/Contract Number and Grant Year

Finding Type

Cause

Corrective Action Plan

Activities Allowed or Unallowed and Allowable Costs/Cost Principles

Florida Agency for Health Care Administration (FAHCA)

05-1305FL5021 2013 and 05-1405FL5021 2014

Noncompliance and Significant Deficiency

Questioned Costs - \$19,978.93 (Federal Share \$19,978.93; Federal Grant Nos.

05-1305FL5021 \$18.482.33, 05-1405FL5021 \$1,496.60)

Finding The FAHCA did not ensure that payments made to the Florida Healthy Kids

Corporation (FHKC) for Florida Healthy Kids Program dental services were

accurate.

Criteria OMB Circular A-87, Attachment A, Section C, Basic Guidelines

42 USC 1397ee(a)(1) – CHIP funds may be used for child health assistance.

Condition The 1998 Florida Legislature created the Florida KidCare Program, which

designated the FHKC as one of several providers of health insurance coverage for children enrolled in CHIP. The FAHCA contracted with the FHKC to administer the Florida Healthy Kids Program as part of the Florida KidCare Program, which provides healthcare coverage for children ages 5 through 18. Pursuant to the contract, payments for dental services were to be made at a monthly premium of no more than \$12.57 per member per month. During the 2013-14 fiscal year, the FAHCA paid the FHKC \$321 million for administrative services and healthcare services (medical and dental) provided to enrolled

children.

We examined a sample of 5 payments totaling \$22,648,468.55 made by the FAHCA to the FHKC during the 2013-14 fiscal year, to determine whether the payments were for allowable activities and paid in the correct amounts. We found that 3 of the 5 payments (60 percent) included premium amounts that exceeded the \$12.57 per member per month premium limit for dental services, resulting in an overpayment of \$3,828.06. Further analysis of the \$21,875,791.61 in total dental service payments made to the FHKC during the 2013-14 fiscal year disclosed additional overpayments totaling \$16,150.87. In August 2014, subsequent to our audit period, an adjustment for \$883.22 was made to dental service payments to reduce the total \$19,978.93 overpayment

amount.

The FHKC negotiated dental service rates that exceeded the established per

member per month premium and the FAHCA paid the FHKC for the excess

dental service rates.

Florida Healthy Kids Program dental service payments were made in excess of **Effect**

allowable amounts.

Recommendation We recommend that the FAHCA ensure that Florida Healthy Kids Program dental

service payments do not exceed the established per member per month rate.

State Agency Response and Proviso language in the SFY 2013-14 General Appropriations Act limited Healthy

> Kids dental plan payments to \$12.57 per member per month. Florida Healthy Kids Corporation (FHKC) negotiates a dental rate with each plan and projects that the average rate at the end of the fiscal year will be within the allocated FHKC contracted with three dental plans during SFY 2013-14.

Previously, FHKC had only contracted with two dental plans. The negotiated rate for the new plan was \$12.32 per member, less than the \$12.59 rate paid to the

two older plans. The new plan has fewer members, but FHKC projected the growth of enrollment in the new plan, coupled with the Affordable Care Act (ACA) requirement that children 6 through 18 with income under 133% FPL would transition to Medicaid effective January 1, 2014. The projection was that approximately 50,000 Healthy Kids enrollees would transfer to Medicaid and most of these children would have been enrolled in the more costly plans. If the ACA transition had progressed as projected, the average dental rate should have been \$12.57 or less.

Due in large part to the Agency's roll out of the Medicaid Managed Medical Assistance Program, the transition of the 50,000 Healthy Kids enrollees identified for transition to Medicaid was delayed, with federal approval, until after July 2014. As a result, these children remained in their more costly dental plans for the entire fiscal year, and the average dental rate at the end of the year was \$12.58 per member per month, or \$0.01 higher than allowed. The total Healthy Kids dental expenditures were within the Healthy Kids dental appropriations.

FHKC has repaid the dental overage of \$19,095.71. This represents the questioned costs of \$19,978.93 less the \$883.22 adjustment to dental service payments. A repayment adjustment was included in the FHKC February 2015 Total invoice received on February 11, 2015. Due to the uniqueness of events in SFY 2013-14, this overage should not recur.

Estimated Corrective Action Date

Agency Contact and Telephone Number

February 11, 2015 - FHKC invoice submitted February 11, 2015 includes a \$19,095.71 repayment adjustment.

Gail Hansen (850) 412-4195

U.S. DEPARTMENT OF HEALTH AND HUMAN SERVICES

Finding Number 2014-034 CFDA Number 93.767

Program Title Children's Health Insurance Program (CHIP)

Compliance Requirement Cash Management

State Agency Florida Department of Health (FDOH)

Federal Grant/Contract Number and Grant Year

05-1305FL5021 2013 and 05-1405FL5021 2014

Finding TypePrior Year Finding
Noncompliance and Significant Deficiency
Report No. 2014-173, Finding No. 2013-049

Finding FDOH procedures were not sufficient to prevent the accumulation of a significant

cash balance in the CHIP capitation account.

Criteria OMB Circular A-133 Compliance Supplement provides that transfers of Federal

awards to another component of the same auditee under OMB Circular A-133 do

not constitute a subrecipient or vendor relationship.

31 CFR 205.11, What requirements apply to funding techniques? – A State and Federal Program Agency must limit the amount of funds transferred to the minimum required to meet a State's actual and immediate cash needs.

45 CFR 92.21, *Payment* – Methods and procedures for payment shall minimize the time elapsing between the transfer of funds and disbursement by the grantee

or subgrantee.

Condition The FDOH received CHIP funds through a capitation agreement with the Florida

Agency for Health Care Administration (FAHCA), whereby the FDOH submitted a capitation payment request each month to the FAHCA for Children's Medical Services (CMS) provided to eligible enrolled children. The FAHCA used the capitation payment request to determine the amount of CHIP funds to draw down from the Federal Government. The estimated CMS capitation rate in effect during the 2013-14 fiscal year was \$469.16 per eligible enrolled child per month.

The FDOH accounted for the receipt and expenditure of CMS funds in the FDOH CHIP capitation account, which was maintained in the FDOH Donations Trust Fund. Our review of FDOH CHIP activity disclosed that the CHIP capitation account had a significant cash balance throughout the 2013-14 fiscal year, for example, as of June 30, 2014, the CHIP capitation account had a cash balance

of approximately \$18 million.

The FDOH requested, and the FAHCA drew down, funds based on estimated

capitation rates set for the CMS component of CHIP instead of actual Program

costs.

Effect A balance in excess of the Program actual and immediate cash needs has

accumulated in the CHIP capitation account.

Recommendation To prevent the accumulation of excess CHIP funds, we recommend that the

FDOH request funds based on actual Program costs and work with the FAHCA

to facilitate the drawdown of Federal funds.

State Agency Response and We do not concur. The cash balance for the Other Cost Accumulator Corrective Action Plan

KIDCM-Florida KidCare Program Title XXI-Children's Medical Services as of

KIDCM-Florida KidCare Program Title XXI-Children's Medical Services as of June 30, 2014 was \$18,067,848.89. Final payments totaling \$13,420,805.60 were paid Certified Forward, leaving an adjusted cash balance of \$4,647,043.29. The remaining adjusted cash balance represents providers having 12 months to

invoice for services rendered as of June 30, 2014.

Estimated Corrective Action Date

Cause

N/A

Agency Contact and Telephone Number

Auditor's Remarks

Melissa Vergeson (850) 245-4677

The FDOH's response refers to an adjusted cash balance totaling \$4,647,043.29 after final 2013-14 fiscal year Certified Forward payments. However, the FDOH's calculation of the cash balance failed to include approximately \$18 million in Federal funds deposited into the CHIP capitation account during the Certified Forward payment period. Regardless of the State's appropriation process and the Certified Forward payments made, the point to our finding was that the FDOH did not request Federal funds from the FAHCA based on actual Program costs and, as a result, the CHIP capitation account maintained a cash balance in excess of Program actual and immediate cash needs throughout the 2013-14 fiscal year

U.S. DEPARTMENT OF HEALTH AND HUMAN SERVICES

Finding Number CFDA Number Program Title

Compliance Requirement

State Agency

Federal Grant/Contract Number and Grant Year

Finding Type

2014-035

93.775, 93.777, and 93.778 (Includes Recovery Act Funding)

Medicaid Cluster

Activities Allowed or Unallowed and Allowable Costs/Cost Principles

Florida Department of Transportation (FDOT)

05-1305FL5MAP 2013 and 05-1405FL5MAP 2014

Noncompliance and Significant Deficiency

Questioned Costs - \$640,787 (Federal Grant Nos. 05-1305FL5MAP \$206,810,

05-1405FL5MAP \$433,977)

Finding

The FDOT's Commission for the Transportation Disadvantaged (CTD) is responsible for coordinating transportation services provided to the transportation disadvantaged. Through an agreement with the Florida Agency for Health Care Administration, the CTD received Medicaid Program funds to provide Non-Emergency Transportation (NET) services to ensure eligible individuals receive access to medical care. To administer NET services, the CTD contracted with Subcontracted Transportation Providers. During the 2013-14 fiscal year, the CTD expended Program funds totaling \$33,548,944.

In finding Nos. 1 through 8 of our operational audit report No. 2015-058, dated December 2014, we disclosed that ineffective procedures and processes and deficiencies in monitoring contributed to the CTD's noncompliance with governing laws and agreements, inaccurate reporting, and inadequate controls over access to sensitive Medicaid beneficiary information. Additionally, our audit disclosed that the CTD lacked assurance that 11 NET services payments, totaling \$2,768,833, were allowable, necessary, and made in compliance with grant terms and conditions. Of this amount, payments totaling \$640,787 were made during the 2013-14 fiscal year. Details of the findings and recommendations, as well as CTD management's response are included in that report.

U.S. DEPARTMENT OF HEALTH AND HUMAN SERVICES

Finding Number CFDA Number Program Title

Compliance Requirement

State Agency

Federal Grant/Contract Number and Grant Year

Finding Type

Prior Year Finding

Finding

Criteria

Condition

2014-036

93.775, 93.777, and 93.778 (Includes Recovery Act Funding)

Medicaid Cluster

Activities Allowed or Unallowed and Allowable Costs/Costs Principles

Florida Agency for Health Care Administration (FAHCA)

05-1305FL5MAP 2013 and 05-1405FL5MAP 2014

Noncompliance and Significant Deficiency

Questioned Costs – \$73,701.14 (Federal Share \$43,211.83; Federal Grant No. 05-1305FL5MAP, \$9,576.78; Federal Grant No. 05-1405FL5MAP, \$33,635.05)

Report No. 2014-173, Finding No. 2013-050

Medical service claim payments made to providers of Medicaid services were not always paid in accordance with established Medicaid policy and fee schedules. Specifically, some payments were for improper amounts or for unallowable services.

42 CFR 430, Grants to States for Medical Assistance Programs

42 CFR 433, Mechanized Claims Processing and Information Retrieval System

42 CFR 447 Subpart B, Payment Methods: General Provisions

Florida Medicaid State Plan, Supplement 1 to Attachment 4.19-B

Section 409.908(13)(b), Florida Statutes – Medicaid will pay no portion of the Medicare deductibles and coinsurance when payment that Medicare has made for the service equals or exceeds what Medicaid would have paid if it had been the sole payor. The combined payment of Medicare and Medicaid shall not exceed the amount Medicaid would have paid had it been the sole payor. There are exceptions related to end stage renal dialysis center services, emergency transportation services, and portable X-ray services.

Medicaid Provider Coverage and Limitations Handbooks, Provider General Handbook, and Medicaid Fee Schedules.

The FAHCA contracted with a fiscal agent to provide the Florida Medicaid Management Information System (FMMIS) used to process Medicaid claims submitted by providers. Claims totaling approximately \$20.7 billion were processed for Medicaid services during the 2013-14 fiscal year.

We examined a sample of 60 claim payments (40 fee-for-service claims and 20 capitation payments [Managed Care]) paid during the 2013-14 fiscal year. We found that 4 of the 60 (6.7 percent) claims were not paid in the correct amounts or were not reimbursed in accordance with Medicaid policy. Specifically:

- For 2 Physician claims, an Affordable Care Act (ACA) price change was not timely updated in the FMMIS, resulting in an overpayment of \$2.96 and \$3.84.
- ➤ For 1 Nurse Practitioner claim, the FMMIS processed the claim under outdated reimbursement methodology, resulting in an underpayment of \$5.63 to the provider.
- For 1 Physician Medicare crossover claim, a copayment was incorrectly applied, resulting in an underpayment of \$2 to the provider. Medicaid policy exempts recipients who require emergency services from paying a copayment.

We also performed queries of FMMIS data for claims paid during the 2013-14 fiscal year for certain types of Inpatient Hospital services in excess of 45 days,

Prescribed Drug services, and Durable Medical Equipment (DME) services. In addition, we performed queries of FMMIS data for claims paid during the 2013-14 fiscal year for services rendered after a provider's participation termination, and for services rendered subsequent to the recipient's date of death. Total payments for the claims queried totaled \$24,001,199.98 during the 2013-14 fiscal year. Our queries disclosed instances in which payments totaling \$119,538.53 for select service types were not made in accordance with Medicaid policy. Specifically:

- Our queries disclosed that 245 claims totaling \$35,872.57 were paid for services claimed to have been rendered subsequent to the recipient's date of death. Of this amount, the FAHCA's third party administrator had only identified 89 claims totaling \$12,222.49 in overpayments. As of June 30, 2014, \$1,355.33 has been recouped.
- The Durable Medical Equipment (DME) and Medical Supply Services Coverage and Limitations Handbook provides that Medicaid will only reimburse DME, medical supplies, and orthotics and prosthetic devices for Medicaid recipient's residing in non-institutional settings within the community that include the recipient's own home, the recipient's family home, a group home, a custodial care facility, or an assisted living facility. The Medicaid State Plan provides that Medicaid covers the Part B deductible and coinsurance for non-covered Medicaid services only for Qualified Medicare Beneficiaries (QMB) and QMB Plus. Our queries disclosed that 391 DME Medicare crossover claims totaling \$39,177.10 were paid for recipients residing in an institutional setting (i.e., nursing facility and skilled nursing facility) and the recipients were not enrolled as a QMB or QMB Plus.

For the Physician claims, the ACA price changes were effective January 1, 2014, were provided to the FAHCA by the Centers for Medicare and Medicaid Services (CMS) on March 4, 2014. However, FAHCA staff indicated that the price changes were not loaded in the FMMIS until June 27, 2014.

For the Nurse Practitioner claim, FAHCA staff indicated that the current reimbursement methodology had been loaded into the FMMIS; however, the FMMIS continued to apply the outdated reimbursement methodology. The FAHCA is aware of the situation and has taken steps to correct the issue.

For the Physician Medicare crossover claim where a copayment was improperly deducted, the FAHCA is currently researching to determine the cause.

For the claims paid for services that were claimed to have been provided subsequent to the recipient's date of death, no explanation could be provided for why the third party administrator had not identified all the overpayments. For a majority of the claims identified, the recipient's date of death was loaded into the FMMIS on or after the claim payment date.

For the DME Medicare crossover claims paid, edits within the FMMIS were not established to check against place of service restrictions. As a result, the DME claims identified were incorrectly considered to be covered Medicaid services.

Absent appropriate controls, unallowable claims may be processed and claims may be paid in incorrect amounts and not be timely detected by FAHCA personnel.

We recommend that the FAHCA ensure that appropriate electronic and manual controls are in place and operating effectively to ensure that Medicaid claims are accurately and properly processed.

Physician Claims – The initial request for the ACA rate change provided to FAHCA from the Centers for Medicare and Medicaid Services (CMS) on March 4, 2014, was incomplete and required further clarification. Final clarification was received on June 2, 2014. Change Order (CO) #64164 implemented the new ACA rates on July 2, 2014. All Medicaid claims

Cause

Effect

Recommendation

State Agency Response and Corrective Action Plan

reprocessing for the ACA rate change between the dates of January 1, 2014, and July 2, 2014, were identified and processed under CO #64165 which was completed on January 13, 2015.

Nurse Practitioner Claim – CO #59553 was generated to complete the coding for the rate segment update for Child Health Check-Up program (CHCUP) and created a new rate type specific to CHCUP. CO #59553 was implemented on July 24, 2014. Reprocessing of the Nurse Practitioner underpayment was performed under change order #65758 and was completed on November 11, 2014.

Physician Medicare Crossover Claim – CO #73223 was created to exclude the QMB benefit plan from copay processing logic. CO #73223 was implemented on January 13, 2015. CO #74982 is currently in an "open" status and will identify and complete the reprocessing of the claims.

Date of Death Claims - In response to the 245 paid claims for services claimed to have been rendered after the recipient's date of death, the Agency's TPL vendor identifies potential claims for recovery under the date of death project on a monthly basis for institutional and physician claims, while pharmacy claims are analyzed quarterly. The project compares recipient dates of death in FLMMIS to claim dates of service in order to identify overpayments. Once an individual provider's total overpayment amount for all recovery projects exceeds \$750.00, the results are forwarded to the Bureau of Medicaid Program Integrity (MPI) where a tracking match is performed to exclude any providers or claims that may be under MPI review. Upon receipt of the tracking match results, an audit letter is generated. Provider audit letters are mailed monthly.

Regarding the 89 claims that had previously been identified with audit letters mailed to the providers, \$1,805.33 has been recovered and providers are appealing eight (8) claims totaling \$2,515.36. For the remaining 156 claims where audit letters had not been mailed to date, once the claims thresholds are reached and tracking matches have been completed, audit letters will also be mailed to those providers.

DME - It appears as though the referenced DME payments may have not been made in accordance with section 409.908(13), Florida Statutes. The Agency for Health Care Administration will further research and take appropriate action to correct these DME payments, if necessary.

Estimated Corrective Action Date

Physician Claims - Corrected July 2, 2014. Claims reprocessing completed January 13, 2015.

Nurse Practitioner Claim - Corrected July 24, 2014. Claims reprocessing completed November 11, 2014.

Physician Medicare Crossover Claims - Corrected January 13, 2015. Claims reprocessing is currently underway, and expected to be complete by April 30, 2015.

Date of Death Claims - Ongoing process.

DME - To be determined once research is complete.

Agency Contact and Telephone Number

Cheryl Travis (850) 412-3416

Frank Dichio (850) 412-4137

Monty McCulloug (850) 412-4234

U.S. DEPARTMENT OF HEALTH AND HUMAN SERVICES

Finding Number 2014-037

Various (Includes Recovery Act Funding) **CFDA Number**

Various (See Condition) **Program Title**

Compliance Requirement Activities Allowed or Unallowed, Allowable Costs/Cost Principles, Cash

Management, Reporting, and Special Tests and Provisions - ADP Risk Analysis

and System Security Review

State Agency Florida Agency for Health Care Administration (FAHCA)

Federal Grant/Contract Number and Grant Year Finding Type

Various

Significant Deficiency

General computer controls for the Florida Medicaid Management Information System (FMMIS) need improvement.

45 CFR Part 95.621, Subpart F, Automatic Data Processing Equipment and Services - Conditions for Federal Financial Participation (FFP) - As part of complying with this requirement, the State may obtain a Statement on Standards for Attestations Engagement No. 16, Report on Controls at a Service Organization (SSAE 16) Type II report from its service organization.

The FAHCA contracted with HP Enterprise Services (HPES) to serve as the State's Medicaid fiscal agent from July 1, 2008, through June 30, 2018. As part of this contract, the HPES also enrolls providers in the Medicaid Program. Medical service claim payments, and other payments, are processed through FMMIS, which is administered by the HPES. In addition, FMMIS data is used to compile Federal reports and calculate Federal cash draws. Payments are processed through FMMIS for the following major programs:

93.566 - Refugee and Entrant Assistance - State-Administered Programs 93.767 - Children's Health Insurance Program

93.775, 93.777, and 93.778 (Includes Recovery Act Funding) - Medicaid Cluster

Pursuant to the terms of the contract, the HPES obtained an SSAE SOC 1 Type II report and submitted it to the FAHCA. The following HPES control exceptions were noted in the report for the 12 months ended March 31, 2014:

Control	Exception		
Production processing personnel do not initiate claims or have duties as developers and have been limited, to the extent practical, to knowledge of the system necessary to carry out their assigned duties.	27 of 55 software developers had inappropriate update access to production data and programs.		
Separate development and test environments have been implemented to support application and data integrity.	27 of 55 software developers had inappropriate update access to production data and programs.		

Our review of the SSAE 16 SOC 1 Type II report disclosed that the HPES had no mitigating controls in place to ensure no unauthorized or inappropriate changes were made to production data and programs.

On May 23, 2014, FAHCA staff approved a FMMIS change order to create a monitoring report for HPES staff use in determining whether unauthorized or inappropriate changes had been made. This change order was completed on November 7, 2014, and HPES staff started reviewing the monitoring reports on November 10, 2014.

Condition

Finding

Criteria

Cause HPES management stated that there was a business need for the control

exceptions noted in the SSAE 16 SOC 1 Type II report related to inappropriate

access.

Effect Unauthorized or inappropriate changes to FMMIS and FMMIS data could occur

and go undetected.

Recommendation We recommend that the FAHCA ensure the State's Medicaid fiscal agent takes

timely and appropriate corrective action to resolve the deficiencies noted in the

SSAE 16 SOC 1 Type II report.

State Agency Response and Corrective Action Plan

The Agency has reviewed the issues surrounding this finding and concurs with HPES' management that there is a business need for the control exceptions noted in the SSAE 16 SOC 1 Type II report. CO #65277 - 2014 SSAE16 Audit Support was implemented on November 6, 2014, and identifies when authorized software developers switched to an HP Global ID. Daily system activity reports are generated showing the date, time, production system, HP Global ID and developer's name. The daily report is routed to all Technical Leads. All Oracle changes made while under HP Global ID access must be reviewed and verified to be completed. The individual Technical Leads must specify the reason for the HP Global ID access. The daily report and reasons for the HP Global ID access are kept in a log by the Cycle Monitors.

Hardware and Software constraints limit the number of HP Global ID's that can be created within the FL MMIS and therefore these ID's must be "checked out" before a given software developer can gain access to the FL MMIS using the HP

Global ID.

Estimated Corrective Action Date

Completed November 6, 2014

Agency Contact and Telephone Number

Cheryl Travis (850) 412-3416

U.S. DEPARTMENT OF HEALTH AND HUMAN SERVICES

Finding Number 2014-038

CFDA Number 93.566, 93.767, 93.775, 93.777,

and 93.778 (Includes Recovery Act Funding)

Program Title Refugee and Entrant Assistance – State-Administered Programs (REAP),

Allowable Costs/Cost Principles

Children's Health Insurance Program (CHIP), and Medicaid Cluster

Compliance Requirement

State Agency

Federal Grant/Contract Number and Grant Year

Finding Type
Prior Year Finding

Florida Agency for Health Care Administration (FAHCA)

1301FLRCMA 2013, 1401FLRCMA 2014, 05-1305FL5021 2013,

 $05\text{-}1405\text{FL}5021\ 2014,\ 05\text{-}1305\text{FL5MAP}\ 2013,\ and\ 05\text{-}1405\text{FL5MAP}\ 2014$

Noncompliance and Significant Deficiency Report No. 2014-173, Finding No. 2013-051

Finding

The FAHCA continued to record medical assistance related payments to incorrect appropriation categories in the State's accounting records.

Criteria

OMB Circular A-87, Attachment A, Section C – To be allowable under Federal awards, costs must be authorized or not prohibited under State or local laws or regulations.

Section 216.292, Florida Statutes – *Appropriations nontransferable: exceptions.* Funds provided in the General Appropriations Act or as otherwise expressly provided by law shall be expended only for the purpose for which appropriated, except that such moneys may be transferred as provided in this section when it is determined to be in the best interest of the State.

Condition

Using amounts reflected in the Florida Medicaid Management Information System (FMMIS) weekly appropriation report, it was the FAHCA's procedure to record medical assistance related payments in the State's accounting records to a few medical services appropriation categories (service types) that had the largest amounts of budget released. Subsequently, the FAHCA would make journal transfers in the State's accounting records to allocate the payments to the correct appropriation categories. The FAHCA established Other Cost Accumulator codes to ensure payments were recorded to the correct Federal program in the State's accounting records. During the 2013-14 fiscal year, the FAHCA recorded approximately \$22.3 billion to medical services appropriation categories in the State's accounting records.

We reviewed four FMMIS weekly appropriation reports with medical assistance related payments totaling \$1,292,574,668.95 and related transactions in the State's accounting records. We noted that the FAHCA made initial entries to medical services appropriation categories in the State's accounting records which did not always agree with the FMMIS weekly appropriation reports. As a result, while the total amount recorded was accurate, there were inaccuracies across medical services appropriation categories. For example, medical assistance payments made on June 11, 2014, totaling \$326,929,731.41, were recorded to six medical service categories. Subsequently, the FAHCA made journal transfers in the State's accounting records to allocate the payments to the correct appropriation categories. However, the journal transfers did not correct all the inaccuracies as, after the FAHCA made the journal transfers, the amount for Hospital Inpatient Services totaled \$6,001,235.86 rather than \$50,992,399.04, and the total recorded to REAP and CHIP was \$0 and \$279,073.77 rather than \$366,490.87 and \$2,106,579.49, respectively.

Cause

FAHCA procedures provided that medical assistance related payments reflected in the FMMIS weekly appropriation reports were to be recorded in the State's accounting records to only a few appropriation categories and then journal transfers were to be made to move the expenditures to the correct categories. However, the FAHCA made journal transfers in incorrect amounts. Insufficient

budget authority in some medical assistance appropriation categories likely contributed to the condition.

Effect

Failure to correctly record medical assistance related payments in the State's accounting records diminishes the reliability of information relied upon by the Federal and State Governments for the proper administration and funding of programs.

Recommendation

We recommend that the FAHCA strengthen procedures for the accurate recording of medical assistance related payments in the State's accounting records.

State Agency Response and Corrective Action Plan

The FAHCA has taken the following steps to ensure that medical assistance related payments are accurately recorded in the State's accounting records:

- 1. As a result of implementing Statewide Medicaid Managed Care, a budget amendment was submitted and approved on December 10, 2014, to establish new categories, realign budget between existing categories, and delete obsolete categories in order to properly capture expenditures.
- 2. The FAHCA discontinued its practice of recording medical assistance related payments to a few medical services appropriation categories and then journal transferring the expenditures to the correct appropriation categories in accordance with the weekly FMMIS appropriation reports. Effective February 23, 2015, the FAHCA implemented an Electronic Fund Transfer (EFT) process for the payment of the medical assistance related payments. Payments are now recorded in the correct category from the onset if release, budget, and cash are sufficient.
- 3. The FAHCA will submit a budget amendment, at least annually, to realign the Medicaid Services categories to reflect the results of the latest Medicaid Expenditures Social Services Estimating Conference (SSEC).

Estimated Corrective Action Date

February 2015

Agency Contact and Telephone Number

Anita B. Hicks (850) 412-3518

U.S. DEPARTMENT OF HEALTH AND HUMAN SERVICES

Finding Number CFDA Number Program Title

Compliance Requirement

State Agency

Federal Grant/Contract Number and Grant Year

Finding Type

2014-039

93.767, 93.775, 93.777, and 93.778 (Includes Recovery Act Funding)
Children's Health Insurance Program (CHIP) and Medicaid Cluster

Cash Management

Florida Agency for Health Care Administration (FAHCA)

05-1405FLINCT 2014, 05-1305FL5021 2013, and 05-1405FL5MAP 2014

Noncompliance and Significant Deficiency

Finding

The FAHCA did not always limit Federal funds draws to amounts needed for immediate cash needs.

Criteria

31 CFR 205.11(b), What requirements apply to funding techniques? – A State and Federal Program Agency must limit the amount of funds transferred to the minimum required to meet a State's actual and immediate cash needs.

Cash Management Improvement Act (CMIA) Agreement between the State of Florida and the United States Department of the Treasury (Treasury-State Agreement) Section 6.2.4

Condition

During the 2013-14 fiscal year, the FAHCA drew Federal funds totaling approximately \$12.8 billion for the Medicaid Program and CHIP. We sampled 40 draws (35 Medicaid draws and 5 CHIP draws) totaling approximately \$6 billion, including Medicaid ARRA draws totaling approximately \$2.9 million. Our audit tests disclosed that for 1 draw, made for both the Medicaid Program and CHIP and totaling \$1,064,919,100, the FAHCA drew down \$532,459,550 in excess of immediate cash needs. Further analysis of this draw disclosed that the FAHCA double drew \$524,322,236 in Medicaid Non-ARRA funds, \$8,035,314 in CHIP funds, and \$102,000 in Medicaid ARRA (Electronic Health Records) funds.

Cause

Human error likely contributed to the FAHCA double drawing amounts for the Medicaid Program and CHIP.

Effect

The failure to draw correct amounts, and correctly calculate cash draws needed for immediate cash needs, may result in cash draws being made for excess amounts which could affect the State's interest liability.

Recommendation

We recommend that the FAHCA ensure draw amounts are only for immediate cash needs.

State Agency Response and Corrective Action Plan

The overdraw/double draw of funds was caused when a computer program froze in the middle of the transaction. Attempts were made to cancel and resubmit the request; however, the efforts taken inadvertently caused the request to be submitted twice. Staff immediately identified the duplication in the draw request and implemented a plan to offset the overdraw of funds by reducing the draws for two subsequent weeks. In addition, the FAHCA has taken the following steps to ensure that draw amounts are only for the immediate cash needs:

- 1. The draw request responsibility has been reassigned to the Accountant IV from the Revenue Unit Supervisor.
- 2. The Revenue Unit Supervisor performs a secondary review to ensure that the request is entered into the Federal Payment Management System (PMS) and in our State's accounting records accurately. Once approved by the Revenue Unit Supervisor, the entry is then transmitted to the State Treasury.
- 3. The Accountant Supervisor II performs a daily audit of all draw requests entered in PMS and our State's accounting records to ensure that all entries in PMS and our State's accounting records match the backup documentation and that all notifications are transmitted.

Estimated Corrective Action Date

May 2014

Agency Contact and Telephone Number

Anita B. Hicks (850) 412-3518

U.S. DEPARTMENT OF HEALTH AND HUMAN SERVICES

Finding Number CFDA Number Program Title

Compliance Requirement

State Agency

Federal Grant/Contract Number and Grant Year

Finding Type Prior Year Finding 2014-040

93.775, 93.777, and 93.778 (Includes Recovery Act Funding)

Medicaid Cluster

Special Tests and Provisions - Provider Health and Safety Standards

Florida Agency for Health Care Administration (FAHCA)

05-1305FL5MAP 2013 and 05-1405FL5MAP 2014

Noncompliance and Significant Deficiency Report No. 2014-173, Finding No. 2013-055

Finding

Criteria

The FAHCA did not always ensure that facilities receiving Medicaid payments met required health and safety standards.

42 CFR 431.610(b) and (c), Relations with standard-setting and survey agencies

Florida Medicaid State Plan Section 4.11 - Designates the FAHCA as the State agency having the authority to establish and maintain health and non-health related standards for private or public institutions that provide services to Medicaid recipients.

FAHCA Division of Health Quality Assurance Licensure and Certification Standard Operating Procedures, Section 6-7 – Establishes time frames for the completion of Life Safety Surveys. Hospitals, nursing homes, and intermediate care facilities for the developmentally disabled (ICF-DD) are to receive a Life Safety Survey on an annual basis, with a new Life Safety Survey conducted within 9 to 15 months of the exit date of the last survey.

FAHCA Division of Health Quality Assurance Licensure and Certification Standard Operating Procedures, Section 5-6 – Establishes requirements for follow-up surveys. The field office manager or designee shall monitor and schedule follow-up surveys, which are unannounced, to determine if corrective action has been taken on facility deficiencies found and cited during the survey. For certified facilities, the follow-up visits must be conducted no later than 45 days from the date of the survey.

During the 2013-14 fiscal year, Medicaid fee-for-service (FFS) claim payments to hospitals, nursing homes, and ICF-DD, all of which were required to have an annual Life Safety Survey and an annual Health (Standard) Survey, totaled approximately \$8.8 billion. We reviewed FAHCA records for 40 facilities (15 hospitals, 15 nursing homes, and 10 ICF-DD) to determine whether the FAHCA retained documentation evidencing that Life Safety Surveys, Health (Standard) Surveys, and any necessary follow-up surveys were timely

- For 3 hospitals, the FAHCA completed the Life Safety Surveys late, with the completion dates ranging from 19 to 29 months after the previous survey. The FAHCA made Medicaid payments totaling \$8,281,781.20 to these 3 facilities for the period of time during the 2013-14 fiscal year in which these facilities did not have a current Life Safety Survey certification.
- For 20 facilities (6 hospitals, 6 nursing homes, and 8 ICF-DD) the FAHCA could not provide documentation evidencing that the facilities had received a follow-up survey within 45 days of a Life Safety or Health (Standard) survey with cited deficiencies. In 26 instances, the follow-up surveys were completed from 1 to 80 days late (average of 16 days late). The FAHCA made payments totaling \$4,257,005.01 to these facilities for the period of time during the 2013-14 fiscal year in which a follow-up survey was due, but had not been completed.

Condition

conducted. We noted that:

Cause

FAHCA internal controls were not operating effectively to ensure Life Safety Surveys and follow-up surveys were conducted within established time frames. Staffing issues contributed to some Life Safety Surveys not being conducted within established time frames. The FAHCA was in the process of revising their Standard Operating Procedures to allow for follow-up surveys to be conducted within 90 days of surveys with cited deficiencies; however, revisions had not been reviewed and approved for implementation as of June 30, 2014.

Effect

Failure to timely complete the required Life Safety Surveys and the follow-up surveys could allow facilities that do not meet applicable health and safety standards to continue to provide Medicaid services.

Recommendation

We recommend that the FAHCA increase efforts to ensure Life Safety Surveys and the follow-up surveys for Life Safety and Health/Standard Surveys with noted deficiencies are conducted within the established time frames.

State Agency Response and Corrective Action Plan

HQA Bureau of Field Operations continues to ensure Life Safety Code (LSC) surveys are conducted annually, but no later than 15.9 months from the previous annual licensure and/or recertification survey. Also, if it is determined an onsite revisit is necessary, the onsite revisit will be conducted no later than 90 days following the survey for which noncompliance was determined. Revisits can be conducted by desk review; however, the same timeframe of no more than 90 days must be followed. There are times in which exceptions to the revisit timeframes may be appropriate, such as a waiver (which is a process to waive the correction of noncompliance for an established timeframe but no more than one year from the original approval) or if a provider fails to submit a timely plan of correction. The field offices would maintain the documentation in these instances.

In October 2013, the Bureau of Field Operations implemented the timeframes as noted above and incorporated into the Life Safety Code section of the HQA-Licensure and Certification Procedures Manual. Although the entire Licensure and Certification Procedures Manual has not been fully updated and approved, this section has been updated and should be considered the official process for LSC survey completion. This is the timeframe currently followed by HQA's eight field offices.

While reviewing our process for monitoring LSC survey activity, we identified errors in the "Tickler" Report used by the field offices to schedule LSC surveys. Therefore, Field Operations has re-built the reports used for scheduling, monitoring, and tracking the completion of LSC surveys within the established timeframes for both annual and revisit surveys. Additionally, Field Operations has revised the Performance Standards for the Field Office Managers to expand the standard of completion of survey activity to include, specifically, Agency audit reviews, such as Fire Safety surveys, which must be completed within the timeframes noted in audit responses and as mandated in Agency Protocols.

Staff within the Bureau's Survey and Certification Support Branch (SCSB) continue to monitor compliance. The specific staff within SCSB who are responsible for tracking timely survey completion conduct monthly conference calls with the Field Office Manager and Field Office Scheduler. The purpose of these calls is to discuss the specific offices' survey activity to ensure that not only LSC surveys are conducted within the established timeframes, but all other state and federal survey activies are conducted within the required timeframes as mandated by the federal government through the Mission and Priority Document and/or State statues or rules. Performance Standards for these Quality Assurance staff will also include specific reference to monitoring survey activity related to audit responses in addition to other mandated workload.

Estimated Corrective Action Date

Ongoing

Agency Contact and Telephone Number

Kimberly Smoak (850) 412-4516

U.S. DEPARTMENT OF HEALTH AND HUMAN SERVICES

Finding Number 2014-041

CFDA Number 93.775, 93.777, and 93.778 (Includes Recovery Act Funding)

Program Title Medicaid Cluster

Compliance Requirement Special Tests and Provisions – Inpatient Hospital and Long-Term Care Facility

Audits

State Agency

Federal Grant/Contract Number and Grant Year

Finding Type

Prior Year Finding

Florida Agency for Health Care Administration (FAHCA)

05-1305FL5MAP 2013 and 05-1405FL5MAP 2014

Significant Deficiency

Report No. 2014-173, Finding No. 2013-056

Finding

The FAHCA's established policies and procedures did not provide for the timely assignment and issuance of cost report audits of nursing homes or the timely assignment of cost report audits of Intermediate Care Facilities for the Developmentally Disabled (ICF-DD). Additionally, FAHCA had not performed monitoring of the vendor contracted to perform hospital cost report audits.

Criteria

Condition

42 CFR 447.253(g), Audit requirements

Florida's Medicaid Program transitioned to a Statewide Medicaid Managed Care Program (SMMCP) consisting of two different components: the Long-term Care Managed Care Program (LTCMCP), and the Managed Medical Assistance Program (MMAP). The two programs were rolled-out in phases, with the final phase being completed in March 2014, and August 2014, respectively. The LTCMCP includes institutional care, such as nursing facilities. The MMAP is the medical component of the SMMCP and includes, but is not limited to, hospital services. Provider financial and statistical records are a component used in the FAHCA's SMMCP capitation rate calculations for nursing homes and hospitals. Prior to transitioning to the SMMCP, the Medicaid Program was predominantly a fee-for-service (FFS) Program in which services provided in ICF-DD, nursing homes, and hospitals were reimbursed based on an approved cost-based rate derived from provider financial and statistical records.

During the 2013-14 fiscal year, approximately 672 nursing homes and 101 ICF-DD received Medicaid FFS claim payments totaling \$2,907,049,490.02 and \$353,664,683.43, respectively. In addition, approximately 251 hospitals received Medicaid FFS claim payments totaling \$3,141,016,066.25 during the same fiscal year. FFS payments to nursing homes, ICF-DD, and hospitals are to be based on approved cost-based rates or Diagnosis Related Group (DRG) rates. To ensure the accuracy of those rates, periodic audits of the financial and statistical records of providers participating in the Medicaid Program are required. Periodic audits may be in the form of desk audits or field audits.

The FAHCA contracted with certified public accounting (CPA) firms to perform periodic nursing home and ICF-DD cost report audits. The FAHCA selected the cost reports to be audited by the CPA firms and developed nursing home and ICF-DD audit programs to be utilized by the CPA firms when performing cost report audits. It was the FAHCA's procedure to review each CPA-audited cost report and the related CPA working papers prior to issuing the audit report to the provider.

In addition, the FAHCA contracted with a Medicare intermediary from July 1, 2009, through December 31, 2013, and a CPA firm from February 20, 2014, through January 31, 2019, for the audit of hospital cost reports. For completed hospital cost report audits, the FAHCA's monitoring procedure was to select and review a sample of the audit working papers prepared by the Medicare intermediary and the CPA firm.

Our audit procedures disclosed that FAHCA procedures did not ensure the annual selection of a sufficient number of ICF-DD and nursing home cost reports or the timely issuance of nursing home cost report audits. Specifically:

- During the 2013-14 fiscal year, 101 ICF-DD received Medicaid payments and 14 cost reports pertaining to 14 (13.86 percent) of these facilities were selected for an audit or desk audit. At this rate, it would take approximately 7 years for each ICF-DD to receive at least 1 cost report audit or desk audit.
- During the 2013-14 fiscal year, 672 nursing homes received Medicaid payments and 113 cost reports pertaining to 112 (16.67 percent) of these facilities were selected for an audit or desk audit. At this rate, it would take approximately 6 years for each nursing home to receive at least 1 cost report audit or desk audit.
- For the 34 nursing home cost report audits issued during the 2013-14 fiscal year, the average length of time from the cost report fiscal year-end to the issuance of the audit report was approximately 3.5 years. We would consider the issuance of an audit report to be timely and most useful when issued within 2 years after the close of the provider's year-end. The following table shows the fiscal years for each nursing home cost report audit issued during the 2013-14 fiscal year.

Cost Reports With Fiscal Years Ended in the Year	Number of Nursing Home Audits Issued During the 2013-14 Fiscal Year
2007	2
2008	-
2009	2
2010	24
2011	5
2012	1
Total	<u>34</u>

Additionally, the FAHCA had not performed programmatic or administrative monitoring of the Medicare intermediary contracted to perform hospital cost report audits during the 2013-14 fiscal year. The most recent programmatic or administrative monitoring of the Medicare Intermediary occurred in May 2012. The CPA firm contracted to perform the hospital cost report audits beginning in February 2014 had not yet completed an audit as of June 30, 2014.

FAHCA procedures did not provide for the selection of an adequate number of cost reports for audit or the timely issuance of cost report audits. The FAHCA's review of the CPA working papers supporting each audit and preparation for cost report audit appeals may have hindered the timely issuance of audit reports. FAHCA staff did not adhere to contract monitoring procedures. The FAHCA contract manager indicated that contract monitoring of the Medicare intermediary did not occur because the contract manager's staff were not CPAs and the contract manager did not have the authority to require one of the CPAs employed by the FAHCA to perform a review of the Medicare intermediary's working papers.

The failure to select cost reports for audit and to timely review and issue audits reduces the effectiveness of FAHCA efforts to ensure that nursing homes and ICF-DD are reimbursed at appropriate rates and also limits the FAHCA's ability to timely apply rate adjustments, if necessary. Furthermore, untimely monitoring of a contractor's performance increases the risk that contractual noncompliance or performance issues may occur and not be timely detected by the FAHCA.

We recommend that the FAHCA enhance policies and procedures to specify an adequate number of cost reports to be audited annually, as well as to address the timely issuance of cost report audits. We also recommend that the FAHCA

Cause

Effect

Recommendation

ensure that the performance of the hospital cost report auditor be timely monitored.

State Agency Response and Corrective Action Plan

According to the Florida Title XIX Long-term Care Reimbursement Plan, Section I., cost reports are to be submitted to the Agency by the cost report due date, which is five months after the fiscal year end of the cost report. To be considered timely for rate setting purposes, a cost report must be received by April 30th. A cost report with a fiscal year end of September 30th is not due until February of the following calendar year, and is not late for rate setting purposes until April 30th of that year. By the time the cost report is received by the Agency, it has been over seven months since the cost report fiscal year end. After the cost report is received, it is reviewed for rate setting acceptance before the audit review can begin. Currently, the Audit Services unit is attempting to select cost reports for audit within two years of the fiscal year end in order to expedite the audit process.

Several steps have been taken by the Agency to shorten the timeline associated with cost report audits. The Agency has revised the Long Term-care Reimbursement Plan to begin sanctioning providers for failure to submit timely cost reports. Effective July 1, 2014 providers are subject to sanctions for cost reports not submitted within 60 days after the cost report due date. A cost report with a fiscal year end of June 30th is due to the Agency by November 30th, and if not received by January 29th the provider would be subject to sanctions. This should have the desired effect of causing cost reports to be submitted more timely, allowing the audit process to begin sooner. The Audit Services unit also cleared a backlog of 400 audits during calendar year 2014 which should free resources to work towards completing current period audits more timely. The Agency also contracted with the Office of the Attorney General to assist in closing the backlog of audit appeals. The Office of the Attorney General began working on audit appeals in October 2013. Again, cleaning up this backlog should free resources to work on current period audits. Going forward, the Audit Services unit will attempt to identify cost reports to audit and assign them in a more timely fashion, and in accordance with State and Federal guidelines.

Hospital Audits

The current policies and procedures that are in place do provide for an adequate number of cost reports to be audited annually. The cost report is a combination of Medicare Title XVIII & V and Medicaid Title XIX. The Medicaid portion of the audit process cannot begin until the audit is completed for the Medicare program. The completion of the Medicare audit may take more than a year depending on the scope of the audit. In addition, the scope of the Medicaid audit may take a year or longer to finalize. At the beginning of each federal fiscal year, the Agency and the Medicaid contractor perform a reconciliation of pending audits to ensure audits are completed within a reasonable timeframe. Also, there are legislative budget restraints which only allow for a certain number of audit hours to be performed each state fiscal year.

The Agency's current contract with a CPA vendor to perform the hospitals audits, effective January 2014, calls for a monthly status report of all examinations that are current and ongoing. The Agency has weekly status update calls with the vendor in which an agenda and the previous weekly meeting minutes are provided.

Estimated Corrective Action Date

Agency Contact and Telephone Number

July 1, 2015

Tom Parker (850) 412-4110 Rydell Samuel (850) 412-4093

THIS PAGE INTENTIONALLY LEFT BLANK.

U.S. DEPARTMENT OF HOMELAND SECURITY

Finding Number CFDA Number

2014-042

97.036 and 97.039

Program Title Disaster Grants – Public Assistance (Presidentially Declared Disasters)

Hazard Mitigation Grant Program (HMGP)

Compliance Requirement

Activities Allowed or Unallowed; Allowable Costs/Cost Principles; Matching,

Level of Effort, Earmarking; and Subrecipient Monitoring

Florida Division of Emergency Management (FDEM)

State Agency
Federal Grant/Contract

Various

Number and Grant Year Finding Type

Significant Deficiency

Finding

The FDEM did not always maintain documentation to ensure that access to the FloridaPA.org and the Mitigation.org applications was accessible only to authorized users.

authorized users.

Criteria

Information Technology (IT) Best Practices

Access Controls: Management should implement and document procedures that provide access control based on an individual's demonstrated need to view, add, modify, or delete data. The risk of inappropriate or unnecessary access to information can be reduced through the use of security controls to ensure that systems are accessible only to authorized users and for authorized uses. Effective access authorization practices include, among other things, the use of access authorization forms to document the user access privileges that management has authorized.

Condition

FloridaPA.org is a Web-based portal used by the FDEM to support the Disaster Grants Program. FloridaPA.org centralizes Program information which can be accessed by the FDEM, its subrecipients, and the Federal Emergency Management Agency. Subrecipient requests for payment and quarterly status reports are submitted, processed, and approved in FloridaPA.org. During the 2013-14 fiscal year, the FDEM used the FloridaPA.org application to process and approve Disaster Grants payments totaling \$49,997,272.

The FDEM uses Mitigation.org to manage HMGP projects. During the 2013-14 fiscal year, the FDEM used the Mitigation.org application to process and approve HGMP subrecipient payments totaling \$49,737,681.

The FDEM utilized Help Desk tickets or e-mail correspondence from the applicable supervisor to the Division's Information Security Manager to document user access requests and authorizations for the FloridaPA.org and the Mitigation.org applications. However, this documentation was not always maintained. Our review of 17 user accounts (12 for the FloridaPA.org and 5 for the Mitigation.org applications) disclosed that documentation authorizing access was not available for 9 of the 12 FloridaPA.org users or the 5 Mitigation.org users.

Cause

FDEM procedures did not require the maintenance of access authorization documentation for FloridaPA.org and Mitigation.org application users.

Effect

Absent established and properly implemented procedures requiring appropriate user access authorization documentation be prepared and maintained, the FDEM cannot demonstrate that access was appropriately limited to authorized users for authorized purposes.

Recommendation

We recommend that the FDEM establish procedures addressing the preparation and maintenance of user access authorization documentation and that such procedures be properly implemented to ensure that IT applications are accessible only to authorized users and for authorized purposes.

State Agency Response and Corrective Action Plan

FDEM has implemented procedures for access to all IT systems to ensure that access requests are properly documented and that such documentation is maintained. Email requests are no longer accepted for access to any FDEM system.

For systems with users external to FDEM, such as FloridaPA.org, requests for access or changes to access must come via a Helpdesk ticket submitted by an FDEM Public Assistance account manager. Once access has been granted, the account managers are responsible for the periodic review of their accounts and requesting any necessary changes. These requests are searchable and are maintained with no current archival expiration.

For systems with users that are only internal to FDEM, such as Mitigation.org, requests are submitted via a Helpdesk ticket as above, but are then also documented on an IT Resource Request form signed by both the supervisor of the individual requesting access and the system owner of the system to which the access is requested. Like the Helpdesk requests, these hard-copy forms are maintained with no current archival expiration. They are on file for each DEM staff member granted access, and are reviewed anytime there is a position or status change for that individual.

Estimated Corrective Action Date

June 30, 2015

Agency Contact and Telephone Number

Kevin Smith (850) 922-2289

U.S. DEPARTMENT OF HOMELAND SECURITY

Finding Number 2014-043

CFDA Number 97.036, 97.039, and 97.067

Disaster Grants – Public Assistance (Presidentially Declared Disasters) Program Title

> **Hazard Mitigation Grant Program (HMGP) Homeland Security Grant Program (HSGP)**

Compliance Requirement

State Agency

Reporting

Florida Division of Emergency Management (FDEM) Federal Grant/Contract FEMA-4068-DR 2012, FEMA-4084-DR-FL 2012, FEMA-4138-DR 2013,

EMW-2011-SS-00067-S01, EMW-2012-SS-00109-S01, **Number and Grant Year**

EMW-2013-SS-00088-S01

Finding Type

Prior Year Finding

Noncompliance

Report No. 2014-173, Finding No. 2013-058

Finding The FDEM did not report applicable Disaster Grants – Public Assistance (Public

Assistance) Program, HMGP, and HSGP subaward data in the Federal Funding Accountability and Transparency Act (FFATA) Subaward Reporting System

(FSRS) pursuant to Federal regulations.

2 CFR 170 Reporting Subaward and Executive Compensation Information

Condition

FFATA regulations required the FDEM, as a recipient, to report in the FSRS key data elements regarding its subawards. The FSRS is a reporting tool used to capture and report subaward and executive compensation data and make it available to the public via a single, searchable Web site. FFATA reporting is required for grants or cooperative agreements exceeding \$25,000, effective on or after October 1, 2010, and made with a new Federal Assistance Identification Number on or after that date. Pursuant to Federal regulations, the FDEM should have reported, by the end of the month following the month in which the obligation was made, the key data elements for such grants. During the period July 1, 2013, through June 30, 2014, the FDEM made 302 subawards totaling \$63,295,323.28, for which FFATA reporting was required. However, the FDEM did not report in the FSRS data for any of these subawards. Specifically, we noted that:

- The FDEM did not report in the FSRS 215 subawards totaling \$39,318,240.28 made directly to other entities for the Public Assistance Program, 19 subawards totaling \$3,721,719 made directly to other entities for the HMGP, and 63 subawards totaling \$19,949,656 made directly to other entities for the HSGP.
- The FDEM transferred HSGP funds totaling \$305,708 to the Florida Department of Financial Services (FDFS) and the FDFS used the funds to make 5 subawards to other entities.

FDEM staff indicated that, due to staffing issues and workload, the subaward data could not be uploaded to the FSRS.

Applicable Public Assistance Program, HMGP, and HSGP subaward data was not reported in the FSRS as required by FFATA.

We recommend that the FDEM ensure that all data elements are properly and

timely reported in the FSRS for subawards made from applicable grants.

The workload issue has been resolved and the programs addressed in this audit have been entered into FFATA. As stated previously. DEM continues to work with our program areas and the FFATA helpdesk to address any issues to ensure compliance with this requirement.

Criteria

Cause

Effect

Recommendation

State Agency Response and **Corrective Action Plan**

We currently have 7 grant programs that Federal Award Identification Numbers have not been loaded in FSRS and therefore are not available for entry in FFATA. We have reported this information to the FFATA helpdesk and, based on their reply, we are reaching out to our federal contacts to resolve this issue.

Estimated Corrective Action Date

June 30, 2015

Agency Contact and Telephone Number

Cherie Milligan (850) 413-9942

U.S. DEPARTMENT OF HOMELAND SECURITY

Finding Number 2014-044 CFDA Number 97.036

Program Title Disaster Grants – Public Assistance (Presidentially Declared Disasters)

Compliance Requirement Reporting

State Agency Florida Division of Emergency Management (FDEM)

Federal Grant/Contract FEMA-1306-DR-FL 1999, FEMA-1481-DR-FL 2003, FEMA-1679-DR-FL 2007, FEMA-3293-EM-FL 2008, FEMA-1840-DR-FL 2009, FEMA-4138-DR-FL 2013

Finding Type Noncompliance and Significant Deficiency

Finding FDEM procedures were not sufficient to ensure that the Federal Financial

Reports (FFRs) were properly completed. As a result, the FDEM submitted

FFRs during the 2013-14 fiscal year that may have been inaccurate.

Criteria The Federal Emergency Management Agency (FEMA) requires recipients to

quarterly report Federal cash receipts and disbursements, Federal expenditures and unobligated balances, and recipient share (matching and cost sharing

provided by the State).

ConditionThe FDEM submitted 86 quarterly FFRs related to 22 grants during the 2013-14 fiscal year. We reviewed 9 of these FFRs related to 9 grants and noted

differences between the FDEM's records and the amounts reported, as shown in

the table below.

Line Item	Grant Number	Quarter Ended	Amount per FFR	Amount per FDEM Records	Difference	Percent Difference		
Line 10i – Total Recipient Share Required								
	1840	03/31/2014	\$ 2,028,918.41	\$ 1,825,758.41	\$(203,160.00)	11.1%		
	3293	12/31/2013	369,080.51	321,562.51	(47,518.00)	14.8%		
	4138	12/31/2013	12,492,734.63	12,305,316.63	(187,418.00)	1.5%		
Line 10j – Recipient Share of Expenditures								
	1306	06/30/2013	\$37,862,847.94	\$35,011,518.10	\$(2,851,329.84)	8.1%		
	1481	09/30/2013	3,349,600.05	3,741,596.25	391,996.20	10.5%		

Cause While the FDEM had procedures in place related to the completion of the FFRs,

the procedures were not sufficiently detailed regarding the calculation of recipient

share amounts.

Effect The FDEM may have submitted inaccurate data to FEMA.

Recommendation We recommend that the FDEM update procedures to ensure the amounts

reported on the quarterly FFRs are accurate.

State Agency Response and The Finance Office within the FDEM has changed its process to no longer

calculate the required state match for disaster related grant programs. This amount will now be provided to the Finance Office from the various program offices. The amount received will then be recorded on the Federal Financial

Report submitted to the federal grantor.

Estimated Corrective Action Date

Corrective Action Plan

April 1, 2015

Agency Contact and Karen Peyton
Telephone Number (850) 922-1646

U.S. DEPARTMENT OF HOMELAND SECURITY

Finding Number CFDA Number Program Title

FDA Number 97.06

Compliance Requirement

State Agency

Federal Grant/Contract Number and Grant Year

Finding Type

2014-045 97.067

Homeland Security Grant Program (HSGP)

Activities Allowed or Unallowed and Allowable Costs/Cost Principles

Florida Division of Emergency Management (FDEM)

2010-SS-T0-0092 2010, EMW-2011-SS-00067 2011

Opinion Qualification, Material Noncompliance, Material Weakness Questioned Costs – \$192,207.83 (Federal Grant Nos. 2010-SS-T0-0092

\$17,698.46 and EMW-2011-SS-00067 \$174,509.37)

Finding

The FDEM did not always require adequate documentation be submitted by subgrantees to substantiate amounts requested for reimbursement. Additionally, one subgrantee was reimbursed for payments for unused leave charged directly to the Program, contrary to Federal regulations.

Criteria

OMB Circular A-87, Attachment A, Section C.1.j., *Basic Guidelines*OMB Circular A-87, Attachment B, Section 8.d., *Fringe Benefits*

Condition

During the 2013-14 fiscal year, approximately \$58.1 million in HSGP funds was expended by ten State agencies. We tested 55 expenditures totaling \$6,193,644.32 at three State agencies, including 34 subgrantee payments totaling \$5,635,200.22 made by the FDEM. Our review disclosed that the FDEM made 5 payments (for five different subgrantees) totaling \$1,975,581.26 for which available documentation did not adequately support amounts paid for fringe benefits and other costs totaling \$192,207.83. Specifically:

- ➤ For 3 subgrantee payments totaling \$209,798.60, the FDEM was unable to provide documentation, such as vendor invoices and conference sign-in sheets, to support amounts totaling \$174,397.19 requested for reimbursement and subsequently paid by the FDEM. These three payments were for exercise, planning, and equipment expenses.
- ➤ The FDEM made a payment totaling \$1,761,074.44, which included costs totaling \$17,698.46 for unused leave directly charged to the Program. Costs associated with unused leave are allowable only if allocated as an administrative expense to all activities.
- ➤ The FDEM made a payment totaling \$4,708.22 for equipment expenses that exceeded the approved budgeted amount by \$112.18.

Cause

FDEM staff did not adequately review documentation submitted by subgrantees with requests for reimbursement prior to approving payments.

Effect

Absent adequate documentation and a proper review of the documentation, the FDEM cannot ensure that amounts paid to subgrantees are allowable, reasonable, and comply with Federal regulations.

Recommendation

We recommend that the FDEM ensure subgrantee requests for reimbursement are adequately supported and that amounts are paid in accordance with OMB Circular A-87.

State Agency Response and Corrective Action Plan

Domestic Security Grant staff have been instructed to properly review grant files to ensure reimbursements are adequately supported and amounts paid are in accordance with OMB Circular A-87 and other related guidance documents. For the next 90 days programmatic staff will sample files to ensure expenditures are supported with appropriate source documentation (e.g. copies of invoices, timesheets, sign-in sheets, etc.). Upon completion of the sample period, FDEM Office of Domestic Security Sub-Recipient Grant Handbook will be updated as

appropriate and staff/sub-recipients will follow procedures outlined in this

document.

Estimated Corrective Action Date

June 30, 2015

Agency Contact and Telephone Number

Linda McWhorter (850) 413-9899

U.S. DEPARTMENT OF HOMELAND SECURITY

Finding Number 2014-046 CFDA Number 97.067

Program Title Homeland Security Grant Program (HSGP)

Compliance Requirement

State Agency
Federal Grant/Contract

Federal Grant/Contract Number and Grant Year Finding Type

EMW-2011-SS-00067 2011; EMW-2012-SS-00109 2012

Florida Department of Financial Services (FDFS)

Activities Allowed or Unallowed and Allowable Costs/Cost Principles

Noncompliance and Significant Deficiency

Questioned Costs - \$745.20

Finding The FDFS paid amounts to a subgrantee in excess of the documented costs.

The FDFS also made payments to another subgrantee for expenditures incurred

prior to the execution of the contract.

Criteria 44 CFR 13.22 Limitation on use of funds

OMB Circular A-87 - Attachment A, Section C.1.j, Factors affecting Allowability

of Costs

Condition During the 2013-14 fiscal year, the FDFS, Division of State Fire Marshal,

expended HSGP funds totaling \$2,630,213.78, including payments totaling \$2,352,690.32 made to subgrantees. Our test of 15 payments totaling \$291,216.41, disclosed that overpayments totaling \$251.35 were made to subgrantees due to errors in training cost calculations. We also noted that the FDFS reimbursed a subgrantee \$493.85 for expenditures incurred 1 to 3 months

prior to the start of the contract period.

Cause FDFS staff indicated that the overpayments related to training costs resulted from

clerical errors where incorrect hourly rates were used on the subgrantee reimbursement requests provided to the FDFS. For the expenditures incurred outside the contract period, the subgrantee's 2011 grant balance was insufficient to cover the costs of all the items purchased, so the subgrantee requested reimbursement from the 2012 grant. However, the contract for the 2012 grant

was executed after the dates the expenditures were incurred.

Effect Undocumented costs and costs incurred prior to the contract period may be

subject to disallowance by the USDHS.

Recommendation We recommend that the FDFS ensure subgrantee requests for reimbursement

are made in accordance with OMB Circular A-87. We also recommend that the FDFS only reimburse expenditures incurred during the applicable contract

period.

State Agency Response and

Corrective Action Plan proces

Concur. The two exceptions were rare oversights that occurred during the processing of numerous voluminous reimbursement packages. The FDFS requested refunds from the subrecipients and received a refund of \$251.35 from one subrecipient. The second refund of \$493.85 has been issued by the subrecipient and is in transit to FDFS. The FDFS will reimburse DEM for the

questioned costs.

Estimated Corrective Action Date

March 1, 2015

Agency Contact and Telephone Number

John P. Kohnke, Domestic Security Coordinator, Division of State Fire Marshal

(850) 413-3611

U.S. DEPARTMENT OF HOMELAND SECURITY

Finding Number 2014-047 **CFDA Number** 97.067

Program Title Homeland Security Grant Program (HSGP)

Compliance Requirement

Matching, Level of Effort, Earmarking **State Agency** Florida Division of Emergency Management (FDEM)

Federal Grant/Contract

Number and Grant Year

2009-SS-T9-0081 2009

Finding Type

Noncompliance

Questioned Costs - \$66,660.32

The FDEM did not effectively ensure that no more than 3 percent of funds **Finding**

awarded were used for management and administrative purposes associated

with the HSGP award.

Criteria 6 USC 609 (a)(11) Use of funds - The Administrator shall permit the recipient of

> a grant under section 604 or 605 of this title to use grant funds to achieve target capabilities related to preventing, preparing for, protecting against, and responding to acts of terrorism, consistent with a State homeland security plan and relevant local, tribal, and regional homeland security plans, through paying expenses directly related to administration of the grant, except that such

expenses may not exceed 3 percent of the amount of the grant.

Condition The USDHS awarded the FDEM \$72,345,392 for the 2009 Federal fiscal year, of

which no more than 3 percent (or \$2,170,364.76) was to be used for management and administrative (M&A) purposes associated with the HSGP However, the FDEM expended \$2,237,022.08 for M&A costs, or

\$66,660.32 more than the 3 percent allowed.

Cause FDEM management indicated that the M&A costs exceeded the amount allowed

due to a lack of communication within FDEM when reassigning M&A costs.

Effect The FDEM exceeded the maximum costs allowed for M&A for the 2009 Federal

grant.

We recommend that the FDEM strengthen communication to ensure that HSGP Recommendation

M&A costs do not exceed the amount allowed.

State Agency Response and

Corrective Action Plan

Domestic Security Financial Manager and Preparedness Bureau Chief are working more closely with the Finance Bureau to ensure we have a better flow of communications to ensure timely resolution of issues associated with the HSGP

program. Budget meetings will be set quarterly to ensure compliance with grant

guidance.

Estimated Corrective

Action Date

May 31, 2015

Agency Contact and Linda McWhorter

Telephone Number (850) 413-9899

THIS PAGE INTENTIONALLY LEFT BLANK.

U.S. DEPARTMENT OF EDUCATION

Finding Number 2014-048 CFDA Number Various

Program Title Student Financial Assistance (SFA) Cluster Compliance Requirement Allowable Costs/Cost Principles and Eligibility

State Educational Agency Various

Finding Type Significant Deficiency

Prior Year Finding Report No. 2014-173, Finding No. 2013-059

Finding Certain access controls protecting the institution's information technology (IT)

resources needed improvement.

Criteria IT Industry Standards: General Controls

IT Governance Institute Control Objectives for Information and related Technology (COBIT):

ecinology (COBIT).

DSS5.04 Manage user identity and logical access – Ensure that all users have information access rights in accordance with their business requirements.

ΛΡΩ11 Ω2 Det

APO11.02 Define and manage quality standards, practices, and procedures – Identify and maintain requirements, standards, procedures, and practices for

key processes.

Effective access controls over IT resources provide safeguards to assist in the prevention or detection of errors or misappropriations. Effective access controls provide employees access to IT resources based on an employee's demonstrated need to view, change, or delete data and restrict employees from performing incompatible functions or functions outside of their area of responsibility.

Condition Our audit testing of selected access privileges to the financial aid system

disclosed certain institution employees had access privileges that were inappropriate and unnecessary, and that permitted the employees to perform

incompatible functions.

Cause The institution may not have properly separated access responsibilities and, as a

result, inappropriate or unnecessary user access may have been granted.

Effect While our tests did not disclose any instances of errors or fraud, inappropriate or

unnecessary access privileges increase the risk of unauthorized disclosure,

modification, or destruction of institution data and IT resources.

Recommendation The institution should ensure that assigned access privileges significant to

determining eligibility for awarding and disbursing student financial aid enforce an appropriate separation of incompatible duties and restrict employees to only those

functions necessary for their assigned job responsibilities.

Florida Atlantic University

FAU Response and Corrective Action Plan

Access campus-wide was restricted and corrected as indicated during the audit.

Estimated Corrective Action Date

December 2014

FAU Contact and Telephone Number

Stacey Semmel, Associate Vice President for Financial Affairs and University Budget Director

(561) 297-3102

Florida State University

FSU Response and Corrective Action Plan

FSU Office of Financial Aid (OFA) evaluated all employees who had access to student data both to their internal Campus Solutions system as well as the Federal Central Processing System (CPS). As a result of this immediate review, the access of users (outside of OFA) to CPS was revoked as it was not compatible with their current duties due to the transitioning of these processes to Oracle Campus Solutions (CS). In addition, Information Technology Services (ITS) and OFA have instituted changes in the CS system and assigned roles accordingly for access to SAP status update pages. OFA plans on conducting periodic audits of access to both CPS as well as the internal CS system and having these audits evaluated by a senior management team.

Estimated Corrective Action Date

December 2015

FSU Contact and Telephone Number

Byron Menchion, Senior Director of Enterprise Applications (850) 645-1803

New College of Florida

NCF Response and Corrective Action Plan

The College has taken immediate action to remove access for identified personnel, to establish greater separation of duties and greater limits to access controls for processing and awarding Federal financial aid.

Estimated Corrective Action Date

January 2, 2015 (All access control actions were completed between July and January, with the final corrective action completed January 2, 2015.)

NCF Contact and Telephone Number

Sonia Wu, Associate Dean of Enrollment Services (941) 487-4461

University of North Florida

UNF Response and Corrective Action Plan

A review of the assigned Financial Aid access privileges was performed and access was modified or revoked as deemed necessary for individual assigned job duties. In addition, any non-Financial Aid access privileges assigned to Financial Aid staff has been reviewed and modified or revoked as needed for individual assigned job duties. Additionally, two members of the leadership staff (Director and AD level) review GSASECR for all assigned Financial Aid classes. All Financial Aid objects within the classes as well as the users assigned to them are reviewed for the appropriateness of the access privileges and whether the user's current role justifies the access granted.

Estimated Corrective Action Date

November 19, 2014

UNF Contact and Telephone Number

Anissa J. Agne (904) 620-2681

University of West Florida

UWF Response and Corrective Action Plan

The corrective action plan defined previously for implementation in the new Banner financial aid system is complete except for one element, which is being piloted in the Office of Financial Aid during February - April 2015 and will be put in final process form in May 2015. Details of the corrective action plan are considered sensitive and security-related, but are available for review upon request.

Estimated Corrective Action Date

All items except subpart D of the action plan are corrected as of January 30, 2015. Subpart D will be completed as of June 1, 2015.

UWF Contact and Telephone Number

Michael Dieckmann, Chief Information Officer (850) 474-2558

102

Broward College

BrwC Response and Corrective Action Plan

A review of each employee's access controls to the financial aid system was conducted to ensure that employees can only access IT resources that are necessary to perform their assigned job responsibilities and that the assigned access privileges enforce an appropriate separation of incompatible responsibilities. As a result of this review, appropriate changes to the "write" and "read" access for individual personnel was completed on February 2, 2015.

In the future, personnel access to the financial aid system will be internally audited once each term by the Associate Vice President of Financial Aid and results, which will include a random sample of user transactions that may include overrides, will be reported to the Vice President for Student Affairs and Enrollment Management.

Estimated Corrective Action Date

February 2, 2015

BrwC Contact and Telephone Number

Dr. Marielena DeSanctis (954) 201-7487

Edison State College

ESC Response and Corrective Action Plan

Access privileges for all ESC employees that had access to the Banner Financial Aid module has been reviewed. User access has been modified in accordance with their assigned job responsibilities.

Estimated Corrective Action Date

Completed 11/24/14

ESC Contact and Telephone Number

Catherine A. Morgan, Director Student Financial Aid (239) 433-8047

Florida Gateway College

FGC Response and Corrective Action Plan

IT removed access deemed inappropriate during the audit process. IT is now developing reports to better monitor access privileges and will insure their review is timely by appropriate managers.

Estimated Corrective Action Date

March 1, 2015

FGC Contact and Telephone Number

Mike Davis, CIO (386) 754-4242

Florida State College at Jacksonville

FSCJ Response and Corrective Action Plan

Florida State College at Jacksonville concurs that certain access controls protecting the institution's I.T. resources need improvement within our Financial Aid process. The College is taking corrective action through immediate temporary steps and through a long-term solution.

Access for employees who changed roles in the Financial Aid department have been updated, and a special report has been created to insure future role changes are noted in a timely manner with access updates made as appropriate.

Implementation of the new ERP system will take place in the first quarter of 2016, and the program will allow for a greater granularity of access controls, which should further improve internal controls in Financial Aid.

Estimated Corrective Action Date

Current System - 3/1/15 New ERP System - 4/1/16

FSCJ Contact and Telephone Number

Rod Andrews (904) 632-5903

Gulf Coast State College

GCSC Response and Corrective Action Plan

GCSC will make a number of changes in an attempt to balance FA system security, sufficient job function backup capability, service to students, and cost. The College will adjust certain individuals' ability to make changes on the FAA Access Federal website. In addition, internal system permissions for certain FA staff members will be adjusted. These changes will ensure that no one person has complete access to the Financial Aid processing system. The College will also periodically monitor certain changes to students' financial aid records as a compensating control.

Estimated Corrective Action Date

December 23, 2014

GCSC Contact and Telephone Number

Chris Westlake, Executive Director of Student Financial Services (850) 873-3543

Polk State College

PolkSC Response and Corrective Action Plan

The Director of Student Financial Services will review financial aid security on a monthly basis to ensure that employees can only access IT resources necessary to perform assigned duties. Additionally, activity reports will be reviewed by the Quality Assurance and Compliance Coordinator who will document the review and any follow-up action as needed.

Estimated Corrective Action Date

Corrected

PolkSC Contact and Telephone Number

Marcia M. Conliffe, Director of Student Financial Services (863) 292-3680

Seminole State College

SSC Response and Corrective Action Plan

Student Success Specialists were initially given the same access as Financial Aid Specialists because they were trained by Financial Aid staff and asked to perform tasks associated with this access during the transition to the One Stop model. They no longer are asked to perform those duties. Access to make award and ISIR changes was removed 12/10/2014. We are also in the process of defining a new role which allows view only access to these screens with the exception of the ability to add documents to tracking and comments to 3Cs. This new role will be in place by 5/1/2015.

Estimated Corrective Action Date

5/1/2015

SSC Contact and Telephone Number

Roseann Amato, Director of Student Financial Resources (407) 708-2713

(101) / 00 2/ 10

St. Johns River State College

SJRSC Response and Corrective Action Plan

Access privileges are being reviewed and revised to ensure that the College has the appropriate separation of duties. The College will continue to review and implement separation of incompatible duties and/or compensating controls to assist in the prevention and detection of errors or misappropriations.

Estimated Corrective Action Date

March 1, 2015

SJRSC Contact and Telephone Number

Mike Hawkins, CIO (386) 312-4134

U.S. DEPARTMENT OF EDUCATION

Finding Number 2014-049
CFDA Number Various

Program Title Student Financial Assistance (SFA) Cluster Compliance Requirement Allowable Costs/Cost Principles and Eligibility

State Educational Agency Various

Finding Type Significant Deficiency

Prior Year Finding Report No. 2014-173, Finding No. 2013-060

Finding Certain information technology (IT) monitoring controls protecting the institution's

IT resources needed improvement. We are not disclosing specific details of the deficiencies to avoid the possibility of compromising institution student financial aid system information. However, we have notified appropriate institution

personnel of the deficiencies.

Criteria IT Industry Standards: General Controls

United States Government Accountability Office's Federal Information System

Controls Audit Manual:

DA-1.2 Detective controls are implemented in a manner that effectively supports requirements to identify and react to specific system or user activity

within the data management system and its related components.

Condition Discussed with appropriate institution personnel.

Cause Discussed with appropriate institution personnel.

Effect Without adequate monitoring of the student financial aid system activity, there is

an increased risk that inappropriate or unauthorized changes, should they occur,

may not be detected in a timely manner.

Recommendation The institution should improve its IT monitoring controls related to student financial

aid system activity to ensure the continued confidentiality, integrity, and availability

of institution data and IT resources.

Florida Atlantic University

FAU Response and Corrective Action Plan

There are no findings related to the accuracy of functions performed; however, management recommendations were made to increase quality controls. As a result, the Financial Aid internal controls were enhanced to include once per

month Verification and Satisfactory Academic Progress reviews.

Estimated Corrective Action Date

January 2015

FAU Contact and Telephone Number Tracy L Boulukos, Director of Student Financial Aid

(561) 297-3531

Florida State University

FSU Response and Corrective Action Plan

The Oracle Campus Solutions system is comprised of numerous pages that store specific attributes about a student. These attributes assist staff in determining student eligibility for financial aid, and on occasion these attributes need to be revised based on business processes and/or eligibility requirements. Office of Financial Aid (OFA) is working closely with our technology division, Information Technology Services, to turn on the audit feature on certain key student attributes (data elements) and then create reports that would allow better monitoring. These

reports will be monitored periodically by OFA's senior management audit team.

December 2015

Estimated Corrective Action Date

FSU Contact and Telephone Number

Byron Menchion, Senior Director of Enterprise Applications

(850) 645-1803

New College of Florida

NCF Response and Corrective Action Plan

Adjustments to access and procedures have been completed for appropriate reviews, addressing the recommendations cited in the audit.

Estimated Corrective Action Date

January 2, 2015

NCF Contact and Telephone Number

Sonia Wu, Associate Dean of Enrollment Services (941) 487-4461

University of North Florida

UNF Response and Corrective Action Plan

A plan for monthly reviews of manual processes has been developed and implemented. The individuals reviewing the process do not have update privileges to the objects they are reviewing. Additionally, the previous practice of reviewing SAP appeals and ISIR verifications has been improved and update privileges to pertinent screens for the reviewers has been revoked. This allows for complete independence and impartiality of the reviewer.

Estimated Corrective Action Date

November 19, 2014

UNF Contact and Telephone Number

Anissa J. Agne (904) 620-2681

University of West Florida

UWF Response and Corrective Action Plan

The corrective action plan defined previously for implementation in the new Banner financial aid system is complete as of January 30, 2015. Details of the corrective action plan are considered sensitive and security-related, but are available for review upon request.

Estimated Corrective Action Date

Complete as of January 30, 2015.

UWF Contact and Telephone Number

Michael Dieckmann, Chief Information Officer (850) 474-2558

Broward College

BrwC Response and Corrective Action Plan

A review of each employee's access controls to the financial aid system was conducted to ensure that employees can only access IT resources that are necessary to perform their assigned job responsibilities and that the assigned access privileges enforce an appropriate separation of incompatible responsibilities. As a result of this review, appropriate changes to the "write" and "read" access for individual personnel was completed on February 2, 2015.

In the future, personnel access to the financial aid system will be internally audited once each term by the Associate Vice President of Financial Aid and results, which will include a random sample of user transactions that may include overrides, will be reported to the Vice President for Student Affairs and Enrollment Management.

Estimated Corrective Action Date

February 2, 2015

BrwC Contact and Telephone Number

Dr. Marielena DeSanctis (954) 201-7487

00., =0...

Edison State College

ESC Response and Corrective Action Plan

Reports generated and reviewed daily to reflect any updates to student financial aid records.

Estimated Corrective Action Date

Completed December 2014.

ESC Contact and Telephone Number

Catherine A. Morgan, Director Student Financial Aid

(239) 433-8047

Florida Gateway College

FGC Response and Corrective Action Plan

IT is working with Financial Aid to identify the sensitive transactions that should trigger a logged event in order for the College to monitor for what could be inappropriate changes to data.

Estimated Corrective Action Date

February 1, 2015

FGC Contact and Telephone Number

Mike Davis, CIO (386) 754-4242

Florida State College at Jacksonville

FSCJ Response and Corrective Action Plan

The current Financial Aid system provides a complete audit trail of all transactions and verifications documenting the staff member making each entry. Verifications were completed as required by Federal guidelines. Per auditor recommendation the College will implement monthly reviews of the transaction and verification issues noted by the auditor.

Estimated Corrective Action Date

3/1/15

FSCJ Contact and Telephone Number

Rod Andrews (904) 632-5903

Gulf Coast State College

GCSC Response and Corrective Action Plan

GCSC will make a number of changes in an attempt to balance FA system security, sufficient job function backup capability, service to students, and cost. The College will adjust certain individuals' ability to make changes on the FAA Access Federal website. In addition, internal system permissions for certain FA staff members will be adjusted. These changes will ensure that no one person has complete access to the Financial Aid processing system. The College will also periodically monitor certain changes to students' financial aid records as a compensating control.

Estimated Corrective Action Date

December 23, 2014

GCSC Contact and Telephone Number

Chris Westlake, Executive Director of Student Financial Services (850) 873-3543

(000) 070 00 10

Polk State College

PolkSC Response and Corrective Action Plan

The College's Quality Assurance & Compliance Coordinator will monitor the Financial Aid system activity monthly to protect the institution's financial aid data and IT resources. All review and follow-up action will be thoroughly documented.

Estimated Corrective Action Date

Corrected

PolkSC Contact and Telephone Number

Marcia M. Conliffe, Director of Student Financial Services

(863) 292-3680

Seminole State College

SSC Response and Corrective Action Plan

Seminole State College performs random monitoring of changes made to student records to ensure data integrity. In response to this finding, the College will institute new processes and procedures to monitor the exact categories mentioned in our meeting (SAP, Award, and ISIR Correction changes.) The College will create a report for each category that will run on a weekly basis and identify changes that occurred, who performed the change and when it occurred.

Estimated Corrective Action Date

08/31/2015

SSC Contact and Telephone Number

Roseann Amato, Director of Student Financial Resources

(407) 708-2713

St. Johns River State College

SJRSC Response and Corrective Action Plan

The College has implemented additional security and compensating controls to ensure continued confidentiality, integrity and availability of institution data and IT resources. Specifically an additional compensating control related to verification review is being implemented beginning with the 2014-2015 academic year.

All specific financial aid access issues identified during the audit process are being addressed.

Estimated Corrective Action Date

March 1, 2015

SJRSC Contact and Telephone Number Mike Hawkins, CIO (386) 312-4134

U.S. DEPARTMENT OF EDUCATION

Finding Number CFDA Number Program Title 2014-050

84.007, 84.033, 84.063, and 84.268

Student Financial Assistance (SFA) Cluster

Federal Supplemental Education Opportunity Grant (FSEOG)

Federal Work-Study Program (FWS)
Federal Pell Grant Program (Pell)

Federal Direct Student Loan Program (FDSL)

Compliance Requirement State Educational Entity Finding Type Cash Management – Reconciliations St. Johns River State College (SJRSC)

Noncompliance

Finding

The institution did not always perform the required monthly reconciliations for each Title IV Higher Education Opportunity Act (HEOA) program reported in the Federal G5 payment system (G5) and the Common Origination and Disbursement (COD) system to the institution's accounting records during the 2013-14 fiscal year.

Criteria

34 CFR 668.24(b), Record Retention and Examinations – Fiscal Records

34 CFR 675.19, Fiscal Procedures and Records 34 CFR 676.19, Fiscal Procedures and Records

34 CFR 685.102(b), Definitions

34 CFR 690.81, Fiscal Control and Fund Accounting Procedures

Federal Student Aid Handbook, Volume 4, Chapter 5, Reconciliation

Condition

The Federal Student Aid Handbook provides that each institution should have documented reconciliation procedures that describe who, how, and when reconciliations will be performed and that, at a minimum, Federal student aid financial records should be reconciled monthly to identify and resolve discrepancies to ensure continuing institution compliance. Reconciliations with G5 are required for all HEOA programs and reconciliations with the COD system are required for Pell and FDSL. Our review of institution records disclosed the following:

- ➤ Business Office procedures for the Federal program accounts included periodically reconciling authorized award amounts and revenues drawn through G5 for FSEOG, FWS, Pell, and FDSL, with revenues and expenditures reported in the institution's accounting records. Our review disclosed that while the year-end reconciliation for June 30, 2014, disclosed no unresolved differences or excess cash, reconciliations were prepared for only 5 months during the 2013–14 fiscal year.
- Financial Aid Office procedures included monthly reconciling Pell and FDSL funds disbursed per institution records with the COD system and investigating any significant differences. However, in response to our inquiries, institution personnel indicated that, although reconciliations were documented for Pell, they were not documented for FDSL.

Cause

The institution experienced changes in personnel responsible for performing the required reconciliations during the 2013-14 fiscal year, and as a result, the monthly reconciliations of the Title IV HEOA programs were either not always performed or were not adequately documented.

Effect When monthly reconciliations are not performed, the institution has limited

assurance that information in G5 and COD agrees to its accounting records, and errors or omissions may occur and not be timely detected when reporting

expenditures to or drawing down funds from USED.

RecommendationThe institution should enhance its procedures to ensure that the required reconciliations of its Federal student aid financial records are timely performed

and documented, and that any identified differences are timely resolved.

SJRSC Response and Corrective Action Plan

The College realizes the importance of timely Federal student financial aid program reconciliations, and processes have been changed to perform the required reconciliations for the Federal Supplemental Education Opportunity Grant, Federal Work-Study, Federal Pell Grant Program, and the Federal Direct Student Loan Program on a monthly basis. In addition, documentation from the Common Origination and Disbursement (COD) system has now been incorporated in the reconciliation process to ensure the Business Office has fully

reconciled with the Financial Aid Office.

Estimated Corrective Action Date

1/5/2015

SJRSC Contact and Telephone Number

Dr. Lynn M. Powers, Vice President-Finance and Administration/CFO

(386) 312-4116

U.S. DEPARTMENT OF EDUCATION

Finding Number CFDA Number Program Title 2014-051

84.063 and 84.268

Student Financial Assistance (SFA) Cluster

Federal Pell Grant Program (Pell)

Federal Direct Student Loan Program (FDSL)

Compliance Requirement State Educational Entity

Eligibility

State Educational Entity Finding Type

University of West Florida (UWF)
Noncompliance and Significant Deficiency

Questioned Costs - \$30,071 (\$11,321 Pell, \$4,008 FDSL subsidized, \$14,742

FDSL unsubsidized)

Finding

The institution's procedures were not adequate to ensure that Title IV Higher Education Opportunity Act (HEOA) funds are only disbursed to students who are enrolled in courses that count toward a degree or certificate.

Criteria

34 CFR 668.32(a)(1)(i), Student Eligibility – General

Federal Student Aid Handbook, Volume 1, Student Eligibility

Condition

The Federal Student Aid Handbook provides that if a student is enrolled in courses that do not count toward a degree or certificate, the courses cannot be used to determine enrollment status unless they are eligible remedial courses.

For 1 of the 35 students tested, the institution awarded \$18,145 (\$5,645 Pell, \$4,008 FDSL subsidized, \$8,492 FDSL unsubsidized) in Title IV HEOA funds for a student who had already completed a baccalaureate course of study at the institution, was not enrolled in another eligible program of study, and was therefore not eligible.

For 3 of the 35 students tested, the institution included certain courses in determining the students' enrollment status for eligibility of Title IV HEOA funds that were not required and did not count toward a degree or certificate for the students' program of study. When the ineligible courses were excluded from these students' enrollments, the enrollment status changed from full time to three-quarter time, half time, or less-than-half time, respectively, for Title IV HEOA funds. Because the institution included ineligible courses in determining enrollment status, excess Title IV HEOA funds totaling \$11,926 (\$5,676 Pell, \$6,250 FDSL unsubsidized) were awarded to the 3 students for which they were not eligible.

Subsequent to our inquiry, the institution returned the Title IV HEOA funds to applicable Federal programs.

Cause

The institution did not have adequate controls to identify students enrolled in courses that were not required for the program of study and to adjust the Title IV HEOA awards prior to disbursement.

Effect

In the absence of adequate controls to ensure compliance with Federal regulations, the institution disbursed more Title IV HEOA funds to students than they were entitled of receive.

Recommendation

The institution should enhance its procedures to ensure that Title IV HEOA funds are disbursed to students based on courses that count toward a degree or certificate.

UWF Response and Corrective Action Plan

In the Fall 2014, UWF's Office of Financial Aid implemented a process to review all students with 90 or more earned credit hours and enrolled in a course identified as not applicable to the degree. Courses outside of the degree requirements are captured on the student's degree audit and referred to as fall-through courses. A Tableau report was created utilizing DegreeWorks data to

identify fall-through courses. The report is available and published after each add/drop period. Once generated, academic departments review the report and review the DegreeWorks audit for each student and determined if the courses listed were applicable toward the degree. Upon the review, departments determine if the course can be used as a substitution and fulfill a degree requirement or if the fall-through course is not part of the student degree plan. The Office of Financial Aid adjusts Federal financial aid awards and returns funds to the Department of Education for all courses identified by academic departments as not meeting a degree requirement.

Estimated Corrective Action Date

May 30, 2015

UWF Contact and Telephone Number

Dr. Joffery Gaymon, Assistant Vice President of Enrollment Affairs (850) 474-3386

U.S. DEPARTMENT OF EDUCATION

Finding Number CFDA Number Program Title 2014-052

84.063 and 84.268

Student Financial Assistance (SFA) Cluster

Federal Pell Grant Program (Pell)

Federal Direct Student Loan Program (FDSL)

Compliance Requirement State Educational Entity

Eligibility

St. Johns River State College (SJRSC)
Noncompliance and Significant Deficiency

Questioned Costs - \$15,439 (\$4,939 Pell, \$4,500 FDSL subsidized, \$6,000

FDSL unsubsidized)

Finding

Finding Type

The institution's procedures were not adequate to ensure that Title IV Higher Education Opportunity Act (HEOA) funds are only disbursed to students who are enrolled in courses that count toward a degree or certificate.

Criteria

34 CFR 668.32(a)(1)(i), Student Eligibility - General

Federal Student Aid Handbook, Volume 1, Student Eligibility

Condition

The Federal Student Aid Handbook provides that if a student is enrolled in courses that do not count toward a degree or certificate, the courses cannot be used to determine enrollment status unless they are eligible remedial courses.

For 3 of 25 students tested, the institution, because of oversight, included certain courses in determining the students' enrollment status for eligibility of Title IV HEOA funds that were not required and did not count toward a degree or certificate for the students' program of study. When the ineligible courses are excluded from 2 of these 3 students' enrollments, the enrollment status changes from three-quarter time to half time, and from full time to less-than-half time, respectively, for Title IV HEOA funds.

For the remaining student, institution records indicated that the student's original program of study had been discontinued in a prior fiscal year. Institution personnel advised us that the student met with a campus counselor to change to a new program of study; however, institution records were not updated for the new program of study and documentation of the request to change the program of study was not available.

Because the institution included ineligible courses in determining enrollment status, excess Title IV HEOA funds totaling \$15,439 were disbursed to the 3 students for which they were not eligible.

Cause

The institution did not have adequate controls to detect students enrolled in courses that were not required for the program of study and to adjust the Title IV HEOA awards prior to disbursement.

Effect

In the absence of adequate controls to ensure compliance with Federal Regulations, the institution disbursed more Title IV HEOA funds to students than they were entitled to receive.

Recommendation

The institution should enhance its procedures to ensure that Title IV HEOA funds are disbursed to students based on courses that count toward a degree or certificate. In addition, the institution should return \$15,439 to the applicable Federal programs.

SJRSC Response and Corrective Action Plan

In Fall 2014, the College implemented a manual process to identify all students taking courses outside their program of study that do not count toward their degree or certificate. This process allowed the College to ensure Title IV HEOA funds were only disbursed for eligible coursework. Effective Spring Term 2015, an automated process was developed to ensure students could only register for

courses within their program of study. In cases where students receive an approved override for courses outside their programs, the Financial Aid Office receives a report that now will be used to ensure Title IV funds are not disbursed contrary to Federal Financial Aid regulations. Additionally, during January 2015 the College returned all of the Federal Pell Grant and Federal Direct Loan funds identified in this audit.

Estimated Corrective Action Date

1/16/2015

SJRSC Contact and Telephone Number

Wayne Bodiford, Director, Financial Aid

(386) 312-4041

U.S. DEPARTMENT OF EDUCATION

Finding Number CFDA Number Program Title

2014-053

84.063 and 84.268

Student Financial Assistance (SFA) Cluster

Federal Pell Grant Program (Pell)

Federal Direct Student Loan Program (FDSL)

Compliance Requirement Special Tests and Provisions - Disbursements – Prohibition on Escheating of

Title IV Higher Education Opportunity Act (HEOA) Funds

State Educational Entity Finding Type

Florida State University (FSU)

Noncompliance

Questioned Costs - \$1,832 FDSL unsubsidized

Finding

The institution's procedures were not adequate to ensure the timely return of unclaimed Title IV HEOA funds to applicable Federal programs.

Criteria

34 CFR 668.164(h)(2), Subpart K, Cash Management, Disbursing Funds

According to the United States Department of Education, institutions are prohibited from allowing Title IV HEOA funds to revert (or "escheat") to a third-party, State, or institutional coffers, and institutions must return unclaimed Title IV HEOA funds no later than 240 days after checks containing such funds are written.

Condition

Our review of 33 outstanding student checks containing Title IV HEOA funds disclosed that 23 checks totaling \$56,336 (\$49,864 FDSL unsubsidized, \$2,886 FDSL subsidized, and \$3,586 Pell) were not returned to Federal programs within the 240 days allowed.

- The institution returned 14 checks totaling \$42,095 outstanding 245 to 277 days after the checks were written, which were 5 to 37 days late.
- ➤ The 9 remaining checks totaling \$14,241 were cancelled and reissued to the students from 245 to 348 days after the original checks were written, which was 5 to 108 days after the 240 days allowed. Two of these 9 checks totaling \$1,832 remained outstanding as of January 14, 2015.

Cause

The institution had not implemented adequate procedures to timely return unclaimed Title IV HEOA funds to applicable Federal programs.

Effect

The institution may be allowing Title IV HEOA funds to be used for purposes other than that for which they are intended.

Recommendation

The institution should implement procedures to timely return outstanding checks containing Title IV HEOA funds to applicable Federal programs no later than 240 days after the date the check was written. Additionally, the institution should return \$1,832 to the FDSL program.

FSU Response and Corrective Action Plan

The applicable funds were returned in September 2014. The University implemented a new Student Financial System, which went live for the 2013-14 academic year. Departmental staff were pulled away from their operational responsibilities to assist with the implementation and stabilization of the new System. The University is now in its second year of using the new System, and departmental staff are able to assume their normal operational functions. To help ensure compliance with the Escheatment Rules for Title IV funds, we have shortened our internal timeframe for notifying students of outstanding checks and the returning of funds. Also, we have added an additional layer of supervisory review to insure compliance with our internal processes.

Estimated Corrective Action Date

Currently corrected as of December 2014.

FSU Contact and Telephone Number

John Bembry, Associate Controller, Student Business Services (850) 644-9457

U.S. DEPARTMENT OF EDUCATION

Finding Number CFDA Number 2014-054

84.007, 84.033, 84.063, and 84.268

Program Title Student Financial Assistance (SFA) Cluster

Federal Supplemental Education Opportunity Grants (FSEOG)

Federal Work-Study Program (FWS) Federal Pell Grant Program (Pell)

Federal Direct Student Loan Program (FDSL)

Compliance Requirement State Educational Entity

Special Tests and Provisions – Verification Notifications Seminole State College of Florida (SSC)

Finding Type

Noncompliance and Significant Deficiency

Finding

The institution did not provide the required notification to student applicants when, as the result of the institution's verification of the Free Application for Federal Student Aid (FASFA) information, the applicant's expected family contribution (EFC) changed and resulted in a change in the amount of the applicant's assistance under the Title IV Higher Education Opportunity Act (HEAO) programs.

Criteria

34 CFR 668.53, Policies and Procedures

Condition

The institution's written procedures for verifying an applicant's FASFA information did not include the method by which the institution notifies an applicant of the results of its verification, if, as a result of verification, the applicant's EFC changes and results in a change in the amount of the applicant's Title IV HEOA financial aid award.

Our test of 11 students selected for verification disclosed 4 students whose Title IV HEOA financial aid awards were increased by a total of \$3,873 (Pell) as a result of the institution's verification process, and the institution did not notify the student of the change in the Title IV HEOA financial aid award.

Cause

The institution relied on the students to view their on-line account records for any changes to their Title IV HEOA funds to satisfy the required notification.

Effect

Students may not be aware that their Title IV HEOA funds have been adjusted, thereby impacting their ability to request or reject additional financial aid, if required.

Recommendation

The institution should establish procedures to provide student notifications of award changes to ensure compliance with Federal regulations.

SSC Response and Corrective Action Plan

Since August 2014, the College has been sending messages through a new online Student Message Center accessible via the student portal whenever award changes are made, notifying the students that they should check their portals for the specific changes. Students are also notified of any changes made to their ISIR by the USDOE through email.

Estimated Corrective Action Date

January 2015

SSC Contact and Telephone Number

Roseann Amato, Director of Student Financial Resources

(407) 708-2713

U.S. DEPARTMENT OF EDUCATION

Finding Number 2014-055 **CFDA Number** 84.268

Program Title Student Financial Assistance (SFA) Cluster

Federal Direct Student Loan Program (FDSL)

Special Tests And Provisions – Disbursements - Loan Notifications

Compliance Requirement State Educational Entity

Seminole State College of Florida (SSC) Noncompliance and Significant Deficiency

Finding Type

Finding

The institution did not provide the required notification to FDSL student or parent loan borrowers within 30 days before or 7 days after crediting a student's account with FDSL funds (7 days after if passive confirmation or 30 days after if affirmative confirmation).

Criteria 34 CFR 668.165, Notices and Authorizations

Condition During the Fall 2013 and Spring 2014 terms, 6,930 students received FDSL

funds totaling \$35,502,130; however, the institution did not provide student and parent loan borrowers the required notification in writing of: (1) the date and amount of the disbursement; (2) the recipient's right to cancel all or a portion of the loan or the disbursement; and (3) the procedure and time by which the recipient must notify the institution that he or she wishes to cancel the loan or

disbursement.

The institution relied upon the students to view loan disbursements on-line in the Cause

students' accounts.

Effect Because incurring a loan obligation is a serious responsibility, an FDSL loan

borrower must be given the opportunity to cancel the loan at, or close to, the time the funds are actually disbursed and the debt incurred. Without notification of the right to cancel a loan, there is an increased risk that a borrower may incur

unnecessary debt.

Recommendation The institution should establish procedures to ensure that FDSL student or

parent loan borrowers receive the required notification electronically, or in writing, no earlier than 30 days before and no later than 7 days after crediting a student or parent's account with FDSL funds (7 days after if passive confirmation or

30 days after if affirmative confirmation).

SSC Response and Seminole State College has begun to send these notifications out through our **Corrective Action Plan** new Student Message Center. We are manually notifying parents in the case of

the PLUS loans.

Estimated Corrective Action Date

1/31/2015

SSC Contact and Telephone Number Roseann Amato, Director of Student Financial Resources

(407) 708-2713

U.S. DEPARTMENT OF EDUCATION

Finding Number 2014-056 CFDA Number 84.268

Program Title Student Financial Assistance (SFA) Cluster

Federal Direct Student Loan Program (FDSL)

Special Tests and Provisions - Disbursements - Loan Notifications

Compliance Requirement State Educational Entity

St. Johns River State College (SJRSC)

Finding Type

Noncompliance

Finding The institution did not always document the required notification to FDSL student

or parent loan borrowers within 30 days before or after crediting a student's

account with FDSL funds.

Criteria 34 CFR 668.165, Notices and Authorizations

Condition For 2 of 21 students tested, the required notifications for Fall 2013 FDSL student

loan disbursements posted on September 11, 2013, were not sent to the student borrowers. Subsequent to our inquiries, institution personnel determined there were 39 additional students whose loan disbursements were posted on the same date for which the student or parent loan borrowers were not sent the required notifications. Institution personnel also noted other days in which missed notices

occurred during Fall 2013.

Cause Due to personnel changes, there was an oversight in the loan processing

procedures resulting in the disbursements being made without the required

notifications being sent.

Effect Because incurring a loan obligation is a serious responsibility, an FDSL loan

borrower must be given the opportunity to cancel the loan at, or close to, the time the funds are actually disbursed and the debt incurred. Without notification of the rights to cancel a loan, there is an increased risk that a borrower may incur

unnecessary debt.

Recommendation The institution should enhance its procedures to ensure that FDSL student or

parent loan borrowers receive the required notification electronically or in writing, no earlier than 30 days before and no later than 30 days after crediting a student

or parents' account with FDSL funds.

SJRSC Response and Corrective Action Plan

New personnel have been trained to ensure that notices are sent in a timely

manner and that the procedures are followed.

Estimated Corrective

Action Date

November 18, 2014

SJRSC Contact and

Wayne Bodiford, Director, Financial Aid

Telephone Number (386) 312-4041

U.S. DEPARTMENT OF EDUCATION

Finding Number

CFDA Number 84.007, 84.063, and 84.268

Program Title Student Financial Assistance (SFA) Cluster

2014-057

Federal Supplemental Education Opportunity Grants (FSEOG)

Federal Pell Grant Program (Pell)

Federal Direct Student Loan Program (FDSL) Special Tests and Provisions – Disbursements

Compliance Requirement State Educational Entity

Miami Dade College (MDC)

Finding Type Noncompliance

Finding The institution had not implemented policies and procedures to ensure that

current year Title IV Higher Education Opportunity Act (HEOA) funds used to credit a student's account for prior award year charges did not exceed \$200.

Criteria 34 CFR 668.164(d)(2) Crediting a student's account at the institution – Prior

award year charges

Condition

Our review of disbursements of Title IV HEOA funds to 30 students disclosed

that \$22,403 was used to credit the students' accounts for prior award year charges, \$16,383 of which was greater than the \$200 limitation on prior award year charges provided by Federal regulations. Amounts in excess of the

\$200 limitation ranged from \$153 to \$1,623 for the 30 students.

Cause The institution had not implemented system controls to ensure that prior award

year charges paid with current award year Title IV HEOA funds do not exceed the \$200 limitation. In addition, no alternative procedures such as a review

process to identify overpayments had been implemented.

Effect The institution retained student Title IV HEOA funds to which it was not entitled.

RecommendationThe institution should implement policies and procedures to ensure that prior

award year charges paid with current Title IV HEOA funds do not exceed the \$200 limit. The institution should review disbursements of Title IV HEOA funds to students made during the 2013-14 award year to determine whether additional student accounts were credited with 2013-14 Title IV HEOA funds for prior award

year charges in excess of the \$200 limitation.

MDC Response and The College understands and respects the findings and recommendation of the Corrective Action Plan

Auditors, however it believes that it has followed applicable U.S. Department of

Auditors, however it believes that it has followed applicable U.S. Department of Education regulations as it relates to the matter noted regarding student debt to the College. Since those regulations are often subject to a great deal of interpretation, the College will seek USDOE reaffirmation that its procedures are indeed compliant and will make any necessary adjustments that may be required

from that feedback.

Estimated Corrective Action Date

February 29, 2016

MDC Contact and Telephone Number

E.H. Levering, Senior Vice President - Business Affairs & CFO

(305) 237-2389

U.S. DEPARTMENT OF EDUCATION

Finding Number CFDA Number Program Title 2014-058

84.007, 84.033, 84.063, and 84.268

Student Financial Assistance (SFA) Cluster

Federal Supplemental Education Opportunity Grants (FSEOG)

Federal Work-Study Program (FWS) Federal Pell Grant Program (Pell)

Federal Direct Student Loan Program (FDSL)

Compliance Requirement

Special Tests and Provisions – Return to Title IV Higher Education Opportunity

Act (HEOA) Funds – Official Withdrawals

State Educational Entity

Finding Type

Seminole State College of Florida (SSC) Noncompliance and Significant Deficiency

Questioned Costs - Unknown

Finding

The institution did not determine the correct withdrawal dates for calculating and timely returning Title IV HEOA funds to applicable Federal programs for students who officially withdrew.

Criteria

34 CFR 668.22, Treatment of Title IV funds when a Student Withdraws

Condition

The institution's Board Policy 3.060 Student Attendance Policy and Board Procedure 4.090 Faculty Recording of Student Attendance both state that the institution's instructors are to take attendance and those attendance records are to be maintained by the institution. Further, Federal regulations state that when an institution is required to take attendance, the student's withdrawal date is always the last date of attendance as determined by the institution from its attendance records. However, our review of the institution's procedures indicated the institution incorrectly used the student signature date on the Student Request for Withdrawal form as the withdrawal date for those students who officially withdrew, rather than the student's last day of attendance as required by Federal regulations. For the Fall 2013 and Spring 2014 terms, there were 244 and 298 students, respectively, who officially withdrew from all their classes.

Cause

The institution's procedures were not adequate to ensure that the student's last date of attendance was used to ensure the accurate calculation and timely return of unearned funds.

Effect

When returns are not accurate and timely, the institution retains unearned Title IV HEOA funds that should be returned to applicable Federal programs.

Recommendation

The institution should enhance its procedures to ensure the accurate and timely identification, calculation, and return of unearned Title IV HEOA funds to the applicable Federal programs. Such procedures should include a determination of the student's last day of attendance using the instructor prepared attendance records as required by Board policy. Further, a review of official withdrawals during the 2013-14 fiscal year should be completed and Title IV HEOA funds, as applicable, should be returned to applicable Federal programs.

SSC Response and Corrective Action Plan

Beginning with the Fall 2014 term, when this was discovered, financial aid staff working the R2T4 calculations began to send individual emails to each faculty member for each course that a student was enrolled in to collect the actual LDA in the event of a complete, official withdrawal. A change will be made to the system so that instructors can enter the last date of attendance for any student that officially withdraws.

Estimated Corrective Action Date

09/15/2015

SSC Contact and Telephone Number

Roseann Amato, Director of Student Financial Resources (407) 708-2713

121

U.S. DEPARTMENT OF EDUCATION

Finding Number CFDA Number Program Title

2014-059

84.063 and 84.268

Student Financial Assistance (SFA) Cluster

Federal Pell Grant Program (Pell)

Federal Direct Student Loan Program (FDSL)

Compliance Requirement Special Tests and Prov

Special Tests and Provisions – Return of Title IV Higher Education Opportunity

Act (HEOA) Funds – Unofficial Withdrawals

State Educational Entity Finding Type

Florida State University (FSU)

Noncompliance and Significant Deficiency

Finding

The institution had not implemented adequate procedures to determine, within 30 days after the end of the payment period, whether Title IV HEOA funds were earned for students who ceased attendance without providing official notification to the institution for their withdrawal. As a result, the institution did not always timely identify, calculate, and return (within 45 days) unearned Title IV HEOA funds to applicable Federal programs for students who unofficially withdrew prior to the 60 percent point of the payment period.

Criteria

34 CFR 668.22, Treatment of Title IV Funds When a Student Withdraws

Condition

For 11 students tested who unofficially withdrew from the institution and received Title IV HEOA funds during the Fall 2013 and Spring 2014 terms, we noted the following:

- ➤ For all 6 students tested who unofficially withdrew during the Fall 2013 term, the institution did not determine the student's withdrawal date within 30 days after the end of the payment period. The determinations were 4 to 300 days late
- ➤ Of the 11 students tested, 2 unofficially withdrew from the institution prior to the 60 percent point of the payment period. For these students, the institution did not return within 45 days unearned Title IV HEOA funds totaling \$5,316 (\$1,076 Pell, \$4,240 FDSL unsubsidized). The funds were returned 38 and 285 days late.

Our further review disclosed that for the Fall 2013 term, the institution did not timely determine the withdrawal date for a total of 265 students that unofficially withdrew.

Cause

Effect

Institution personnel informed us that these errors were primarily due to the implementation of a new financial aid management system as part of an institution-wide move to an integrated student services system.

When returns are not timely, the institution retains unearned Title IV HEOA funds that should have been returned to applicable Federal programs.

Recommendation

The institution should enhance its procedures to ensure the timely identification, calculation, and return of unearned Title IV HEOA funds to applicable Federal programs for students that unofficially withdraw.

FSU Response and Corrective Action Plan

In the Fall of 2013, FSU implemented a new student system – Oracle Campus Solutions. As a result of this transition, there were a number of changes in terms of the process owner (transitioned to the Office of Financial Aid) as well as the process itself. As a result of these changes there was a delay in identifying students for return of Title IV HEOA funds in a timely manner.

This finding has been addressed as follows:

a) Several business processes have been implemented to ensure timely identification, calculation and return of unearned Title IV HEOA funds to applicable Federal programs for students that unofficially withdraw.

These changes include revised scheduling of reports, creation of a dedicated position, and enhanced communication with students.

b) Additional enhancements through technology enabled modifications have been prioritized for implementation.

Estimated Corrective Action Date

December 2015

FSU Contact and Telephone Number

Somnath Chatterjee, Senior Associate Director of Financial Aid

(850) 644-2218

U.S. DEPARTMENT OF EDUCATION

Finding Number 2014-060 CFDA Number 84.268

Program Title Student Financial Assistance (SFA) Cluster Federal Direct Student Loan Program (FDSL)

Compliance Requirement Special Tests and Provisions – Return of Title IV Higher Education Opportunity

Act (HEOA) Funds - Unofficial Withdrawals

State Educational Entity Finding Type

University of South Florida (USF)
Noncompliance and Significant Deficiency
Questioned Costs – \$4,058 FDSL unsubsidized

Finding

Improvements were needed in the institution's procedures for documenting a student's last date of attendance to determine whether a return of Title IV HEOA funds is required for students that receive all failing (F), incomplete (I), unsatisfactory (U), missing grades (M), and withdrawal (W, WC, WF) grades (unofficially withdrew) and did not attend past the 60 percent point of the payment period.

Criteria Condition 34 CFR 668.22, Treatment of Title IV Funds When a Student Withdraws

The institution is not required to take attendance by an outside entity or internal policy. Therefore, the institution uses the midpoint of the semester in calculating the return to Title IV HEOA funds. In addition, the institution's faculty is required to report a last date of attendance when they issue a grade of W, F, U, M or I to determine if the student attended beyond the 60 percent point in the semester. However, the institution did not always maintain documentation evidencing that the date reported by faculty was correct. In some cases, this led to the institution not performing a calculation when required. For 6 of 12 students tested who unofficially withdrew and received Title IV HEOA funds during the 2013-14 fiscal year, the last date of reported attendance was beyond the 60 percent point indicating that no return of Title IV HEOA calculation was required. However, in response to our inquiry, we were provided documentation evidencing that 2 of these 6 students did not attend beyond the 60 percent point for that class and therefore, a calculation of return of Title IV HEOA funds was required.

Subsequent to our inquiry, the institution returned Title IV HEOA funds totaling \$4,058 to the applicable program (85 days after the end of the payment period).

Cause

The institution relied on faculty to provide accurate last dates of attendance to identify students who unofficially withdrew; however, faculty members sometimes entered an incorrect date.

Effect

The institution retained unearned Title IV HEOA funds that should have been returned to the applicable Federal programs.

Recommendation

The institution should enhance its procedures to document the student's last date of attendance to ensure accurate and timely identification, calculation, and return of unearned Title IV HEOA funds to the applicable Federal programs. A review of unofficial withdrawals during the 2013-14 fiscal year should be performed and any additional Title IV HEOA funds should be returned to the Federal programs, as applicable.

USF Response and Corrective Action Plan

The Office of the Registrar is committed to and will complete items 1-4 below:

- 1. Continue outreach to faculty to ensure the Last Date of Class Attendance is properly recorded for institutional record-keeping and auditing purposes.
- 2. Educate faculty on the importance of reporting the last date there was academic activity when submitting grades for students who receive unofficial withdrawal grades, as opposed to merely providing the last date a student attended class or logged in.

3. Implement a change to myUSF e-Grades that allows faculty to clearly indicate when a student "Never Attended" class for Federal financial purposes (i.e. did not engage in any academic activity during the semester).

4. Investigate the future purchase of drop-out detection software to document the date of last academic activity, if cost effective, in the FY 2015-16; this will alleviate the responsibility expected of faculty to report a last attended date for \sim 9,000 students annually.

Estimated Corrective Action Date

April 13, 2015

USF Contact and Telephone Number

Angela Debose, University Registrar (813) 974-3777

U.S. DEPARTMENT OF EDUCATION

Finding Number CFDA Number Program Title

2014-061

84.063 and 84.268

Student Financial Assistance (SFA) Cluster

Federal Pell Grant Program (Pell)

Federal Direct Student Loan Program (FDSL)

Compliance Requirement

Special Tests and Provisions – Return to Title IV Higher Education Opportunity

Act (HEOA) Funds - Unofficial Withdrawals

State Educational Entity Finding Type

Cause

Effect

Seminole State College of Florida (SSC) Noncompliance and Significant Deficiency

Questioned Costs - \$1,477 (\$14 Pell, \$1,463 FDSL unsubsidized)

Finding Improvements were needed in the institution's procedures for documenting a

student's last date of attendance to determine whether a return of Title IV HEOA funds is required for students that received all failing (F), incomplete (I), unsatisfactory (U), and withdraw (W) grades and did not attend past the

60 percent point of the payment period.

Criteria 34 CFR 668.22, Treatment of Title IV Funds When a Student Withdraws

Condition The institution has a policy that requires instructors to take attendance and to report a last date of attendance when they issue a grade of F, I, U, or W to

> determine if the student attended beyond the 60 percent point in the semester. Therefore, the institution uses the student's roster in the Registrar's student

records for calculating the return to Title IV HEOA funds.

For 4 of 26 students tested who unofficially withdrew and received Title IV HEOA funds during the Fall 2013 term, the last day of attendance in the student's roster in the Register's student records did not agree with the last day of attendance in the instructor attendance records. The Registrar records were from 2 to 42 days

after the dates per the instructor attendance records.

As a result, for 3 of these 4 students, an additional \$134 HEOA funds should have been returned to the programs (\$14 Pell, \$120 FDSL unsubsidized). In addition, for 1 student, the institution used a Registrar roster date that was beyond the 60 percent point of the period of enrollment, thereby no return was calculated. By not using the instructor attendance records, \$1,343 of FDSL

unsubsidized was not timely returned to the program.

The institution relied on faculty to provide accurate last dates of attendance to identify student who unofficially withdrew; however, faculty members sometimes

entered an incorrect date.

The institution retained unearned Title IV HEOA funds that should have been

returned to applicable Federal programs.

Recommendation The institution should enhance its procedures to document the student's last date

> of attendance to ensure the accurate and timely identification, calculation, and return of unearned Title IV HEOA funds to applicable Federal programs. Additionally, a review of unofficial withdrawals during the 2013-14 fiscal year should be performed and any additional Title IV HEOA funds returned to Federal

programs, as applicable, including the \$1,477 noted above.

Additional training will be provided to the faculty in the correct way to report SSC Response and **Corrective Action Plan** LDAs. We agree with the findings for 3 of the accounts and have returned the funds to the DOE. In regards to one, however, there was a later LDA of 10/18/13 which could be used, and in doing so, SSC returned \$901 based on this date for that student as well. Staff have begun to gather the necessary information to

> review the 2013-14 Unofficial withdrawals to determine any additional Title IV funds that should be returned to the Federal Programs.

> > 126

Estimated Corrective Action Date

4/15/2015

SSC Contact and Telephone Number

Roseann Amato Director of Student Financial Resources

(407) 708-2713

U.S. DEPARTMENT OF EDUCATION

Finding Number CFDA Number

2014-062

84.007, 84.063, and 84.268

Program Title Student Financial Assistance (SFA) Cluster

Federal Supplemental Education Opportunity Grants (FSEOG)

Federal Pell Grant Program (Pell)

Federal Direct Student Loan Program (FDSL)

Compliance Requirement

Special Tests and Provisions – Return of Title IV Higher Education Opportunity

Act (HEOA) Funds – Nonattendance

State Educational Entity

University of Central Florida (UCF)
Noncompliance

Finding Type
Prior Year Finding

Report No. 2014-173, Finding No. 2013-074

Finding

The institution did not always timely document attendance in at least one class for students who received Title IV HEOA funds and timely return Title IV HEOA funds to applicable Federal programs.

Criteria

34 CFR 668.21, Treatment of Title IV Grant and Loan Funds if the Recipient does not Begin Attendance at the Institution

Condition

In our report No. 2014-173, finding No. 2013-074, we noted that improvements were needed in the institution's procedures for documenting whether a student attended at least one class when they received a W grade. During our current audit, we noted that improvements were made in documenting whether a student attended at least one class when receiving a W grade; however, the return of funds resulting from these procedures were not always timely submitted back to the respective Federal programs. For 3 of 10 students tested who received W grades, additional funds totaling \$5,837 (\$348 FSEOG, \$2,739 Pell, \$2,750 FDSL subsidized) were returned from 89 to 236 days late.

Cause

The instructors could not input into the grade roster whether a student attended at least one class when they received a W grade. Although the institution developed new procedures during the Spring 2014 semester to document attendance, the institution had not fully implemented the new procedures before the end of the 2013-14 fiscal year.

Effect

When returns are not timely, the institution retains unearned Title IV HEOA funds that should be returned to applicable Federal programs.

Recommendation

The institution should continue its efforts to ensure Title IV HEOA funds are returned timely to the applicable Federal programs.

UCF Response and Corrective Action Plan

Student Financial Assistance implemented a Withdrawn Attendance Status page within PeopleSoft that identified students who had withdrawn from a specific course. Faculty members were instructed to review students listed on this page and confirm whether or not the student had or had not begun attendance. This process was implemented during the Spring 2014 semester and was used for the 2013-14 academic year to include Fall 2013. We identified students who had not begun attendance, and we returned the appropriate Federal funding to the Department of Education.

To improve this process, effective for the 2014-15 academic year, faculty members are required to document students' academic activity at the beginning of each course. Federal aid is disbursed based on the number of credit hours in which an academic activity has been confirmed. In order to complete this requirement, faculty members are given 2 options: 1) create an academic activity through Webcourses (Canvas) or 2) take physical attendance. No funds will be distributed without one of these steps being completed and documented.

As a monitoring tool, Student Financial Assistance (along with the Registrar's Office) will run queries to identify sections with no confirmation of an academic activity. Those data are reviewed and sent to departments who in turn contact faculty members to offer additional assistance with completing this Federal requirement. We believe these efforts will reduce the risk of untimely returns.

Estimated Corrective Action Date

As of August 2014, for the 2014-15 academic year, UCF is in compliance with confirming attendance prior to the disbursement of Federal aid. We have also returned all Federal funds to include interest and cost of funding to the Department of Education. A check was mailed to the Department of Education for the interest and cost of funding on January 28, 2015. The amount for the 2013-14 academic year totaled \$3,483.

UCF Contact and Telephone Number

Alicia Keaton, Director of Student Financial Assistance Office of Student Financial Assistance (407) 823-2827

U.S. DEPARTMENT OF EDUCATION

Finding Number 2014-063 CFDA Number 84.268

Program Title Student Financial Assistance (SFA) Cluster

Federal Direct Student Loan Program (FDSL)

Compliance Requirement Special Tests and Provisions – Student Status Changes – National Student Loan

Data System (NSLDS) Roster Files

State Educational Entity Florida State University (FSU)

Finding Type Noncompliance

Prior Year Finding Report No. 2014-173, Finding No. 2013-076

FindingThe institution did not always accurately and timely report enrollment status changes to the NSLDS for FDSL student loan borrowers. Unless the institution

expects to submit its next roster file (enrollment data) to the NSLDS within 60 days, it must notify the NSLDS directly within 30 days of discovering that a student who received an FDSL ceased to be enrolled on at least a half-time

basis.

Criteria 34 CFR 685.309(b)(2), Administrative and Fiscal Control and Fund Accounting for Schools Participating in the Direct Loan Program – Student Status

Confirmation Reports

Condition As similarly noted in report No. 2014-173, finding No. 2013-076, for 8 of 25 FDSL

student loan borrowers tested who withdrew or ceased to be enrolled at least half-time during the 2013-14 fiscal year, the institution did not timely report enrollment status changes to the NSLDS. These 8 students had been academically dismissed during the Spring 2014 term. The institution notified the NSLDS 88 days late for all 8 of the academically dismissed students. In addition, the institution did not accurately report the effective date of the enrollment status changes to the NSLDS for these 8 students. Further review of institution records revealed that the institution did not timely report enrollment status changes to the NSLDS for an additional 204 academically dismissed students from the

Spring 2014 term that were also FDSL student loan borrowers.

Cause

The institution uploads data monthly to the National Student Clearinghouse (NSC) for students who withdraw, and the NSC then provides the FDSL student loan borrower's enrollment status change data to NSLDS. However, for

academically dismissed students (institutionally withdrawn) the institution did not have adequate monitoring procedures to ensure the accurate and timely

reporting of enrollment status changes to the NSLDS.

When the NSLDS is not timely provided with accurate information, the NSLDS may not be aware of when an FDSL student loan borrower ceases at least

half-time enrollment, thereby not timely starting the grace period for repayment of

FDSL student loans, which may result in an increased default rate.

RecommendationThe institution should enhance its procedures to ensure that all enrollment status changes for FDSL student loan borrowers who cease to be enrolled at least

half-time are reported accurately and timely to the NSLDS.

FSU Response and Corrective Action Plan

The Federal regulations specifically define a withdrawal (voluntary or involuntary) as a student who ".....has officially withdrawn from all courses at the school or

any reason did not re-enroll at this school for the next regular (non-summer) term without completing the course of study." Academically dismissed students are students who have completed the term and who may not enroll in a future term without permission of their academic dean. The nature of the finding is that students academically dismissed at the end of the Spring term were not reported

stopped attending all classes at this school but did not officially withdraw, or for

until the Fall enrollment with a status change, typically due to non-enrollment in

the first subsequent "required term." The Federal regulations are specific that Summer is not a required term, and thus the University operated in the belief that it was reporting enrollment status changes for dismissed students in a timely fashion. The previous corrective actions taken last year were deemed insufficient. Extensive discussions with the Clearinghouse on how to modify the University reporting process to address the interpretation of Florida auditors occurred following the audit finding this year. To this end, the University is in the process of creating a completely separate file solely for the purpose of reporting dismissed students, regardless of whether the term is considered a required or non-required term. In addition, the Registrar's Office is investigating the creation of a position specifically charged with monitoring the Clearinghouse reporting efforts.

Estimated Corrective Action Date

May 15, 2015

FSU Contact and Telephone Number

Kimberly A. Barber, Director, Academic & Student Services (850) 644-6127

U.S. DEPARTMENT OF EDUCATION

Finding Number 2014-064 **CFDA Number** 84.268

Program Title Student Financial Assistance (SFA) Cluster Federal Direct Student Loan Program (FDSL)

Compliance Requirement Special Tests and Provisions – Student Status Changes – National Student Loan

Data System (NSLDS) Roster Files

State Educational Entity Pasco-Hernando State College (PHSC)

Finding Type Noncompliance

Prior Year Finding Report No. 2014-173, Finding No. 2013-075

The institution did not always accurately and timely report enrollment status **Finding**

changes to the NSLDS for FDSL student loan borrowers. Unless the institution expects to submit its next roster file (enrollment data) to the NSLDS within 60 days, it must notify the NSLDS directly within 30 days of discovering that a student who received an FDSL loan ceased to be enrolled on at least a half-time

basis.

34 CFR 685.309(b)(2), Administrative and Fiscal Control and Fund Accounting Criteria

for Schools Participating in the Direct Loan Program — Student Status

Confirmation Reports

Condition As similarly noted in report No. 2014-173, finding No. 2013-075, for 5 of 29 FDSL

student loan borrowers tested who withdrew or ceased to be enrolled at least half-time during the 2013-14 fiscal year, the institution did not accurately and timely report enrollment status changes to the NSLDS. Status changes reported

to the NSLDS ranged from 8 to 158 days late.

Cause The institution submitted its roster files to the National Student Loan

Clearinghouse (NSC) and relied on the NSC to transmit student status changes to the NSLDS for FDSL student loan borrowers; however, the institution did not have monitoring procedures in place to ensure that the NSC accurately and

timely submitted student status changes to the NSLDS.

Effect When the NSLDS is not timely notified with accurate information, the NSLDS

may not be aware of when an FDSL student loan borrower ceases at least half-time enrollment, thereby not timely starting the grace period for repayment of

FDSL student loans, which may result in an increased default rate.

The institution should enhance its procedures to ensure that all enrollment status Recommendation

changes for FDSL student loan borrowers who cease to be enrolled at least

half-time are reported accurately and timely to the NSLDS.

PHSC Response and The College accepts the finding and is continuing to implement measures **Corrective Action Plan**

designed to insure timely reporting.

Estimated Corrective June 30, 2015 **Action Date**

PHSC Contact and Kenneth Burdzinski, Vice President of Administration and Finance

Telephone Number (727) 816-3412

U.S. DEPARTMENT OF EDUCATION

Finding Number 2014-065 **CFDA Number** 84.268

Criteria

Program Title Student Financial Assistance (SFA) Cluster

Federal Direct Student Loan Program (FDSL)

Special Tests and Provisions - Student Status Changes - National Student Loan **Compliance Requirement**

Data System (NSLDS) Roster Files

Seminole State College of Florida (SSC) **State Educational Entity**

Finding Type Noncompliance

Finding The institution did not always accurately report enrollment status changes to the

NSLDS for FDSL student loan borrowers. Unless the institution expects to submit its next roster file (enrollment data) to the NSLDS within 60 days, it must notify the NSLDS directly within 30 days of discovering that a student who

received an FDSL ceased to be enrolled on at least a half-time basis.

34 CFR 685.309(b)(2), Administrative and Fiscal Control and Fund Accounting for Schools Participating in the Direct Loan Program - Student Status

Confirmation Reports

Condition For 9 of the 16 FDSL student loan borrowers tested who withdrew or ceased to be enrolled at least half-time during the Fall 2013 term, the institution did not

accurately report the effective date of the enrollment status changes to the NSLDS. Additionally, for 2 of these 16 student loan borrowers, the institution did

not accurately report the enrollment status changes.

Cause The institution submitted its roster files to the National Student Loan Clearinghouse (NSC) and relied on the NSC to transmit student status changes

to the NSLDS for FDSL student loan borrowers. However, the institution's report submitted to the NSC contained incorrect dates from the student records system for those students who ceased attending and unofficially withdrew.

institution is working with its information technology department to resolve the

reporting issue.

Effect When NSLDS is not provided with accurate information, the NSLDS may not be aware of when a FDSL student loan borrower ceases at least half-time

enrollment, thereby not timely starting the grace period for repayment of FDSL

student loans, which may result in an increased default rate.

Recommendation The institution should enhance its procedures to ensure that all enrollment status

time are accurately reported to the NSLDS.

changes for FDSL student loan borrowers who cease to be enrolled at least half

SSC Response and Enrollment Services, Financial Aid and Computer Services are researching how **Corrective Action Plan** to accurately document when a student ceased attending and unofficially withdrew from a course using available resources. The objective is to enhance procedures to ensure that all enrollment status changes for FDSL borrowers are

accurately collected and reported to the NSLDS.

Grade Reporting and Compliance (SSC Procedure 4.0304) and Faculty Recording of Student Attendance (SSC Procedure 4.0900) were reviewed and

will be updated as appropriate.

Solution: The student's enrollment status will be adjusted for unofficial withdrawals and correctly reported for NSLDS purposes. The grade roster will accurately capture the effective date for the last dates of attendance when a student ceases to attend and unofficially withdraws from a course. College procedures will be updated as needed and communication to faculty and staff will

be enhanced to effectively communicate the reporting requirements.

1) When a student or instructor initiated withdrawal occurs, or a grade of F is assigned by an instructor at any time prior to the withdrawal deadline, the effective date of the enrollment status change will accurately include the last date of attendance so it can be reported correctly.

- 2) Enrollment status changes resulting from failing grades entered after the course withdrawal deadline and prior to the end of term will include an effective date for the last date of attendance.
- 3) Built-in technology related to the grade roster will support reporting requirements by reliably collecting the data. Testing is scheduled to verify that the process is running as designed, and any issues found are fixed. Updates are programed and implemented as appropriate.

Estimated Corrective Action Date

SC Contact and

SSC Contact and Telephone Number

Reports sent after March 30, 2015.

Kathy Voudry, Assistant Director of Enrollment Services (407) 708-2478

U.S. DEPARTMENT OF EDUCATION

Finding Number CFDA Number Program Title

2014-066 84.268

Student Financial Assistance (SFA) Cluster

Federal Direct Student Loan Program (FDSL)

Compliance Requirement

Special Tests and Provisions – Student Status Changes – Exit Counseling

State Educational Entity

Florida State University (FSU)

Finding Type

Finding

Noncompliance

The institution did not always timely (within 30 days) provide exit counseling materials for FDSL student loan borrowers who graduated, withdrew, or ceased

to be enrolled at least half-time.

Criteria 34 CFR 685.304(b), Counseling Borrowers, Exit Counseling

Condition For 14 of 25 students tested who received FDSL loans during the 2013-14 award year and had ceased to be enrolled at least half-time, the institution did not

provide exit counseling materials to those students who did not complete exit

counseling.

Cause The institution did not have adequate procedures to ensure that FDSL student

loan borrowers who graduated, withdrew, or ceased to be enrolled at least half-time were timely provided exit counseling materials, primarily due to the implementation of a new financial aid management system as part of an

institution-wide move to an integrated student services system.

Effect When exit counseling information is not provided timely, FDSL student loan

borrowers may not be aware of their loan repayment obligations, and the National Student Loan Database System may not be timely updated with important personal and contact information, thereby not timely starting the grace period for repayment of those student loans, which could lead to an increased

default rate for the institution.

Recommendation The institution should enhance its procedures to ensure that exit counseling is performed, or exit counseling materials provided, within 30 days of an FDSL

student loan borrower ceasing at least half-time enrollment.

FSU Response and Corrective Action Plan In the Fall of 2013, FSU implemented a new student system - Oracle Campus Solutions. As a result of this transition, there were a number of changes in terms of the process owner (transitioned to the Office of Financial Aid) as well as the

process itself.

This finding has been addressed through the following measures:

a) We have enhanced our business processes via modification to existing queries to verify that student loan borrowers who graduated, withdrew, or ceased to be enrolled at least half-time are being identified in a timely manner.

b) We are notifying affected students directly to complete their counseling requirements on the Federal site (www.studentloans.gov) or via the third-party

servicer.

c) Additional enhancements through technology enabled modifications have

been prioritized for implementation.

Estimated Corrective Action Date

December 2015

FSU Contact and Telephone Number Somnath Chatterjee, Senior Associate Director of Financial Aid

(850) 644-2218

U.S. DEPARTMENT OF EDUCATION

Finding Number 2014-067 CFDA Number 84.268

> Student Financial Assistance (SFA) Cluster Federal Direct Student Loan Program (FDSL)

Compliance Requirement

Special Test and Provisions - Student Status Changes - Exit Counseling

State Educational Entity

University of West Florida (UWF)

Finding Type

Program Title

Noncompliance

Finding The institution did not always timely (within 30 days) provide exit counseling

materials for FDSL student loan borrowers who graduated, withdrew, or ceased

to be enrolled at least half-time.

Criteria 34 CFR 685.304(b), Counseling Borrowers, Exit Counseling

Condition For 10 of 16 students tested who received FDSL loans during the 2013-14 award

year and had ceased to be enrolled at least half-time, the institution did not provide exit counseling materials to those students who did not complete exit

counseling.

Cause The institution's procedures for exit counseling included emailing a letter to all

FDSL student loan borrowers who ceased to be enrolled at least half-time to inform them of the exit counseling requirement. The letter directed the student to a Web site where the student could complete the exit counseling. Although institutional procedures provided for holds to be placed on student records when exit counseling was not completed, the institution did not have procedures to

send exit materials when the students did not complete the exit counseling.

Effect When exit counseling information is not provided timely, FDSL student loan

borrowers may not be aware of their loan repayment obligations, and the National Student Loan Database System may not be timely updated with important personal and contact information, thereby not timely starting the grace period for repayment of those student loans, which could lead to an increased

default rate for the institution.

Recommendation The institution should enhance its procedures to ensure that exit counseling is

performed, or exit counseling materials are provided, within 30 days of an FDSL

student loan borrower ceasing at least half-time enrollment.

UWF Response and In the previous student Corrective Action Plan In the previous student materials was a high

In the previous student information legacy system, providing exit counseling materials was a highly manual process which resulted in human error. With the implementation of Banner, the exit counseling process has been automated to ensure that all exit materials are provided in a timely manner. UWF students receive an email informing them of the requirement, and the Department of Education's Exit Counseling Guide is attached. The Guide is updated anytime

the Department of Education releases an updated version.

Estimated Corrective Action Date

May 30, 2015

UWF Contact and Telephone Number

Dr. Joffery Gaymon, Assistant Vice President of Enrollment Affairs

(850) 474-3386

U.S. DEPARTMENT OF EDUCATION

Finding Number 2014-068 CFDA Number 84.268

Program Title Student Financial Assistance (SFA) Cluster

Federal Direct Student Loan Program (FDSL)

Compliance Requirement State Educational Entity Finding Type

Prior Year Finding

Special Tests and Provisions – Student Status Changes – Exit Counseling

Valencia College (VC)

Noncompliance

Report No. 2014-173, Finding No. 2013-078

Finding

The institution did not always timely (within 30 days) provide exit counseling materials for FDSL student loan borrowers who graduated, withdrew, or ceased

to be enrolled at least half-time.

Criteria

34 CFR 685.304(b), Counseling Borrowers, Exit Counseling

Condition

For 6 of 10 students tested who received FDSL loans during the 2013-14 award year and had ceased to be enrolled at least half-time, the institution did not document that exit counseling materials were provided to those students who did not complete exit counseling.

Cause

The institution's procedures for exit counseling include emailing a letter to all FDSL student loan borrowers who ceased to be enrolled at least half-time to inform them of the exit counseling requirement. The letter directs the student to a Web site where the student could complete the exit counseling. Additionally, the institution has procedures to mail the exit counseling materials to students not receiving the email due to an invalid email address. However, the institution did not have procedures to document that the exit counseling materials were mailed to the students' last known physical address if the student did not complete the online exit counseling.

Effect

When exit counseling information is not provided timely, FDSL student loan borrowers may not be aware of their loan repayment obligations, and the National Student Loan Database System may not be timely updated with important personal and contact information, thereby not timely starting the grace period for repayment of those student loans, which could lead to an increased default rate for the institution.

Recommendation

The institution should enhance its procedures to ensure that exit counseling is performed, or exit counseling materials provided, within 30 days of an FDSL student loan borrower ceasing at least half-time enrollment.

VC Response and Corrective Action Plan

The College notifies all students of Exit Counseling requirements upon exiting the College or once the College knows that the student has exited (Exit Counseling #1 on RUAMAIL)

The College receives a report from COD of students who have completed the exit counseling requirement. This information is downloaded to Banner and the completion date is filled in on the RRAAREQ screen.

There is no "negative" confirmation from COD of students who have not completed the exit counseling requirement (i.e., the College does not receive a download of students who have failed to complete the exit counseling materials).

If the College does not receive confirmation that the student has completed Exit Counseling within 30 days, we follow up with a 2nd communication (Exit Counseling #2 on RUAMAIL) which includes a PDF of the exit materials. This includes those emails that bounce back. If all emails bounce back, we send hard copies of the Exit Materials to the last known physical address of the student.

Estimated Corrective Action Date

Start of the 2014-2015 aid year.

VC Contact and Telephone Number

Christen Christensen (407) 582-1458

MARCH 2015 REPORT No. 2015-166

U.S. DEPARTMENT OF HEALTH AND HUMAN SERVICES

Finding Number 2014-069
CFDA Number 93.847
Program Title Research

Compliance Requirement

Number and Grant Year

State Educational Entity

Federal Grant/Contract

Research and Development (R&D) Cluster

Diabetes, Digestive, and Kidney Diseases Extramural Research

Allowable Costs/Cost Principles - General Expenditures and Recharge Centers

University of South Florida (USF)

HHSN267200800019C, July 22, 2008 - July 21, 2015

Noncompliance

Questioned Costs - \$27,896

While the institution had developed policies and procedures to monitor Federal grant expenditures, such policies and procedures were not always sufficient to ensure the expenditures were adequately documented as allowable, reasonable, and necessary.

OMB Circular A-21, Section C.2, Factors affecting allowability of costs; Section C.3, Reasonable Costs; and Section J.47, Specialized Service Facilities.

Our test of 25 non-payroll grant expenditure transactions for three Federal grants disclosed improper charges for one of the grants as follows:

- Five purchasing card charges for registration fees totaling \$3,242 were charged for conferences and meetings, which are unallowable according to grant terms. Subsequent to audit inquiry, on August 12, 2014, the institution made an expense transfer to refund the grant.
- Service center charges for the telecommunications center totaling \$24,654 were charged to the grant. The institution provided a schedule of rates; however, the institution's records did not evidence a cost basis for the telecommunications center. OMB Circular A-21 states in part that the costs of services provided by specialized facilities operated by an institution must be charged based on actual usage of the services and based on a schedule of rates or established methodology. Subsequent to audit inquiry, on August 27 and November 19, 2014, the institution removed \$2,086 and \$22,568, respectively, of the charges from the grant.

The institution's procedures for monitoring, reviewing, and approving grant costs were not always sufficient to ensure that expenditures charged were adequately documented as allowable, reasonable, and necessary.

Federal grant funds may have been used for goods or services that are not allowable or reasonable under terms of the Federal grants.

The institution should enhance its procedures to ensure that grant costs are adequately documented, allowable, reasonable, and necessary to ensure compliance with Federal regulations.

Five purchasing card charges for registration fees totaling \$3,242, were charged to the grant in error. These charges were transferred from the grant to an unrestricted fund. The Department will monitor the charges to this project more closely.

Regarding the reasonableness of the service center charges for telecommunications, USF provided an internal schedule of telecommunication rates which are available from USF IT's Web site (a central service provider). In response to this finding USF IT is in the process of documenting the cost basis for this rate schedule.

Finding

Finding Type

Criteria

Condition

Cause

Effect

Recommendation

USF Response and Corrective Action Plan

MARCH 2015 REPORT NO. 2015-166

USF identified other charges on this expenditure account code which were found to be similar in nature and also removed those charges (\$24,654) from the grant.

Estimated Corrective Action Date

June 1, 2015

USF Contact and Telephone Number

Rebecca Puig, Assistant Vice President for Research & Innovation

(813) 974-4054

Acronyms and abbreviations used in the State's Schedule of Expenditures of Federal Awards include the following:

CITRUS Florida Department of Citrus

COURTS State Courts System

FAHCA Florida Agency for Health Care Administration FAPD Florida Agency for Person with Disabilities

FDACS Florida Department of Agriculture and Consumer Services

FDCF Florida Department of Children and Families
FDEO Florida Department of Economic Opportunity
FDEP Florida Department of Environmental Protection

FDFS Florida Department of Financial Services

FDHSMV Florida Department of Highway Safety and Motor Vehicles

FDJJ Florida Department of Juvenile Justice
FDLA Florida Department of Legal Affairs
FDLE Florida Department of Law Enforcement
FDMA Florida Department of Military Affairs
FDMS Florida Department of Management Services

FDOC Florida Department of Corrections FDOE Florida Department of Education FDOEA Florida Department of Elder Affairs

FDOH Florida Department of Health (Includes County Health Departments)

FDOR Florida Department of Revenue FDOS Florida Department of State

FDOT Florida Department of Transportation FDVA Florida Department of Veterans' Affairs FEOG Florida Executive Office of the Governor

FFWCC Florida Fish and Wildlife Conservation Commission

FPC Florida Parole Commission

FSDB Florida School for the Deaf and the Blind JAC Justice Administrative Commission

SU State Universities

SCC State Community Colleges and Florida Colleges

STATE OF FLORIDA

SCHEDULE OF EXPENDITURES OF FEDERAL AWARDS

FOR FISCAL YEAR ENDED JUNE 30, 2014

FEDERAL AWARDING AGENCY / PROGRAM NAME	ADMINISTERING AGENCY	CFDA#	2013-2014 EXPENDITURES	2013-2014 TRANSFERS TO SUBRECIPIENTS
Office of National Davis Control Delice				
Office of National Drug Control Policy Direct Programs - Clustered				
Research & Development Cluster:				
Other Federal Awards	SU	07.UNK	306,728	17,842
Subtotal - Direct Programs - Clustered		_	\$306,728	\$17,842
Direct Programs - Not Clustered Other Federal Awards	SU	07.UNK	3,000	
Subtotal - Direct Programs - Not Clustered		_	\$3,000	
Indirect Programs - Clustered Research & Development Cluster:	O.U.	07.111.117	550 550	
Other Federal Awards	SU	07.UNK	558,558	
Subtotal - Indirect Programs - Clustered		_	\$558,558	
Subtotal - Office of National Drug Control Policy		_	\$868,286	\$17,842
Peace Corps				
Direct Programs - Clustered Research & Development Cluster:	QU.	00 1 1011	40.000	
Other Federal Awards	SU	08.UNK	12,368	
Subtotal - Direct Programs - Clustered		_	\$12,368	
Direct Programs - Not Clustered Other Federal Awards	SU	08.UNK	390	
Subtotal - Direct Programs - Not Clustered		_	\$390	
Subtotal - Peace Corps		_	\$12,758	
U. S. Department of Agriculture				
Direct Programs - Clustered				
Child Nutrition Cluster:				
School Breakfast Program (1) National School Lunch Program (1)	FDACS/ FSDB/ SCC FDACS/ FDJJ/ FDOC/	10.553 10.555	211,207,304 785,734,247	211,068,911 782,050,857
Special Milk Program for Children	FDOEA/ FSDB/ SCC/ SU FDACS	10.556	28,895	28,895
Summer Food Service Program for Children	FDACS/ SCC/ SU	10.559	31,905,972	31,000,389
Food Distribution Cluster:			- 1,000,00	- 1,,
Emergency Food Assistance Program (Administrative Costs)	FDACS	10.568	4,622,024	4,455,382
Emergency Food Assistance Program (Food Commodities) (1)	FDACS	10.569	33,104,921	33,104,921
Forest Service Schools and Roads Cluster: Schools and Roads - Grants to States	FDFS	10.665	2,301,304	
Research & Development Cluster:	. 5. 0	10.000	_,00.,00.	
Agricultural Research Basic and Applied Research	SU	10.001	1,085,735	
Plant and Animal Disease, Pest Control, and Animal Care	SU	10.025	1,308,963	26,060
Wildlife Services	SU	10.028	45,907	
Federal-State Marketing Improvement Program	SU	10.156	31,216	
Specialty Crop Block Grant Program	SU	10.169	17	
Specialty Crop Block Grant Program - Farm Bill	SU	10.170	1,361,428	00.000
Grants for Agricultural Research, Special Research Grants	SU	10.200	2,434,239	89,066
Cooperative Forestry Research	SU	10.202	751,171	
Payments to Agricultural Experiment Stations Under the Hatch Act	SU	10.203	3,525,289	
Payments to 1890 Land-Grant Colleges and Tuskegee University	SU	10.205	2,057,315	10.017
Grants for Agricultural Research Competitive Research Grants	SU	10.206	143,877	16,217
Animal Health and Disease Research	SU	10.207	44,024	
Food and Agricultural Sciences National Needs Graduate Fellowship Grants	SU	10.210	229,073	
1890 Institution Capacity Building Grants	SU	10.216	929,141	16,500
Higher Education Challenge Grants	SU	10.217	221,733	125,126
Higher Education Multicultural Scholars Program	SU	10.220	64,718	
Hispanic Serving Institutions Education Grants	SU	10.223	804,285	364,060
Agricultural and Rural Economic Research, Cooperative Agreements and Collaborations	SU	10.250	24,613	

FEDERAL AWARDING AGENCY / PROGRAM NAME	ADMINISTERING AGENCY	CFDA#	2013-2014 EXPENDITURES	2013-2014 TRANSFERS TO SUBRECIPIENTS
Agricultural Market and Economic Research	SU	10.290	31,645	
Integrated Programs	SU	10.303	769,903	164,239
International Science and Education Grants	SU	10.305	24,486	,
Specialty Crop Research Initiative	SU	10.309	2,043,160	728,160
Agriculture and Food Research Initiative (AFRI)	SU	10.310	7,557,660	3,250,618
Biomass Research and Development Initiative Competitive Grants Program (BRDI)	SU	10.312	1,075,632	2,22,212
Capacity Building for Non-Land Grant Colleges of Agriculture (NLGCA)	SU	10.326	842	
Partnership Agreements to Develop Non-Insurance Risk Management Tools for Producers (Farmers)	SU	10.456	64,953	
Cooperative Extension Service	SU	10.500	2,236,056	
Forestry Research	SU	10.652	311,992	2,577
Cooperative Forestry Assistance	SU	10.664	156,633	
Urban and Community Forestry Program	SU	10.675	36,612	
Forest Health Protection	SU	10.680	21,175	
Rural Business Enterprise Grants	SU	10.769	32,700	
Norman E. Borlaug International Agricultural Science and Technology Fellowship	SU	10.777	7,139	
Soil Survey	SU	10.903	119,393	50,020
Environmental Quality Incentives Program	SU	10.912	22,853	2,869
Agricultural Statistics Reports	SU	10.950	6,953	
Scientific Cooperation and Research	SU	10.961	13,329	
Long Term Standing Agreements For Storage, Transportation And Lease	SU	10.999	137,599	
Other Federal Awards SNAP Cluster:	SU	10.UNK	1,320,631	69,055
Supplemental Nutrition Assistance Program (1)	FDCF	10.551	5,602,466,485	
State Administrative Matching Grants for the Supplemental Nutrition Assistance Program	FDCF/ FDEO/ FDFS/ FDOE/ SU	10.561	92,239,255	9,808,642
Subtotal - Direct Programs - Clustered		_	\$6,794,664,497	\$1,076,422,564
Direct Programs - Not Clustered				
Agricultural Research Basic and Applied Research	SCC/ SU	10.001	60,667	
Plant and Animal Disease, Pest Control, and Animal Care	FDACS/SU	10.025	14,447,835	51,811
Market Protection and Promotion	FDACS	10.163	1,197,725	
Specialty Crop Block Grant Program	SU	10.169	12,758	
Specialty Crop Block Grant Program - Farm Bill	FDACS/ SCC/ SU	10.170	4,618,959	4,404,310
Grants for Agricultural Research, Special Research Grants	SU	10.200	2,211	
Food and Agricultural Sciences National Needs Graduate Fellowship Grants	SU	10.210	96,241	
1890 Institution Capacity Building Grants	SU	10.216	372,429	
Hispanic Serving Institutions Education Grants	SCC	10.223	324,508	
Secondary and Two-Year Postsecondary Agriculture Education Challenge Grants	SCC	10.226	11,351	
Integrated Programs	SU	10.303	152,282	20,669
Homeland Security Agricultural	FDACS/ SU	10.304	577,711	247,083
International Science and Education Grants	SU	10.305	846	
Specialty Crop Research Initiative	SU	10.309	225,030	49,156
Agriculture and Food Research Initiative (AFRI)	SU	10.310	1,301,738	346,729
Capacity Building for Non-Land Grant Colleges of Agriculture (NLGCA)	SU	10.326	20,534	
State Mediation Grants	SU	10.435	21,637	
Outreach and Assistance for Socially Disadvantaged Farmers and Ranchers	SU	10.443	343,784	
Food Safety Cooperative Agreements	FDACS	10.479	114,512	
Cooperative Extension Service	SU	10.500	14,582,857	40,818
Special Supplemental Nutrition Program for Women, Infants, and Children (1)	FDCF/ FDOH/ SU	10.557	363,534,885	1,359,899
Child and Adult Care Food Program	FDOEA/ FDOH/ SCC	10.558	215,204,119	213,259,748
State Administrative Expenses for Child Nutrition	FDACS/ FDOEA/ FDOH/ SU	10.560	15,936,665	
WIC Farmers Market Nutrition Program (FMNP) Team Nutrition Grants	FDACS FDACS/ SU	10.572 10.574	273,933 411,976	70,582

FEDERAL AWARDING AGENCY / PROGRAM NAME	ADMINISTERING AGENCY	CFDA#	2013-2014 EXPENDITURES	2013-2014 TRANSFERS TO SUBRECIPIENTS
Senior Farmers Market Nutrition Program	FDOEA	10.576	116,458	
ARRA - WIC Grants To States (WGS)	FDOH	10.578	2,145,871	
Child Nutrition Discretionary Grants Limited Availability	FDACS	10.579	698,459	
Supplemental Nutrition Assistance Program, Process and Technology Improvement Grants	FDOEA	10.580	13,342	
Fresh Fruit and Vegetable Program	FDACS	10.582	6,203,304	6,203,304
Market Access Program	CITRUS	10.601	4,331,171	
Forestry Research	FDACS/ SU	10.652	484,645	
Cooperative Forestry Assistance	FDACS/ SCC/ SU	10.664	2,563,182	622,755
Urban and Community Forestry Program	FDACS	10.675	548,468	270,773
Forest Legacy Program	FDACS	10.676	29,601	
Forest Stewardship Program	FDACS/SU	10.678	592,644	23,464
Forest Health Protection	FDACS/SU	10.680	373,541	116,745
1890 Land Grant Institutions Rural Entrepreneurial Outreach Program	SU	10.856	2,971	
Soil and Water Conservation	FDACS/ FFWCC/ SU	10.902	128,678	
Scientific Cooperation and Research	SU	10.961	35,785	
Long Term Standing Agreements For Storage, Transportation And Lease	SU	10.999	39,253	
Other Federal Awards	SU	10.UNK _	1,650,657	
Subtotal - Direct Programs - Not Clustered		_	\$653,805,223	\$227,087,846
Indirect Programs - Clustered Research & Development Cluster:				
Agricultural Research Basic and Applied Research	SU	10.001	546,810	
Plant and Animal Disease, Pest Control, and Animal Care	SU	10.025	85,121	
Specialty Crop Block Grant Program - Farm Bill	SU	10.170	287,627	
Grants for Agricultural Research, Special Research Grants	SU	10.200	106,482	
Grants for Agricultural Research Competitive Research Grants	SU	10.206	154	
Small Business Innovation Research	SU	10.212	14,322	
Sustainable Agriculture Research and Education	SU	10.215	136,714	
1890 Institution Capacity Building Grants	SU	10.216	11,865	
Agricultural and Rural Economic Research, Cooperative Agreements and Collaborations	SU	10.250	33,394	
Food Assistance and Nutrition Research Programs (FANRP)	SU	10.253	21,301	
Integrated Programs	SU	10.303	214,058	
Organic Agriculture Research and Extension Initiative	SU	10.307	50,895	
Specialty Crop Research Initiative	SU	10.309	1,149,073	
Agriculture and Food Research Initiative (AFRI)	SU	10.310	561,239	
Sun Grant Program	SU	10.320	39,379	
Norman E. Borlaug International Agricultural Science and Technology Fellowship	SU	10.777	11,565	
Environmental Quality Incentives Program	SU	10.912	9,465	
Scientific Cooperation and Research	SU	10.961	39,647	
Other Federal Awards	SU	10.UNK	381,359	
SNAP Cluster: State Administrative Matching Grants for the Supplemental Nutrition Assistance Program	scc	10.561	10,000	
Subtotal - Indirect Programs - Clustered		_	\$3,710,470	
Indirect Programs - Not Clustered	O.I.	40.005	00.050	
Plant and Animal Disease, Pest Control, and Animal Care	SU	10.025	23,650	
Grants for Agricultural Research, Special Research Grants	SU	10.200	525	
Animal Health and Disease Research	SU	10.207	5,362	
Sustainable Agriculture Research and Education 1890 Institution Capacity Building Grants	SU SU	10.215 10.216	129,626 818	
Food Assistance and Nutrition Research Programs (FANRP)	SU	10.253	5,239	
Integrated Programs	SU	10.303	73,970	
International Science and Education Grants	SU	10.305	3,241	
Specialty Crop Research Initiative	SU	10.309	65,298	
Agriculture and Food Research Initiative (AFRI)	SU	10.310	37,611	
ARRA - Trade Adjustment Assistance for Farmers Training Coordination Program (TAAF)	SU	10.315	3,320	

FEDERAL AWARDING AGENCY / PROGRAM NAME	ADMINISTERING AGENCY	CFDA#	2013-2014 EXPENDITURES	2013-2014 TRANSFERS TO SUBRECIPIENTS
Cooperative Extension Service	SU	10.500	637,121	
Other Federal Awards	SU	10.UNK	119,229	
Subtotal - Indirect Programs - Not Clustered		=	\$1,105,010	
Subtotal - U. S. Department of Agriculture		_	\$7,453,285,200	\$1,303,510,410
U. S. Department of Commerce				
Direct Programs - Clustered				
Research & Development Cluster:	CII	11 202	224 262	
Economic Development Technical Assistance	SU	11.303	221,363	500.040
Economic Adjustment Assistance	SU	11.307	1,009,434	538,919
Sea Grant Support	SU	11.417	751,366	1,131
Coastal Zone Management Administration Awards	SU	11.419	69,558	
Coastal Zone Management Estuarine Research Reserves	SU SU	11.420	17,319	660 550
Climate and Atmospheric Research	SU	11.431	2,039,235	660,552
National Oceanic and Atmospheric Administration (NOAA) Cooperative Institutes		11.432	538,600	16,542
Marine Fisheries Initiative	SU	11.433	479,847	20,000
Southeast Area Monitoring and Assessment Program	SU	11.435	178,147	
Marine Mammal Data Program	SU	11.439	85,704	
Environmental Sciences, Applications, Data, and Education	SU	11.440	111,364	40,593
Unallied Management Projects	SU	11.454	230,643	167,901
Cooperative Science and Education Program	SU	11.455	146,109	
Weather and Air Quality Research	SU	11.459	70,063	
Habitat Conservation	SU	11.463	85,460	
Applied Meteorological Research	SU	11.468	258,966	
Unallied Science Program	SU	11.472	198,742	
Coastal Services Center	SU	11.473	66	
Center for Sponsored Coastal Ocean Research Coastal Ocean Program	SU	11.478	662,411	98,982
Coral Reef Conservation Program	SU	11.482	262,667	
Measurement and Engineering Research and Standards	SU	11.609	257,879	65,363
Other Federal Awards	SU	11.UNK	511,638	2,720
Subtotal - Direct Programs - Clustered		_	\$8,186,581	\$1,612,703
Direct Programs - Not Clustered				
Interjurisdictional Fisheries Act of 1986	FFWCC	11.407	49,249	
Sea Grant Support	FFWCC/ SU	11.417	2,080,083	323,647
Coastal Zone Management Administration Awards	FDACS/ FDEO/ FDEP/ FFWCC	11.419	3,050,764	825,584
Coastal Zone Management Estuarine Research Reserves	FDEP/ SCC	11.420	1,991,600	
Marine Sanctuary Program	FDEP/ FFWCC	11.429	1,001,527	
Climate and Atmospheric Research	SU	11.431	11,921	11,921
Marine Fisheries Initiative	FFWCC	11.433	490,258	,02.
Cooperative Fishery Statistics	FFWCC	11.434	138,813	
Southeast Area Monitoring and Assessment Program	FFWCC	11.435	505,520	
Marine Mammal Data Program	FFWCC	11.439	31,228	
Unallied Management Projects	FDACS/ FFWCC	11.454	892,398	149,848
Cooperative Science and Education Program	SU	11.455	258,966	1 10,010
Habitat Conservation	FDEP/ FFWCC	11.463	76,945	
Congressionally Identified Awards and Projects	FDEP	11.469	4,314	
Unallied Science Program	FFWCC/ SCC	11.472	1,244,308	
Coastal Services Center	FFWCC	11.473	8,117	
Atlantic Coastal Fisheries Cooperative Management Act	FFWCC	11.473	338,033	
Center for Sponsored Coastal Ocean Research Coastal Ocean Program	FFWCC/ SU	11.474	57,066	
Educational Partnership Program	SU	11.476	153,483	58,471
Coral Reef Conservation Program	FDEP	11.482		110,000
•	FDHSMV/ FEOG		688,043	110,000
State and Local Implementation Grant Program		11.549	146,965	
ARRA - Broadband Technology Opportunities Program (BTOP)	SU	11.557	152,575	
ARRA - State Broadband Data and Development Grant Program	FDMS	11.558	1,119,314	
Measurement and Engineering Research and Standards	SCC/ SU	11.609	14,517	

FEDERAL AWARDING AGENCY / PROGRAM NAME	ADMINISTERING AGENCY	CFDA#	2013-2014 EXPENDITURES	2013-2014 TRANSFERS TO SUBRECIPIENTS
Other Federal Awards	SU	11.UNK	51,089	
Subtotal - Direct Programs - Not Clustered		_	\$14,557,096	\$1,479,471
Indirect Programs - Clustered		_		
Research & Development Cluster:				
Integrated Ocean Observing System (IOOS)	SU	11.012	538,718	
Geodetic Surveys and Services (Geodesy and Applications of the National Geodetic Reference System)	SU	11.400	4,951	
Sea Grant Support	SU	11.417	138,765	
Coastal Zone Management Administration Awards	SU	11.419	205,464	
Financial Assistance for National Centers for Coastal Ocean Science	SU	11.426	216	
Fisheries Development and Utilization Research and Development Grants and Cooperative Agreements Program	SU	11.427	4,824	
Undersea Research	SU	11.430	3,219	
Climate and Atmospheric Research	SU	11.431	53,718	
National Oceanic and Atmospheric Administration (NOAA) Cooperative Institutes	SU	11.432	2,423,560	33,750
Marine Fisheries Initiative	SU	11.433	12,160	
Marine Mammal Data Program	SU	11.439	10	
Unallied Industry Projects	SU	11.452	31,942	
Unallied Management Projects	SU	11.454	704	
Habitat Conservation	SU	11.463	83,614	
Meteorologic and Hydrologic Modernization Development	SU	11.467	522	
Unallied Science Program	SU	11.472	91,335	
Coastal Services Center	SU	11.473	17,883	
Center for Sponsored Coastal Ocean Research Coastal Ocean Program	SU	11.478	119,037	8,758
Other Federal Awards	SU	11.UNK	297,539	
Subtotal - Indirect Programs - Clustered		_	\$4,028,181	\$42,508
Indirect Programs - Not Clustered				
Integrated Ocean Observing System (IOOS)	SU	11.012	8,767	
Economic Development Support for Planning Organizations	SU	11.302	10,295	
Sea Grant Support	SU	11.417	32,850	
Coastal Zone Management Administration Awards	FDEP	11.419	321,055	
Marine Sanctuary Program	SU	11.429	6,183	
National Oceanic and Atmospheric Administration (NOAA) Cooperative Institutes	SU	11.432	5,918	
Southeast Area Monitoring and Assessment Program	SU	11.435	13,084	
Unallied Management Projects	SU	11.454	26,323	
Habitat Conservation	SU	11.463	46,118	
Coastal Services Center	SU	11.473	3,393	
Fisheries Disaster Relief	SU	11.477	43,124	
Other Federal Awards	SU	11.UNK	80,232	
Subtotal - Indirect Programs - Not Clustered		_	\$597,342	
Subtotal - U. S. Department of Commerce		_	\$27,369,200	\$3,134,682
U. S. Department of Defense				
Direct Programs - Clustered Research & Development Cluster:				
Procurement Technical Assistance For Business Firms	SU	12.002	177,692	
Beach Erosion Control Projects	SU	12.101	67,656	
Basic and Applied Scientific Research	SCC/SU	12.300	17,031,671	3,758,542
Navy Command, Control, Communications, Computers, Intelligence, Surveillance, and Reconnaissance	SU	12.335	162,799	
Basic Scientific Research - Combating Weapons of Mass Destruction	SU	12.351	1,310,263	185,000
Research on Chemical and Biological Defense	SU	12.360	122,686	
Military Medical Research and Development	SU	12.420	10,919,888	1,804,002
Basic Scientific Research	SU	12.431	6,347,823	860,775
Centers for Academic Excellence	SU	12.598	414,094	
Basic, Applied, and Advanced Research in Science and Engineering	SU	12.630	3,035,787	101,295
Air Force Defense Research Sciences Program	SU	12.800	7,942,731	793,424

FEDERAL AWARDING AGENCY / PROGRAM NAME	ADMINISTERING AGENCY	CFDA#	2013-2014 EXPENDITURES	2013-2014 TRANSFERS TO SUBRECIPIENTS
Mathematical Sciences Grants Program	SU	12.901	52,295	
Research and Technology Development	SU	12.910	4,628,717	515.194
Other Federal Awards	SU	12.UNK	13,269,256	1,614,905
		-		
Subtotal - Direct Programs - Clustered		=	\$65,483,358	\$9,633,137
Direct Programs - Not Clustered	SCC/SU	12.002	264.064	
Procurement Technical Assistance For Business Firms State Memorandum of Agreement Program for the Reimbursement of	FDEP	12.002 12.113	364,861 729,928	
Technical Services	FDEF	12.113	729,920	
Basic and Applied Scientific Research	SCC/SU	12.300	194,844	
Military Construction, National Guard	FDMA	12.400	7,576,588	
National Guard Military Operations and Maintenance (O&M) Projects	FDMA	12.401	39,421,714	
National Guard ChalleNGe Program	FDMA	12.404	3,868,844	
Military Medical Research and Development	SU	12.420	312,417	
ARRA - Basic Scientific Research	SCC	12.431	116,628	
Basic Scientific Research	SU	12.431	78	
Centers for Academic Excellence	SU	12.598	220,567	
Basic, Applied, and Advanced Research in Science and Engineering	SCC/ SU	12.630	236,092	
Donations/Loans of Obsolete DOD Property (1)	FDMS	12.700	7,737,408	
Air Force Defense Research Sciences Program	SU	12.800	8,178	8,144
Language Grant Program	SU	12.900	199,887	
Mathematical Sciences Grants Program	SU	12.901	20	
Information Security Grant Program	SU	12.902	37,524	
Other Federal Awards	SU	12.UNK	2,156,230	
Subtotal - Direct Programs - Not Clustered		_	\$63,181,808	\$8,144
Indirect Programs - Clustered Research & Development Cluster:				
Basic and Applied Scientific Research	SU	12.300	1,624,146	4,443
Basic Scientific Research - Combating Weapons of Mass Destruction	SU	12.351	294,794	.,
Military Medical Research and Development	SU	12.420	1,351,030	
Basic Scientific Research	SU	12.431	825,900	12,836
Basic, Applied, and Advanced Research in Science and Engineering	SU	12.630	181,982	,
Air Force Defense Research Sciences Program	SU	12.800	954,003	
Research and Technology Development	SU	12.910	1,397,777	
Other Federal Awards	SU	12.UNK	8,168,796	101,540
Subtotal - Indirect Programs - Clustered		-	\$14,798,428	\$118,819
Indirect Programs - Not Clustered	011	10.000	04.050	
Basic and Applied Scientific Research	SU	12.300	21,356	
Basic Scientific Research - Combating Weapons of Mass Destruction	SU	12.351	61,566	
Military Medical Research and Development	SU	12.420	6,135	
The Language Flagship Grants to Institutions of Higher Education Basic, Applied, and Advanced Research in Science and Engineering	SU SU	12.550 12.630	203,569 201	
Research and Technology Development	SU	12.030	20,713	
Other Federal Awards	SU	12.UNK	1,061,080	7,381
Subtotal - Indirect Programs - Not Clustered	00	-	\$1,374,620	\$7,381
Subtotal - U. S. Department of Defense		=	\$144,838,214	\$9,767,481
Central Intelligence Agency		_		
Direct Programs - Not Clustered				
Other Federal Awards	SU	13.UNK	83,652	
Subtotal - Direct Programs - Not Clustered		-	\$83,652	
Subtotal - Central Intelligence Agency		_	\$83,652	
U. S. Department of Housing and Urban Development				
Direct Programs - Clustered CDBG - State-Administered CDBG Cluster: Community Development Block Grants/States program and Non-Entitlement Grants in Hawaii	FDEO	14.228	63,303,670	60,526,510

FEDERAL AWARDING AGENCY / PROGRAM NAME	ADMINISTERING AGENCY	CFDA#	2013-2014 EXPENDITURES	2013-2014 TRANSFERS TO SUBRECIPIENTS
Research & Development Cluster: General Research and Technology Activity	SU	14.506	45,438	
Subtotal - Direct Programs - Clustered	30	- 11.000	\$63,349,108	\$60,526,510
Direct Programs - Not Clustered		_	\$00,049,100	φ00,320,310
Emergency Solutions Grant Program	FDCF	14.231	6,377,642	6,143,037
Housing Opportunities for Persons with AIDS	FDOH	14.241	4,380,970	3,937,574
Fair Housing Assistance Program State and Local	FDMS	14.401	485,462	
Subtotal - Direct Programs - Not Clustered		-	\$11,244,074	\$10,080,611
Indirect Programs - Clustered		_	*************************************	+
Research & Development Cluster:				
Sustainable Communities Regional Planning Grant Program	SU	14.703	152,007	
Other Federal Awards	SU	14.UNK	4,380	
Subtotal - Indirect Programs - Clustered		_	\$156,387	
Indirect Programs - Not Clustered				
Housing Opportunities for Persons with AIDS	FDOH	14.241	37,000	
Other Federal Awards	SU	14.UNK	65,462	
Subtotal - Indirect Programs - Not Clustered		_	\$102,462	
Subtotal - U. S. Department of Housing and Urban Development		=	\$74,852,031	\$70,607,121
U. S. Department of the Interior				
Direct Programs - Clustered				
Fish and Wildlife Cluster:				
Sport Fish Restoration Program	FFWCC	15.605	13,903,640	
Wildlife Restoration and Basic Hunter Education	FFWCC	15.611	7,916,973	
Research & Development Cluster:	SU	15.224	272	
Cultural Resource Management Wildland Fire Research and Studies Program	SU	15.224	70,778	
Bureau of Ocean Energy Management (BOEM) Environmental Studies	SU	15.423	54,735	36,600
Program (ESP)	00	10.420	04,700	30,000
Marine Minerals Activities - Hurricane Sandy	SU	15.424	642,795	
Sport Fish Restoration Program	SU	15.605	380,603	
Fish and Wildlife Management Assistance	SU	15.608	4,482	
Cooperative Endangered Species Conservation Fund	SU	15.615	15,063	
Asian Elephant Conservation Fund	SU	15.621	7,359	5,638
State Wildlife Grants	SU	15.634	305,203	
Marine Turtle Conservation Fund	SU	15.645	84	
Research Grants (Generic)	SU	15.650	291,698	22,639
Endangered Species Conservation - Recovery Implementation Funds	SU	15.657	130,404	
Cooperative Landscape Conservation	SU	15.669	165,100	12.020
Assistance to State Water Resources Research Institutes	SU SU	15.805	51,658	13,020
U.S. Geological Survey Research and Data Collection National Cooperative Geologic Mapping Program	SU SU	15.808 15.810	2,559,312	20,049
Cooperative Research Units Program	SU	15.812	17,563 499,200	
Outdoor Recreation Acquisition, Development and Planning	SU	15.012	18,482	
Cooperative Research and Training Programs - Resources of the	SU	15.945	155,142	
National Park System			.00,2	
National Park Service Conservation, Protection, Outreach, and Education	SU	15.954	1,678,756	
Other Federal Awards	SU	15.UNK	729,697	82,189
Subtotal - Direct Programs - Clustered		_	\$29,598,999	\$180,135
Direct Programs - Not Clustered	ED400/ E51400	45.000	= 0	
Fish and Wildlife Management Assistance	FDACS/ FFWCC	15.608	7,359	
Coastal Wetlands Planning, Protection and Restoration Act	FFWCC	15.614	104,639	0.040.==0
Cooperative Endangered Species Conservation Fund	FDACS/ FDEP/ FFWCC	15.615	3,768,886	2,349,573
Clean Vessel Act	FDEP	15.616	1,977,924	1,665,364
Sportfishing and Boating Safety Act	FFWCC FFWCC	15.622 15.626	1,780,823	
Enhanced Hunter Education and Safety Program Coastal Program	FDEP/ FFWCC/ SCC	15.630	436,985 75,267	
Coccai i rogiani	1 DEI / 11 WOO/ 300	10.000	13,201	

FEDERAL AWARDING AGENCY / PROGRAM NAME	ADMINISTERING AGENCY	CFDA#	2013-2014 EXPENDITURES	2013-2014 TRANSFERS TO SUBRECIPIENTS
Partners for Fish and Wildlife	FFWCC/ SU	15.631	59,963	
Landowner Incentive Program	FFWCC	15.633	68,524	
State Wildlife Grants	FDACS/ FDEP/ FFWCC/ SU	15.634	2,260,977	680,535
Wildlife Without Borders - Latin America and the Caribbean	SU	15.640	630	
Marine Turtle Conservation Fund	SU	15.645	9,994	
Research Grants (Generic)	FDACS	15.650	4,166	
Migratory Bird Monitoring, Assessment and Conservation	FFWCC	15.655	10,568	
Endangered Species Conservation - Recovery Implementation Funds	FFWCC/ SCC/ SU	15.657	44,742	
National Fish and Wildlife Foundation	FDACS	15.663	50,041	
Fish and Wildlife Coordination and Assistance Programs	FFWCC	15.664	59,724	
U.S. Geological Survey Research and Data Collection	FFWCC/ SU	15.808	87,297	
National Cooperative Geologic Mapping Program	FDEP	15.810	175,185	
Historic Preservation Fund Grants-In-Aid	FDOS	15.904	1,019,455	11,957
Outdoor Recreation Acquisition, Development and Planning	FDEP/ FFWCC	15.916	452,665	383,091
Cooperative Research and Training Programs - Resources of the National Park System	SU	15.945	176,834	8,350
Cultural Resources Management	FDEP	15.946	1,662	
National Park Service Conservation, Protection, Outreach, and Education	SU	15.954	15,718	
Other Federal Awards	SU	15.UNK	36,424	
Subtotal - Direct Programs - Not Clustered		_	\$12,686,452	\$5,098,870
Indirect Programs - Clustered Research & Development Cluster:				
Bureau of Ocean Energy Management (BOEM) Environmental Studies Program (ESP)	SU	15.423	80,032	
Cooperative Endangered Species Conservation Fund	SU	15.615	23,129	
State Wildlife Grants	SU	15.634	54	
Assistance to State Water Resources Research Institutes	SU	15.805	696	
National Climate Change and Wildlife Science Center	SU	15.820	75,125	
Cooperative Research and Training Programs - Resources of the National Park System	SU	15.945	13,437	
Other Federal Awards	SU	15.UNK	709,812	
Subtotal - Indirect Programs - Clustered		_	\$902,285	
Subtotal - U. S. Department of the Interior		_	\$43,187,736	\$5,279,005
U. S. Department of Justice				
Direct Programs - Clustered JAG Program Cluster:				
Edward Byrne Memorial Justice Assistance Grant Program	FDLE/ FDMA/ FDOC	16.738	13,104,031	8,358,542
ARRA - Edward Byrne Memorial Justice Assistance Grant (JAG) Program/ Grants to States and Territories	COURTS/ FDJJ/ FDLE/ FDOC/ JAC	16.803	6,564,310	3,296,071
Research & Development Cluster: National Institute of Justice Research, Evaluation, and Development Project Grants	FDOC/ SU	16.560	2,093,524	92,159
Criminal Justice Research and Development Graduate Research Fellowships	SU	16.562	14,624	
Crime Victim Assistance	SU	16.575	10,351	
Juvenile Mentoring Program	SU	16.726	59,900	32,100
Other Federal Awards	SU	16.UNK	49,666	,
Subtotal - Direct Programs - Clustered		_	\$21,896,406	\$11,778,872
Direct Programs - Not Clustered	ED\$44	16.004	240.005	
Law Enforcement Assistance Narcotics and Dangerous Drugs Training	FDMA	16.004	319,995	407.040
Sexual Assault Services Formula Program	FDOH	16.017	478,050	437,016
Juvenile Accountability Block Grants	COURTS/ FDJJ	16.523	2,579,901	F7 F10
Legal Assistance for Victims	SU	16.524	147,654	57,510
Juvenile Justice and Delinquency Prevention Allocation to States	FDJJ	16.540	3,134,927	
Title V Delinquency Prevention Program	FDJJ	16.548	126,444	
State Justice Statistics Program for Statistical Analysis Centers	FDLE	16.550	91,329	
National Criminal History Improvement Program (NCHIP)	FDLE	16.554	105,972	

FEDERAL AWARDING AGENCY / PROGRAM NAME	ADMINISTERING AGENCY	CFDA#	2013-2014 EXPENDITURES	2013-2014 TRANSFERS TO SUBRECIPIENTS
National Institute of Justice Research, Evaluation, and Development	SU	16.560	22,756	
Project Grants				
Crime Victim Assistance	FDLA/ FDOH/ FPC/ JAC/ SU	16.575	22,545,768	18,666,329
Crime Victim Compensation	FDLA	16.576	5,935,000	
Edward Byrne Memorial State and Local Law Enforcement Assistance Discretionary Grants Program	FDLE	16.580	5,480	
Violence Against Women Formula Grants	COURTS/ FDCF/ JAC	16.588	7,255,732	6,635,698
Grants to Encourage Arrest Policies and Enforcement of Protection Orders Program	FDCF	16.590	629,071	620,826
Residential Substance Abuse Treatment for State Prisoners	FDLE/ FDOC	16.593	499,145	38,750
State Criminal Alien Assistance Program	FDOC	16.606	8,654,327	
Bulletproof Vest Partnership Program	FDLE/ SCC	16.607	2,861	
Project Safe Neighborhoods	FDLE/ SCC	16.609	73,304	26,261
State and Local Anti-Terrorism Training	SCC	16.614	37,624	
Public Safety Partnership and Community Policing Grants	SCC/ SU	16.710	311,900	71,851
Protecting Inmates and Safeguarding Communities Discretionary Grant Program	FDOC	16.735	2,268	
DNA Backlog Reduction Program	FDLE	16.741	4,229,622	
Paul Coverdell Forensic Sciences Improvement Grant Program	FDFS/ FDLE	16.742	402,222	171,748
Support for Adam Walsh Act Implementation Grant Program	FDLE	16.750	197,015	
Edward Byrne Memorial Competitive Grant Program	SCC	16.751	389,592	
Congressionally Recommended Awards	SCC	16.753	180,486	
Harold Rogers Prescription Drug Monitoring Program	FDOH	16.754	78,244	
Second Chance Act Prisoner Reentry Initiative	FDJJ/ FDOC	16.812	213,856	
NICS Act Record Improvement Program	COURTS/ FDLE	16.813	1,708,710	131,760
John R. Justice Prosecutors and Defenders Incentive Act	FDOE	16.816	90,314	
Equitable Sharing Program	FDBPR/ FDHSMV	16.922	1,177,789	
Other Federal Awards	FDLE/ SU	16.UNK	133,576	
Subtotal - Direct Programs - Not Clustered		_	\$61,760,934	\$26,857,749
Indirect Programs - Clustered JAG Program Cluster:				
Edward Byrne Memorial Justice Assistance Grant Program	JAC/ SCC/ SU	16.738	106,970	
Research & Development Cluster:	011	40.000	0.000	
Law Enforcement Assistance FBI Advanced Police Training	SU	16.300	2,229	
National Institute of Justice Research, Evaluation, and Development Project Grants	SU	16.560	84,436	7.070
Edward Byrne Memorial State and Local Law Enforcement Assistance Discretionary Grants Program	SU	16.580	33,575	7,670
Drug Court Discretionary Grant Program	SU	16.585	4,569	
Grants to Encourage Arrest Policies and Enforcement of Protection Orders Program	SU	16.590	58,734	
Project Safe Neighborhoods	SU	16.609	425	
Edward Byrne Memorial Justice Assistance Grant Program Other Federal Awards	SU SU	16.738 16.UNK	32,613 146,262	
Subtotal - Indirect Programs - Clustered		_	\$469,813	\$7,670
Indirect Programs - Not Clustered				
Services for Trafficking Victims	SCC	16.320	2,013	
National Institute of Justice Research, Evaluation, and Development Project Grants	SU	16.560	11,534	
Violence Against Women Formula Grants	JAC/ SU	16.588	1,867,269	
Grants to Encourage Arrest Policies and Enforcement of Protection Orders Program	JAC	16.590	20,050	
Juvenile Mentoring Program	SU	16.726	60,381	
Criminal and Juvenile Justice and Mental Health Collaboration Program	SU	16.745	17,012	
Court Appointed Special Advocates	JAC	16.756	27,042	
ARRA - Edward Byrne Memorial Competitive Grant Program	JAC	16.808	17,529	
Other Federal Awards	SU	16.UNK	25,878	
Subtotal - Indirect Programs - Not Clustered			\$2,048,708	

FEDERAL AWARDING AGENCY / PROGRAM NAME	ADMINISTERING AGENCY	CFDA#	2013-2014 EXPENDITURES	2013-2014 TRANSFERS TO SUBRECIPIENTS
		_		
Subtotal - U. S. Department of Justice		_	\$86,175,861	\$38,644,291
U. S. Department of Labor				
Direct Programs - Clustered				
Employment Service Cluster: Employment Service/Wagner-Peyser Funded Activities	FDEO/ FDOE	17.207	44,284,940	19,358,450
Disabled Veterans Outreach Program (DVOP)	FDEO	17.207	6,334,979	1,762,892
Local Veterans Employment Representative Program	FDEO	17.804	4,848,037	1,339,043
Research & Development Cluster:	.520		1,010,001	.,000,0.0
WIA Pilots, Demonstrations, and Research Projects	SU	17.261	2,726	
H-1B Job Training Grants	SU	17.268	1,538,177	983,042
Other Federal Awards	SU	17.UNK	48,335	
WIA Cluster:				
WIA Adult Program	FDEO/ FDOE	17.258	66,432,867	62,983,135
WIA Youth Activities	FDEO/ SCC	17.259	44,376,602	40,747,666
WIA Dislocated Worker Formula Grants	FDEO	17.278	51,708,120	46,112,471
Subtotal - Direct Programs - Clustered		_	\$219,574,783	\$173,286,699
Direct Programs - Not Clustered				
Labor Force Statistics	FDEO	17.002	2,593,971	
Unemployment Insurance	FDEO/ FDOR	17.225	1,496,699,684	9,901,923
ARRA - Unemployment Insurance	FDEO	17.225	2,959,544	4 004 504
Senior Community Service Employment Program	FDOEA	17.235	5,035,906	4,691,524
Trade Adjustment Assistance	FDEO/ FDOE/ SCC	17.245	4,554,088	3,368,792
WIA Dislocated Workers	FDEO	17.260	28,187	24,555
WIA Pilots, Demonstrations, and Research Projects	FDEO	17.261	379,790	044.044
National Farmworker Jobs Program	FDOE/ SCC	17.264	3,777,340	244,911
H-1B Job Training Grants	SCC	17.268	620,554	
Community Based Job Training Grants	SCC	17.269	1,274,277	
Work Opportunity Tax Credit Program (WOTC)	FDEO FDEO	17.271 17.273	331	
Temporary Labor Certification for Foreign Workers Youthbuild	SCC	17.273	478,443 433,270	68,983
	FDEO	17.274	,	•
Workforce Investment Act (WIA) National Emergency Grants Workforce Investment Act (WIA) Dislocated Worker National Reserve	FDEO	17.277	1,145,052 9,162	1,101,859
Demonstration Grants	TDLO	17.200	9,102	
Trade Adjustment Assistance Community College and Career Training (TAACCCT) Grants	scc	17.282	8,458,166	23,000
Occupational Safety and Health Susan Harwood Training Grants	SCC	17.502	441,539	
Consultation Agreements	SU	17.504	2,146,210	
Mine Health and Safety Education and Training	SCC	17.602	61,737	
Homeless Veterans Reintegration Project	SU	17.805	233,162	
Subtotal - Direct Programs - Not Clustered		_	\$1,531,330,413	\$19,425,547
Indirect Programs - Clustered				
Employment Service Cluster:	000/011	47.007	100.071	
Employment Service/Wagner-Peyser Funded Activities	SCC/ SU	17.207	102,971	
Disabled Veterans Outreach Program (DVOP)	SCC	17.801	14,167	
Local Veterans Employment Representative Program	SCC	17.804	6,918	
Research & Development Cluster: Workforce Innovation Fund	SU	17.283	2,653	
WIA Cluster:	000/01/	4= 0=0	100 100	400.050
WIA Adult Program	SCC/SU	17.258	463,136	100,650
WIA Youth Activities	SCC	17.259	514,811	
WIA Dislocated Worker Formula Grants	SCC	17.278 _	113,800	0.100.050
Subtotal - Indirect Programs - Clustered		-	\$1,218,456	\$100,650
Indirect Programs - Not Clustered	200	17 005	04.040	
Unemployment Insurance	SCC SCC	17.225 17.245	94,813	
Trade Adjustment Assistance ARRA - WIA Dislocated Workers	SCC	17.245	1,757,563 5,137	
H-1B Job Training Grants	SCC	17.268	527,693	
Youthbuild	SCC	17.206	57,292	
routiDullu	300	17.274	37,292	

FEDERAL AWARDING AGENCY / PROGRAM NAME	ADMINISTERING AGENCY	CFDA#	2013-2014 EXPENDITURES	2013-2014 TRANSFERS TO SUBRECIPIENTS
Trade Adjustment Assistance Community College and Career Training (TAACCCT) Grants	SCC	17.282	2,327,809	
Other Federal Awards	SU	17.UNK	577	
Subtotal - Indirect Programs - Not Clustered		_	\$4,770,884	
Subtotal - U. S. Department of Labor		=	\$1,756,894,536	\$192,812,896
U. S. Department of State				
Direct Programs - Clustered				
Research & Development Cluster:				
One-Time International Exchange Grant Program	SU	19.014	55,426	2,630
International Education Training and Research	SU SU	19.430 19.703	91,169 975,131	238,000
Criminal Justice Systems Bureau of Western Hemisphere Affairs (WHA) Grant Programs (including	SU	19.750	299,273	230,000
Energy and Climate Partnership for the Americas)	00	10.700	200,210	
Other Federal Awards	SU	19.UNK	39,184	
Subtotal - Direct Programs - Clustered		<u>=</u>	\$1,460,183	\$240,630
Direct Programs - Not Clustered				
Public Diplomacy Programs	SCC	19.040	49,931	
Academic Exchange Programs - Teachers	SU	19.408	251,616	
Subtotal - Direct Programs - Not Clustered		_	\$301,547	
Indirect Programs - Clustered				
Research & Development Cluster:				
Academic Exchange Programs - Undergraduate Programs	SU	19.009	25,724	
Environmental and Scientific Partnerships and Programs	SU	19.017	13,213	
Academic Exchange Programs - Teachers	SU	19.408	182,802	11,014
Other Federal Awards	SU	19.UNK	48,335	
Subtotal - Indirect Programs - Clustered		_	\$270,074	\$11,014
Indirect Programs - Not Clustered One-Time International Exchange Grant Program	SCC	19.014	435,789	
Academic Exchange Programs - Graduate Students	SCC	19.400	53,524	
Academic Exchange Programs - English Language Programs	SCC	19.421	20,025	
Other Federal Awards	SU	19.UNK	258,060	
Subtotal - Indirect Programs - Not Clustered		_	\$767,398	
Subtotal - U. S. Department of State		_	\$2,799,202	\$251,644
U. S. Department of Transportation				
Direct Programs - Clustered				
Federal Transit Cluster:	FDOT	20 500	E2 202 644	
Federal Transit Capital Investment Grants Highway Planning and Construction Cluster:	FDOT	20.500	52,292,641	
Highway Planning and Construction Highway Planning and Construction	FDEP/ FDOS/ FDOT/ SU	20.205	2,005,457,287	162,302,307
ARRA - Highway Planning and Construction	FDOT	20.205	41,675,986	,,
Recreational Trails Program	FDACS/ FDEP	20.219	3,830,981	3,802,387
Highway Safety Cluster:				
State and Community Highway Safety	FDHSMV/ FDOT/ JAC/ SCC/ SU	20.600	20,359,723	5,975,424
Alcohol Impaired Driving Countermeasures Incentive Grants I	FDHSMV/ FDLE/ FDOT/ JAC/ SCC	20.601	3,793,638	2,434,026
Occupant Protection Incentive Grants	FDOT	20.602	0	
State Traffic Safety Information System Improvement Grants	FDHSMV/ FDOH/ FDOT	20.610	990,557	620,539
Incentive Grant Program to Increase Motorcyclist Safety	FDOT	20.612	279,230	279,230
Research & Development Cluster:				
Aviation Research Grants	SU	20.108	90,072	
Air Transportation Centers of Excellence	SU	20.109	259,497	25,577
Highway Research and Development Program	SU	20.200	442,754	363,477
Highway Planning and Construction	SU	20.205	1,708,694	38,697
Highway Training and Education Formula Grants for Rural Areas	SU SU	20.215 20.509	38,510 177,216	
i omidia Oranto foi Mulai Aleas	30	20.009	111,210	

FEDERAL AWARDING AGENCY / PROGRAM NAME	ADMINISTERING AGENCY	CFDA#	2013-2014 EXPENDITURES	2013-2014 TRANSFERS TO SUBRECIPIENTS
Public Transportation Research	SU	20.514	1,266,070	
State and Community Highway Safety	SU	20.600	857,255	
State Traffic Safety Information System Improvement Grants	SU	20.610	398,313	
University Transportation Centers Program	SU	20.701	4,782,792	1,392,021
Other Federal Awards	SU	20.701 20.UNK	1,751,372	22,995
Transit Services Programs Cluster:	30	20.0NN	1,731,372	22,995
Enhanced Mobility for Seniors and Individuals with Disabilities	FDOT/ SU	20.513	6,919,092	6,489,081
Job Access and Reverse Commute Program	FDOT	20.516	2,688,387	0,100,001
New Freedom Program	FDOT/ SU	20.521	2,452,838	
Subtotal - Direct Programs - Clustered		_	\$2,152,512,905	\$183,745,761
Direct Programs - Not Clustered		_		
Airport Improvement Program	FDOT/ SCC	20.106	2,575,991	
Highway Research and Development Program	SCC/ SU	20.200	97,617	
Highway Training and Education	SU	20.215	57,480	
National Motor Carrier Safety	FDHSMV	20.218	8,248,013	
Commercial Drivers License Program Improvement Grant	FDHSMV	20.232	17,442	
Safety Data Improvement Program	FDHSMV	20.234	534,369	
Commercial Motor Vehicle Operator Training Grants	SCC	20.235	67,007	
Commercial Vehicle Information Systems and Networks	FDOT	20.237	1,367,265	
Fuel Tax Evasion-Intergovernmental Enforcement Effort	FDOR	20.240	7,251	
Railroad Safety	FDOT	20.301	57,819	
Metropolitan Transportation Planning	FDOT	20.505	7,576,709	7,576,709
ARRA - Formula Grants for Rural Areas	FDOT	20.509	780,926	780,926
Formula Grants for Rural Areas	FDOT	20.509	13,663,191	13,663,191
Public Transportation Research	SU	20.509	1,882	13,003,191
·	FDOT	20.514	850,755	850,755
State Planning and Research				,
National Highway Traffic Safety Administration (NHTSA) Discretionary Safety Grants	FDHSMV/ FDOT	20.614	191,485	18,155
National Priority Safety Programs	FDLE/ FDOT	20.616	1,325,275	1,264,325
University Transportation Centers Program	SU	20.701	142	
Interagency Hazardous Materials Public Sector Training and Planning Grants	FEOG	20.703	671,727	582,410
Assistance to small and disadvantaged businesses	SCC	20.910	192,939	
Other Federal Awards	SU	20.UNK	1,210,983	21,438
Subtotal - Direct Programs - Not Clustered		_	\$39,496,268	\$24,757,909
Indirect Programs - Clustered				
Highway Planning and Construction Cluster:				
Highway Planning and Construction	SU	20.205	95,260	
Research & Development Cluster:	011	00.400	00.047	
Air Transportation Centers of Excellence	SU	20.109	36,217	40.400
Highway Research and Development Program	SU	20.200	230,958	48,133
Highway Planning and Construction	SU	20.205	215,187	62,303
Highway Training and Education	SU	20.215	1,786	
Formula Grants for Rural Areas	SU	20.509	38,154	
Public Transportation Research	SU	20.514	51,137	
Paul S. Sarbanes Transit in the Parks	SU	20.520	156,821	
University Transportation Centers Program	SU	20.701	574,913	
Other Federal Awards	SU	20.UNK	479,532	
Subtotal - Indirect Programs - Clustered		_	\$1,879,965	\$110,436
Indirect Programs - Not Clustered Highway Research and Development Program	SU	20.200	455	
Metropolitan Transportation Planning	SU	20.505	33,988	
Public Transportation Research	SU	20.514	93,083	
Other Federal Awards	SU	20.UNK	208,940	
Subtotal - Indirect Programs - Not Clustered		_	\$336,466	
Subtotal - U. S. Department of Transportation		_	\$2,194,225,604	\$208,614,106
U. S. Office of Personnel Management				

FEDERAL AWARDING AGENCY / PROGRAM NAME	ADMINISTERING AGENCY	CFDA#	2013-2014 EXPENDITURES	2013-2014 TRANSFERS TO SUBRECIPIENTS
Direct Programs - Not Clustered Federal Civil Service Employment	SU	27.001	1,425,993	
Federal Employment Assistance for Veterans	SU	27.001	1,425,995	
Intergovernmental Personnel Act (IPA) Mobility Program	SU	27.002	32,266	
Subtotal - Direct Programs - Not Clustered		_	\$1,468,561	
Indirect Programs - Clustered		_	¥ 1, 12 2, 22 1	
Research & Development Cluster: Federal Civil Service Employment	SU	27.001	3,289	
Subtotal - Indirect Programs - Clustered		_	\$3,289	
Subtotal - U. S. Office of Personnel Management		=	\$1,471,850	
U. S. General Services Administration		-	. , , ,	
Direct Programs - Clustered Research & Development Cluster: Donation of Federal Surplus Personal Property (1)	SU	39.003	5,159	
Subtotal - Direct Programs - Clustered		_	\$5,159	
Direct Programs - Not Clustered		_	φ5,159	
Donation of Federal Surplus Personal Property (1) Election Reform Payments	FDHSMV/ FDMS FDOS	39.003 39.011	11,394,823 166,909	
Subtotal - Direct Programs - Not Clustered		-	\$11,561,732	
Subtotal - U. S. General Services Administration		=	\$11,566,891	
		_	Ψ11,000,001	
Library of Congress Direct Programs - Clustered				
Research & Development Cluster: Other Federal Awards	SU	42.UNK	137,312	
Subtotal - Direct Programs - Clustered	00	-	\$137,312	
•		_	\$137,312	
Subtotal - Library of Congress		_	\$137,312	
National Aeronautics and Space Administration				
Direct Programs - Clustered Research & Development Cluster:				
Science	SCC/ SU	43.001	5,269,544	282,978
Aeronautics	SU	43.002	428,402	,_,
Exploration	SU	43.003	103,927	
Space Operations	SU	43.007	639,046	
Education	SU	43.008	83,902	
Cross Agency Support	SU	43.009	408,924	18,812
Other Federal Awards	SU	43.UNK	4,871,665	2,791,727
Subtotal - Direct Programs - Clustered		_	\$11,805,410	\$3,093,517
Direct Programs - Not Clustered				
Science	SCC/ SU	43.001	174,213	27,415
Aeronautics	FFWCC/ SU	43.002	28,311	
Exploration	SU	43.003	30,817	
Space Operations	SU	43.007	34,194	
Education	SU	43.008	59,840	
Cross Agency Support	SU	43.009	9,374	
Other Federal Awards	SU	43.UNK	103,560	007.445
Subtotal - Direct Programs - Not Clustered		=	\$440,309	\$27,415
Indirect Programs - Clustered Research & Development Cluster:				
Science	SU	43.001	756,529	63,452
Aeronautics	SU	43.002	341,558	00,102
Exploration	SU	43.003	353,004	166,244
Space Operations	SU	43.007	36,419	100,277
Cross Agency Support	SU	43.009	67,981	
Construction & Environmental Compliance & Remediation	SU	43.010	23,445	

Subtotal - Indirect Programs - Not Clustered \$3,64 Indirect Programs - Not Clustered SU 43.001 2.2 Education SU 43.001 2.2 Subtotal - Indirect Programs - Not Clustered SU 43.008 Subtotal - National Aeronautics and Space Administration \$5.59 National Foundation on the Arts and the Humanities Direct Programs - Clustered Research & Development Cluster: Promotion of the Arts Grants to Organizations and Individuals SU 45.024 1* Promotion of the Humanities Division of Preservation and Access SU 45.160 5* Promotion of the Humanities Fellowships and Stipends SU 45.160 5* Promotion of the Humanities Pellowships and Stipends SU 45.160 5* Promotion of the Humanities Pellowships and Stipends SU 45.160 5* Promotion of the Humanities Pellowships and Stipends SU 45.160 5* Promotion of the Humanities Pellowships and Stipends SU 45.160 5* Promotion of the Humanities Office of Digital Humanities SU 45.164 <th< th=""><th>8,322 8,748 17,258 \$238,444 2,366 1,326 23,692 16,669 \$3,359,376 7,776 5,025 5,000 0,345 7,667 0,977 6,500 5,000</th></th<>	8,322 8,748 17,258 \$238,444 2,366 1,326 23,692 16,669 \$3,359,376 7,776 5,025 5,000 0,345 7,667 0,977 6,500 5,000
Subtotal - Indirect Programs - Not Clustered \$3,64 Indirect Programs - Not Clustered SU 43.001 2.2 Education SU 43.001 2.2 Subtotal - Indirect Programs - Not Clustered SU 43.008 Subtotal - National Aeronautics and Space Administration \$5,91 National Foundation on the Arts and the Humanities Direct Programs - Clustered **** Research & Development Cluster: **** Promotion of the Arts Grants to Organizations and Individuals SU 45.024 1*** Promotion of the Humanities Division of Preservation and Access SU 45.160 5** Promotion of the Humanities Fellowships and Stipends SU 45.160 5** Promotion of the Humanities Pellowships and Stipends SU 45.164 18** Promotion of the Humanities Pellowships and Stipends SU 45.164 18** Promotion of the Humanities Pellowships and Stipends SU 45.164 18** Promotion of the Humanities Office of Digital Humanities SU 45.164 18** Promotion of the Humanities Program <	17,258 \$238,444 2,366 1,326 23,692 16,669 \$3,359,376 7,776 5,025 5,000 0,345 7,667 0,977
Indirect Programs - Not Clustered SU 43.001 2.5	2,366 1,326 23,692 16,669 \$3,359,376 7,776 5,025 5,000 0,345 7,667 0,977
Science SU 43.001 22 Education SU 43.008 2 Subtotal - Indirect Programs - Not Clustered \$2 \$2 Subtotal - National Aeronautics and Space Administration \$15,91 National Foundation on the Arts and the Humanities \$15,91 Direct Programs - Clustered \$15,91 Research & Development Cluster: \$1 Promotion of the Arts Grants to Organizations and Individuals \$U 45,024 1 Promotion of the Humanities Division of Preservation and Access \$U 45,149 111 Promotion of the Humanities Pellowships and Stipends \$U 45,160 5 Promotion of the Humanities Pellowships and Stipends \$U 45,161 16 Promotion of the Humanities Public Programs \$U 45,161 16 Promotion of the Humanities Office of Digital Humanities \$U 45,310 19 National Leadership Grants \$U 45,310 19 National Leadership Grants \$U 45,312 2 Laura Bush 21st Century Librarian Program \$U 45,312	1,326 23,692 16,669 \$3,359,376 7,776 5,025 5,000 0,345 7,667 0,977
Education SU 43.008 Subtotal - Indirect Programs - Not Clustered \$2 Subtotal - National Aeronautics and Space Administration \$15,91 National Foundation on the Arts and the Humanities \$15,91 Direct Programs - Clustered \$15,91 Research & Development Cluster: \$15,024 1 Promotion of the Arts Grants to Organizations and Individuals \$U 45,024 1 Promotion of the Humanities Division of Preservation and Access \$U 45,149 11 Promotion of the Humanities Pellowships and Stipends \$U 45,160 5 Promotion of the Humanities Research \$U 45,161 16 Promotion of the Humanities Public Programs \$U 45,161 16 Promotion of the Humanities Office of Digital Humanities \$U 45,164 18 Promotion of the Humanities Office of Digital Humanities \$U 45,310 19 National Leadership Grants \$U 45,312 2 Laura Bush 21st Century Librarian Program \$U 45,313 12 Subtotal - Direct Programs - Clustered \$D	1,326 23,692 16,669 \$3,359,376 7,776 5,025 5,000 0,345 7,667 0,977
Subtotal - Indirect Programs - Not Clustered Subtotal - National Aeronautics and Space Administration National Foundation on the Arts and the Humanities Direct Programs - Clustered Research & Development Cluster: Promotion of the Arts Grants to Organizations and Individuals Promotion of the Humanities Division of Preservation and Access SU 45.149 11: Promotion of the Humanities Fellowships and Stipends SU 45.160 5: Promotion of the Humanities Research SU 45.161 16: Promotion of the Humanities Public Programs SU 45.164 18: Promotion of the Humanities Office of Digital Humanities SU 45.310 19: National Leadership Grants Laura Bush 21st Century Librarian Program Su 45.312 2: Laura Bush 21st Century Librarian Program Direct Programs - Not Clustered Promotion of the Arts Grants to Organizations and Individuals Promotion of the Humanities Division of Preservation and Access SU 45.024 16: Promotion of the Humanities Division of Preservation and Access SU 45.024 16: Promotion of the Humanities Division of Preservation and Access SU 45.025 74: Promotion of the Humanities Division of Preservation and Access SU 45.160 44: Promotion of the Humanities Research	23,692 16,669 \$3,359,376 7,776 5,025 5,000 0,345 7,667 0,977
Subtotal - National Aeronautics and Space Administration National Foundation on the Arts and the Humanities Direct Programs - Clustered Research & Development Cluster: Promotion of the Arts Grants to Organizations and Individuals Promotion of the Humanities Division of Preservation and Access SU 45.149 11: Promotion of the Humanities Fellowships and Stipends SU 45.160 5: Promotion of the Humanities Research SU 45.161 16: Promotion of the Humanities Public Programs SU 45.164 18: Promotion of the Humanities Office of Digital Humanities SU 45.169 5: Grants to States SU 45.310 19: National Leadership Grants Laura Bush 21st Century Librarian Program Subtotal - Direct Programs - Clustered Direct Programs - Not Clustered Promotion of the Arts Grants to Organizations and Individuals Promotion of the Arts Partnership Agreements FDOS/ SCC/ SU 45.025 74: Promotion of the Humanities Pilowships and Stipends SU 45.160 44 Promotion of the Humanities Pilowships and Stipends SU 45.160 44 Promotion of the Humanities Pilowships and Stipends SU 45.160 44 Promotion of the Humanities Pilowships and Stipends SU 45.160 44 Promotion of the Humanities Research SU 45.161 55	7,776 5,025 0,345 7,667 0,977
National Foundation on the Arts and the Humanities Direct Programs - Clustered Research & Development Cluster: Promotion of the Arts Grants to Organizations and Individuals Promotion of the Humanities Division of Preservation and Access SU 45.149 11: Promotion of the Humanities Fellowships and Stipends SU 45.160 5: Promotion of the Humanities Research Promotion of the Humanities Public Programs SU 45.161 16: Promotion of the Humanities Public Programs SU 45.164 18: Promotion of the Humanities Office of Digital Humanities SU 45.169 5: Grants to States SU 45.310 19: National Leadership Grants Laura Bush 21st Century Librarian Program SU 45.312 2: Subtotal - Direct Programs - Clustered Direct Programs - Not Clustered Promotion of the Arts Grants to Organizations and Individuals Promotion of the Arts Partnership Agreements FDOS/ SCC 45.025 74: Promotion of the Humanities Division of Preservation and Access SU 45.160 44 Promotion of the Humanities Fellowships and Stipends SU 45.160 44 Promotion of the Humanities Research SU 45.161 5:	7,776 5,025 5,000 0,345 7,667 0,977
Direct Programs - Clustered Research & Development Cluster: Promotion of the Arts Grants to Organizations and Individuals SU 45.024 1 Promotion of the Humanities Division of Preservation and Access SU 45.149 11 Promotion of the Humanities Fellowships and Stipends SU 45.160 5 Promotion of the Humanities Research SU 45.161 16 Promotion of the Humanities Public Programs SU 45.164 18 Promotion of the Humanities Office of Digital Humanities SU 45.169 5 Grants to States SU 45.310 19 National Leadership Grants SU 45.312 2 Laura Bush 21st Century Librarian Program SU 45.313 12 Subtotal - Direct Programs - Clustered SU 45.313 12 Subtotal - Direct Programs - Not Clustered FDOS/ SCC/ SU 45.024 16 Promotion of the Arts Grants to Organizations and Individuals FDOS/ SCC 45.025 74 Promotion of the Humanities Division of Preservation and Access SU 45.149 16 <t< td=""><td>5,025 5,000 0,345 7,667 0,977</td></t<>	5,025 5,000 0,345 7,667 0,977
Research & Development Cluster: Promotion of the Arts Grants to Organizations and Individuals Promotion of the Humanities Division of Preservation and Access SU 45.149 Promotion of the Humanities Fellowships and Stipends Promotion of the Humanities Research Promotion of the Humanities Research Promotion of the Humanities Public Programs SU 45.161 Promotion of the Humanities Office of Digital Humanities SU 45.169 Grants to States SU 45.310 19. National Leadership Grants Laura Bush 21st Century Librarian Program Subtotal - Direct Programs - Clustered Direct Programs - Not Clustered Promotion of the Arts Grants to Organizations and Individuals Promotion of the Arts Partnership Agreements Promotion of the Humanities Division of Preservation and Access SU 45.160 45.024 160 Promotion of the Humanities Division of Preservation and Access SU 45.149 Promotion of the Humanities Fellowships and Stipends SU 45.160 45.160 45.160 45.160 45.160 46.160 47.160 47.160 48.1600 49.1600 49.1600 49.1600 40	5,025 5,000 0,345 7,667 0,977
Promotion of the Humanities Division of Preservation and Access Promotion of the Humanities Fellowships and Stipends Promotion of the Humanities Research Promotion of the Humanities Research Promotion of the Humanities Public Programs Promotion of the Humanities Public Programs Promotion of the Humanities Office of Digital Humanities Su 45.164 Promotion of the Humanities Office of Digital Humanities Su 45.310 Promotion of the Humanities Office of Digital Humanities Su 45.310 Subtonal Leadership Grants Laura Bush 21st Century Librarian Program Subtotal - Direct Programs - Clustered Promotion of the Arts Grants to Organizations and Individuals Promotion of the Arts Partnership Agreements Promotion of the Humanities Division of Preservation and Access Su 45.149 Promotion of the Humanities Fellowships and Stipends Promotion of the Humanities Research Su 45.160 Promotion of the Humanities Research	5,025 5,000 0,345 7,667 0,977
Promotion of the Humanities Fellowships and Stipends SU 45.160 5 Promotion of the Humanities Research SU 45.161 16 Promotion of the Humanities Public Programs SU 45.164 18 Promotion of the Humanities Office of Digital Humanities SU 45.169 5 Grants to States SU 45.310 19 National Leadership Grants SU 45.312 2 Laura Bush 21st Century Librarian Program SU 45.313 12 Subtotal - Direct Programs - Clustered SU 45.313 12 Promotion of the Arts Grants to Organizations and Individuals FDOS/ SCC/ SU 45.024 16 Promotion of the Arts Partnership Agreements FDOS/ SCC 45.025 74 Promotion of the Humanities Division of Preservation and Access SU 45.149 16 Promotion of the Humanities Research SU 45.160 4 Promotion of the Humanities Research SU 45.161 5	0,345 7,667 0,977
Promotion of the Humanities Research SU 45.161 16 Promotion of the Humanities Public Programs SU 45.164 18 Promotion of the Humanities Office of Digital Humanities SU 45.169 5 Grants to States SU 45.310 19 National Leadership Grants SU 45.312 2 Laura Bush 21st Century Librarian Program SU 45.313 12 Subtotal - Direct Programs - Clustered SU 45.313 12 Promotion of the Arts Grants to Organizations and Individuals FDOS/ SCC/ SU 45.024 16 Promotion of the Arts Partnership Agreements FDOS/ SCC 45.025 74 Promotion of the Humanities Division of Preservation and Access SU 45.149 16 Promotion of the Humanities Fellowships and Stipends SU 45.160 4 Promotion of the Humanities Research SU 45.161 5	7,667 0,977
Promotion of the Humanities Public Programs SU 45.164 18 Promotion of the Humanities Office of Digital Humanities SU 45.169 5 Grants to States SU 45.310 19 National Leadership Grants SU 45.312 2 Laura Bush 21st Century Librarian Program SU 45.313 12 Subtotal - Direct Programs - Clustered SU 45.313 12 Promotion of the Arts Grants to Organizations and Individuals FDOS/ SCC/ SU 45.024 16 Promotion of the Arts Partnership Agreements FDOS/ SCC 45.025 74 Promotion of the Humanities Division of Preservation and Access SU 45.149 16 Promotion of the Humanities Fellowships and Stipends SU 45.160 4 Promotion of the Humanities Research SU 45.161 5	0,977
Grants to States SU 45.310 19. National Leadership Grants SU 45.312 2 Laura Bush 21st Century Librarian Program SU 45.313 12 Subtotal - Direct Programs - Clustered \$93 Direct Programs - Not Clustered FDOS/ SCC/ SU 45.024 16 Promotion of the Arts Grants to Organizations and Individuals FDOS/ SCC 45.025 74 Promotion of the Humanities Division of Preservation and Access SU 45.149 16 Promotion of the Humanities Fellowships and Stipends SU 45.160 4 Promotion of the Humanities Research SU 45.161 5	6,500 5.000
National Leadership Grants SU 45.312 2 Laura Bush 21st Century Librarian Program SU 45.313 12 Subtotal - Direct Programs - Clustered \$93 Direct Programs - Not Clustered FDOS/ SCC/ SU 45.024 16 Promotion of the Arts Grants to Organizations and Individuals FDOS/ SCC 45.025 74 Promotion of the Arts Partnership Agreements FDOS/ SCC 45.025 74 Promotion of the Humanities Division of Preservation and Access SU 45.149 16 Promotion of the Humanities Fellowships and Stipends SU 45.160 4 Promotion of the Humanities Research SU 45.161 5	-,
Laura Bush 21st Century Librarian ProgramSU45.31312Subtotal - Direct Programs - Clustered\$93Direct Programs - Not ClusteredFDOS/ SCC/ SU45.02416Promotion of the Arts Grants to Organizations and IndividualsFDOS/ SCC45.02574Promotion of the Arts Partnership AgreementsFDOS/ SCC45.14916Promotion of the Humanities Division of Preservation and AccessSU45.14916Promotion of the Humanities Fellowships and StipendsSU45.1604Promotion of the Humanities ResearchSU45.1615	2,612
Subtotal - Direct Programs - Clustered Direct Programs - Not Clustered Promotion of the Arts Grants to Organizations and Individuals Promotion of the Arts Partnership Agreements Promotion of the Humanities Division of Preservation and Access Promotion of the Humanities Fellowships and Stipends Promotion of the Humanities Research \$93 \$93 \$93 \$94 \$95 \$95 \$95 \$95 \$95 \$95 \$95	3,628
Direct Programs - Not Clustered Promotion of the Arts Grants to Organizations and Individuals Promotion of the Arts Partnership Agreements Promotion of the Humanities Division of Preservation and Access Promotion of the Humanities Fellowships and Stipends Promotion of the Humanities Research SU 45.160 45.160 45.160 55.161	7,470
Promotion of the Arts Grants to Organizations and Individuals FDOS/ SCC/ SU 45.024 160 Promotion of the Arts Partnership Agreements FDOS/ SCC 45.025 740 Promotion of the Humanities Division of Preservation and Access SU 45.149 160 Promotion of the Humanities Fellowships and Stipends SU 45.160 450 Promotion of the Humanities Research SU 45.161 550	32,000 \$10,000
Promotion of the Arts Partnership Agreements FDOS/ SCC 45.025 74. Promotion of the Humanities Division of Preservation and Access SU 45.149 16. Promotion of the Humanities Fellowships and Stipends SU 45.160 4. Promotion of the Humanities Research SU 45.161 5.	
Promotion of the Humanities Division of Preservation and Access SU 45.149 160 Promotion of the Humanities Fellowships and Stipends SU 45.160 450 Promotion of the Humanities Research SU 45.161 550	6,515 17,500
Promotion of the Humanities Fellowships and Stipends SU 45.160 45.160 Promotion of the Humanities Research SU 45.161 55.	3,809 202,466
Promotion of the Humanities Research SU 45.161 5:	9,358 7,477
	5,651 14,514
Promotion of the Humanities Teaching and Learning Resources and SCC 45.162 20 Curriculum Development	6,138
Promotion of the Humanities Public Programs SCC 45.164	322
	6,445 1,646,757
•	7,605 11,150
· •	7,983 3,595 30,298
Subtotal - Direct Programs - Not Clustered \$9,14 Indirect Programs - Clustered	14,898 \$1,922,685
Research & Development Cluster:	
Promotion of the Humanities Division of Preservation and Access SU 45.149	790
	7,107
National Leadership Grants SU 45.312	9,598
<u></u>	27,495
Indirect Programs - Not Clustered Promotion of the Arts Grants to Organizations and Individuals SCC 45.024 1	7,000
·	2,000
·	6,759
Promotion of the Humanities Public Programs SCC 45.164	349
·	2,391
Grants to States SU 45.310 10	7,980
Subtotal - Indirect Programs - Not Clustered \$14	16,479
Subtotal - National Foundation on the Arts and the Humanities \$10,25	50,872 \$1,932,685
National Labor Relations Board	
Direct Programs - Clustered	
Research & Development Cluster: SU 46.UNK	48
Subtotal - Direct Programs - Clustered	

FEDERAL AWARDING AGENCY / PROGRAM NAME	ADMINISTERING AGENCY	CFDA#	2013-2014 EXPENDITURES	2013-2014 TRANSFERS TO SUBRECIPIENTS
Subtotal - National Labor Relations Board		_	\$48	
National Science Foundation		_	ψ+Ο	
Direct Programs - Clustered				
Research & Development Cluster:				
ARRA - Engineering Grants	SU	47.041	529	
Engineering Grants	SU	47.041	14,709,446	165,925
Mathematical and Physical Sciences	SU	47.049	51,855,930	9,688,397
Geosciences	SCC/ SU	47.050	6,318,289	499,419
Computer and Information Science and Engineering	SU	47.070	8,656,749	119,501
Biological Sciences	SCC/ SU	47.074	17,518,135	1,051,150
Social, Behavioral, and Economic Sciences	SU	47.075	2,295,151	
Education and Human Resources	SCC/ SU	47.076	14,933,743	809,363
ARRA - Polar Programs	SU	47.078	26,920	
Polar Programs	SU	47.078	297,270	1,215
Office of International and Integrative Activities	SU	47.079	2,487,920	151,198
ARRA - Office of Cyberinfrastructure	SU	47.080	34,319	0.505.400
Office of Cyberinfrastructure	SU	47.080	3,416,723	2,565,199
ARRA - Trans-NSF Research Support	SU	47.082	7,490,925	79,499
Trans-NSF Research Support	SU	47.082	952,035	165,760
Other Federal Awards	SU	47.UNK	1,379,183	
Subtotal - Direct Programs - Clustered		_	\$132,373,267	\$15,296,626
Direct Programs - Not Clustered				
Engineering Grants	SU	47.041	263,714	
Mathematical and Physical Sciences	SU	47.049	45,753	
Geosciences	SCC/SU	47.050	94,683	
Computer and Information Science and Engineering	SCC/ SU	47.070	464,283	
Biological Sciences	SU	47.074	428,477	3,504
Social, Behavioral, and Economic Sciences	FDOH/ SU	47.075	342,741	
Education and Human Resources	SCC/SU	47.076	6,349,340	630,357
Office of International and Integrative Activities	SU	47.079	88,794	
Trans-NSF Research Support	SU	47.082	100,169	
ARRA - Trans-NSF Research Support Other Federal Awards	SU SU	47.082 47.UNK	2,004	
	30	47.UNK	35,300	
Subtotal - Direct Programs - Not Clustered		=	\$8,215,258	\$633,861
Indirect Programs - Clustered				
Research & Development Cluster:	SU	47.041	2 205 744	
Engineering Grants Mathematical and Physical Sciences	SU	47.041	2,285,744 1,873,442	
Geosciences			, ,	
Computer and Information Science and Engineering	SU SU	47.050 47.070	166,091 466,927	
Biological Sciences	SU	47.074	1,430,736	
Social, Behavioral, and Economic Sciences	SU	47.075	216,741	
Education and Human Resources	SU	47.076	530,803	
Office of International and Integrative Activities	SU	47.079	481,523	
Office of Cyberinfrastructure	SU	47.080	373,553	
Trans-NSF Research Support	SU	47.082	4	
ARRA - Trans-NSF Research Support	SU	47.082	74,167	
Other Federal Awards	SU	47.UNK	251,494	
Subtotal - Indirect Programs - Clustered		_	\$8,151,225	
Indirect Programs - Not Clustered		_	ψο, το τ,220	
Mathematical and Physical Sciences	SU	47.049	71,361	
Geosciences	FFWCC/ SU	47.050	61,595	
Computer and Information Science and Engineering	SCC	47.070	156	
Biological Sciences	SU	47.074	14,494	
Education and Human Resources	FSDB/ SCC/ SU	47.076	174,497	
Office of International and Integrative Activities	SU	47.079	131	
Office of Cyberinfrastructure	SU	47.080	10,028	
			10,020	

FEDERAL AWARDING AGENCY / PROGRAM NAME	ADMINISTERING AGENCY	CFDA#	2013-2014 TEXPENDITURES S	2013-2014 TRANSFERS TO SUBRECIPIENTS
ARRA - Trans-NSF Research Support	SU	47.082	120,047	
Subtotal - Indirect Programs - Not Clustered		_	\$452,309	
Subtotal - National Science Foundation		=	\$149,192,059	\$15,930,487
U. S. Small Business Administration		_	ψ149,192,039	ψ10,930, 4 01
Direct Programs - Clustered Research & Development Cluster: Small Business Development Centers	SU	59.037	2,480,291	19,296
Veterans Business Development	SU	59.044	0	2, 22
Other Federal Awards	SU	59.UNK	0	
Subtotal - Direct Programs - Clustered		_	\$2,480,291	\$19,296
Direct Programs - Not Clustered 7(j) Technical Assistance	SU	59.007	61,658	
Small Business Development Centers	SCC/SU	59.007	4,588,643	225,316
Veterans Business Development	SCC	59.044	183,500	220,010
Other Federal Awards	SCC/ SU	59.UNK	329,840	
Subtotal - Direct Programs - Not Clustered			\$5,163,641	\$225,316
Subtotal - U. S. Small Business Administration		_	\$7,643,932	\$244,612
U. S. Department of Veterans Affairs				
Direct Programs - Clustered				
Research & Development Cluster:	0.1	0.4.000		
Veterans Medical Care Benefits	SU	64.009	30,205	4 400 475
Veterans Prosthetic Appliances	SU SU	64.013 64.018	1,866,418	1,490,175
Sharing Specialized Medical Resources Other Federal Awards	SU	64.UNK	92,335 2,022,145	
Subtotal - Direct Programs - Clustered	00	04.0NIX —	\$4,011,103	\$1,490,175
•		=	φ4,011,103	\$1,490,173
Direct Programs - Not Clustered Grants to States for Construction of State Home Facilities	FDVA	64.005	2,285,106	
Veterans State Domiciliary Care	FDVA	64.014	2,021,047	
Veterans State Nursing Home Care	FDVA	64.015	38,369,453	
Veterans State Hospital Care	SU	64.016	9,292	
Post-9/11 Veterans Educational Assistance	SCC	64.027	3,121,171	
Montgomery GI Bill Selected Reserve; Reserve Educational Assistance Program	SCC	64.032	2,160	
Survivors and Dependents Educational Assistance	SCC	64.117	3,013,916	
Other Federal Awards	SU	64.UNK	62,169	
Subtotal - Direct Programs - Not Clustered		_	\$48,884,314	
Indirect Programs - Clustered Research & Development Cluster:				
Veterans Home Based Primary Care	SU	64.022	47,448	
Subtotal - Indirect Programs - Clustered		-	\$47,448	
Indirect Programs - Not Clustered Other Federal Awards	SU	64.UNK	3,216	
Subtotal - Indirect Programs - Not Clustered		_	\$3,216	
Subtotal - U. S. Department of Veterans Affairs		_ _	\$52,946,081	\$1,490,175
U. S. Environmental Protection Agency				
Direct Programs - Clustered				
Clean Water State Revolving Fund Cluster: Capitalization Grants for Clean Water State Revolving Funds	FDEP	66.458	45,066,000	45,066,000
Drinking Water State Revolving Fund Cluster:		00 1	A	0.5
ARRA - Capitalization Grants for Drinking Water State Revolving Funds	FDEP	66.468	245,723	245,723
Capitalization Grants for Drinking Water State Revolving Funds Research & Development Cluster:	FDEP	66.468	59,209,853	58,736,512

FEDERAL AWARDING AGENCY / PROGRAM NAME	ADMINISTERING AGENCY	CFDA#	2013-2014 EXPENDITURES	2013-2014 TRANSFERS TO SUBRECIPIENTS
Surveys, Studies, Investigations, Demonstrations, and Training Grants and Cooperative Agreements - Section 104(b)(3) of the Clean Water Act	SU	66.436	729,004	21,321
Nonpoint Source Implementation Grants	SU	66.460	213,706	
Water Protection Grants to the States	SU	66.474	31,054	
Gulf of Mexico Program	SU	66.475	111,043	
Science To Achieve Results (STAR) Research Program	SU	66.509	607,780	45,000
Science To Achieve Results (STAR) Fellowship Program	SU	66.514	63,869	
P3 Award: National Student Design Competition for Sustainability	SU	66.516	10,190	
Pollution Prevention Grants Program	SU	66.708	27,841	
Hazardous Waste Management State Program Support	SU	66.801	82,885	
Other Federal Awards	SU	66.UNK	326,431	8,758
Subtotal - Direct Programs - Clustered		_	\$106,877,370	\$104,123,314
Direct Programs - Not Clustered				
Air Pollution Control Program Support	FDOH	66.001	359,501	
State Indoor Radon Grants	FDOH	66.032	142,598	
Surveys, Studies, Research, Investigations, Demonstrations, and Special Purpose Activities Relating to the Clean Air Act	FDEP/ FDOH	66.034	614,434	
State Clean Diesel Grant Program	FDEP	66.040	295,064	295,064
Water Pollution Control State, Interstate, and Tribal Program Support	FDEP/ SU	66.419	210,741	
State Public Water System Supervision	FDEP	66.432	817,954	
Surveys, Studies, Investigations, Demonstrations, and Training Grants and Cooperative Agreements - Section 104(b)(3) of the Clean Water Act	FFWCC	66.436	9,367	400.050
Water Quality Management Planning	FDEP/ FFWCC	66.454	802,371	168,058
Nonpoint Source Implementation Grants	FDACS/ FDEP/ FDOH/ SU	66.460	5,126,312	3,767,957
Regional Wetland Program Development Grants	FDEP	66.461	26,217	
Beach Monitoring and Notification Program Implementation Grants	FDOH	66.472	530,299	
Water Protection Grants to the States	FDEP FDEP/ FFWCC/ SCC	66.474 66.475	32,488	27 240
Gulf of Mexico Program	SU	66.514	134,293 9,840	37,318
Science To Achieve Results (STAR) Fellowship Program Performance Partnership Grants	FDACS/ FDEP/ SU	66.605	12,804,161	870,844
Environmental Information Exchange Network Grant Program and	FDEP	66.608	139,287	070,044
Related Assistance Pollution Prevention Grants Program	FDEP/ SU	66.708	52,764	
Research, Development, Monitoring, Public Education, Training,	FDOH/ SU	66.716	151,986	
Demonstrations, and Studies Superfund State, Political Subdivision, and Indian Tribe Site-Specific	FDEP	66.802	367,455	
Cooperative Agreements				
Underground Storage Tank Prevention, Detection and Compliance Program	FDEP	66.804	739,652	
Leaking Underground Storage Tank Trust Fund Corrective Action Program	FDEP	66.805	2,740,062	
Environmental Workforce Development and Job Training Cooperative Agreements	SCC	66.815	93,140	
State and Tribal Response Program Grants Environmental Education Grants	FDEP FDEP	66.817 66.951	438,283 22,964	5,468
Subtotal - Direct Programs - Not Clustered	IDLI	- 00.931	\$26,661,233	\$5,144,709
Indirect Programs - Clustered		_	\$20,001,233	\$5,144,709
Research & Development Cluster:				
Congressionally Mandated Projects	SU	66.202	35,768	
National Estuary Program	SU	66.456	91,489	
Science To Achieve Results (STAR) Research Program	SU	66.509	79,908	
Office of Research and Development Consolidated Research/Training/Fellowships	SU	66.511	4,425	
Other Federal Awards	SU	66.UNK	154,063	
Subtotal - Indirect Programs - Clustered		_	\$365,653	
Indirect Programs - Not Clustered	211	00 1==		
National Estuary Program	SU	66.456	70,619	
Environmental Education Grants	SU	66.951	3,790	
Other Federal Awards	SU	66.UNK	7,914	

FEDERAL AWARDING AGENCY / PROGRAM NAME	ADMINISTERING AGENCY	CFDA#	2013-2014 EXPENDITURES	2013-2014 TRANSFERS TO SUBRECIPIENTS
Subtotal - Indirect Programs - Not Clustered		=	\$82,323	
Subtotal - U. S. Environmental Protection Agency		_ _	\$133,986,579	\$109,268,023
U. S. Nuclear Regulatory Commission				
Direct Programs - Clustered				
Research & Development Cluster:	011	77.000	04.440	
U. S. Nuclear Regulatory Commission Nuclear Education Grant Program	SU	77.006	81,142	
U.S. Nuclear Regulatory Commission Minority Serving Institutions Program (MSIP)	SU	77.007	159,406	
U.S. Nuclear Regulatory Commission Scholarship and Fellowship	SU	77.008	112,438	
Program				
Other Federal Awards	SU	77.UNK	494,072	
Subtotal - Direct Programs - Clustered		_	\$847,058	
Direct Programs - Not Clustered	SCC/ SU	77.008	42,513	
U.S. Nuclear Regulatory Commission Scholarship and Fellowship Program	300/30	77.000	42,313	
Subtotal - Direct Programs - Not Clustered		_	\$42,513	
Indirect Programs - Clustered		_	Ψ+2,010	
Research & Development Cluster:				
U. S. Nuclear Regulatory Commission Nuclear Education Grant Program	SU	77.006	95,466	
Subtotal - Indirect Programs - Clustered		_	\$95,466	
Subtotal - U. S. Nuclear Regulatory Commission		=	\$985,037	
U. S. Department of Energy		_	******	
Direct Programs - Clustered				
Research & Development Cluster:				
Inventions and Innovations	SU	81.036	208,881	140,000
ARRA - State Energy Program	SU	81.041	71,416	
ARRA - Weatherization Assistance for Low-Income Persons	SU	81.042	124,220	
ARRA - Office of Science Financial Assistance Program	SU	81.049	158,758	
Office of Science Financial Assistance Program	SU	81.049	11,788,198	783,187
University Coal Research	SU	81.057	132,310	
Conservation Research and Development	SU	81.086	433,731	94,550
ARRA - Conservation Research and Development	SU SU	81.086 81.087	24,703	442 244
Renewable Energy Research and Development Fossil Energy Research and Development	SU	81.089	3,143,801 161,911	443,344 12,788
Office of Environmental Waste Processing	SU	81.104	3,339,937	12,700
Stewardship Science Grant Program	SU	81.112	414,352	
Defense Nuclear Nonproliferation Research	SU	81.113	186,453	9,285
State Energy Program Special Projects	SU	81.119	221,350	,
Nuclear Energy Research, Development and Demonstration	SU	81.121	271,611	
ARRA - Electricity Delivery and Energy Reliability, Research, Development and Analysis	SU	81.122	1,041	
National Nuclear Security Administration (NNSA) Minority Serving Institutions (MSI) Program	SU	81.123	448,711	92,034
Predictive Science Academic Alliance Program	SU	81.124	387,820	9,334
Advanced Research and Projects Agency - Energy Financial Assistance Program	SU	81.135	3,084,369	840,869
Other Federal Awards	SU	81.UNK	3,627,379	710,951
Subtotal - Direct Programs - Clustered		_	\$28,230,952	\$3,136,342
Direct Programs - Not Clustered				
ARRA - State Energy Program	FDACS	81.041	15,630,746	15,237,256
State Energy Program	FDACS	81.041	1,148,907	86,016
ARRA - Weatherization Assistance for Low-Income Persons	FDEO	81.042	423,508	33,230
Weatherization Assistance for Low-Income Persons	FDEO/ SU	81.042	4,793,030	4,444,785
Office of Science Financial Assistance Program	SCC/SU	81.049	213,322	
Conservation Research and Development	SU	81.086	43,480	
Nuclear Energy Research, Development and Demonstration	SU	81.121	54,479	

FEDERAL AWARDING AGENCY / PROGRAM NAME	ADMINISTERING AGENCY	CFDA#	2013-2014 EXPENDITURES	2013-2014 TRANSFERS TO SUBRECIPIENTS
ARRA - Electricity Delivery and Energy Reliability, Research, Development and Analysis	FPSC	81.122	196,982	
ARRA - Energy Efficiency and Conservation Block Grant Program (EECBG) (1)	FDACS	81.128	6,094,131	5,239,928
Energy Efficiency and Conservation Block Grant Program (EECBG) (1)	FDMS	81.128	573,959	
Subtotal - Direct Programs - Not Clustered		_	\$29,172,544	\$25,041,215
Indirect Programs - Clustered		_		_
Research & Development Cluster: ARRA - Office of Science Financial Assistance Program	SU	81.049	450,198	
Office of Science Financial Assistance Program	SU	81.049	1,508,342	10,313
ARRA - Conservation Research and Development	SU	81.086	83	
Renewable Energy Research and Development	FDEP/ SU	81.087	1,452,770	62,155
Fossil Energy Research and Development	SU	81.089	263,937	
Energy Efficiency and Renewable Energy Information Dissemination, Outreach, Training and Technical Analysis/Assistance	SU	81.117	2,921	
State Energy Program Special Projects	SU	81.119	28,691	
Nuclear Energy Research, Development and Demonstration	SU	81.121	203,073	
Electricity Delivery and Energy Reliability, Research, Development and Analysis.	SU	81.122	115,453	
ARRA - Electricity Delivery and Energy Reliability, Research, Development and Analysis National Nuclear Security Administration (NNSA) Minority Serving	SU SU	81.122 81.123	41,765 348,668	
Institutions (MSI) Program				
ARRA - Geologic Sequestration Site Characterization	SU	81.132	2,204	
ARRA - Industrial Carbon Capture and Storage (CCS) Application	SU	81.134	14,940	
Advanced Research and Projects Agency - Energy Financial Assistance Program	SU	81.135	232,795	
ARRA - Advanced Research and Projects Agency - Energy Financial Assistance Program	SU	81.135	11,742	
ARRA - Other Federal Awards	SU	81.UNK	886,354	
Other Federal Awards	SU	81.UNK	3,684,733	
Subtotal - Indirect Programs - Clustered		_	\$9,248,669	\$72,468
Indirect Programs - Not Clustered	CII	04.040	4.000	
Office of Science Financial Assistance Program	SU SU	81.049 81.087	1,638	
Renewable Energy Research and Development Electricity Delivery and Energy Reliability, Research, Development and	SCC	81.122	1,296 94,056	
Analysis ARRA - Electricity Delivery and Energy Reliability, Research,	SU	81.122	15,424	
Development and Analysis Other Federal Awards	SU	81.UNK	198,454	
	30	01.0NK		
Subtotal - Indirect Programs - Not Clustered		=	\$310,868	
Subtotal - U. S. Department of Energy		_	\$66,963,033	\$28,250,025
U. S. Department of Education				
Direct Programs - Clustered				
Research & Development Cluster: National Resource Centers Program for Foreign Language and Area Studies or Foreign Language and International Studies Program and Foreign Language and Area Studies Fellowship Program	SU	84.015	318,194	88,757
Special Education Grants to States	SU	84.027	2,498,306	
Higher Education Institutional Aid	SU	84.031	3,844,903	1,029,901
TRIO Student Support Services	SU	84.042	291,966	
Fund for the Improvement of Postsecondary Education	SU	84.116	174,830	8,484
Minority Science and Engineering Improvement	SU	84.120	59	
National Institute on Disability and Rehabilitation Research	SU	84.133	74,880	
Special Education Preschool Grants	SU	84.173	407,275	
Special Education-Grants for Infants and Families	SU	84.181	414,406	
Safe and Drug-Free Schools and Communities National Programs	SU	84.184	19,475	
Bilingual Education Professional Development	SU	84.195	987	
Graduate Assistance in Areas of National Need	SU	84.200	274,144	

FEDERAL AWARDING AGENCY / PROGRAM NAME	ADMINISTERING AGENCY	CFDA#	2013-2014 EXPENDITURES	2013-2014 TRANSFERS TO SUBRECIPIENTS
TDIO MANAGED AND AND AND AND AND AND AND AND AND AN	011	04.047	004.000	
TRIO McNair Post-Baccalaureate Achievement	SU	84.217	234,280	
Centers for International Business Education	SU	84.220	192,146	
Projects with Industry	SU	84.234	978,931	533,702
Education Research, Development and Dissemination	SU	84.305	8,797,355	573,961
Research in Special Education	SU	84.324	3,679,839	484,491
Special Education - Personnel Development to Improve Services and Results for Children with Disabilities	SU	84.325	1,783,493	
Child Care Access Means Parents in School	SU	84.335	379,977	
Mathematics and Science Partnerships	SU	84.366	5,836,240	1,377,725
Improving Teacher Quality State Grants	SU	84.367	905,430	487,379
ARRA - State Fiscal Stabilization Fund (SFSF) - Race-to-the-Top Incentive Grants	SU	84.395	10,716,894	6,160,899
Transition Programs for Students with Intellectual Disabilities into Higher Education	SU	84.407	1,298	
Race to the Top - Early Learning Challenge	SU	84.412	384,263	
Graduate Research Opportunities for Minority Students (Minorities and Retirement Security Program)	SU	84.414	16,594	
Other Federal Awards School Improvement Grants Cluster:	SU	84.UNK	9,518,503	4,422,923
School Improvement Grants	FDOE	84.377	27,913,139	26,976,570
ARRA - School Improvement Grants	FDOE/ SU	84.388	14,431,268	13,984,165
Special Education Cluster (IDEA):			, ,	, ,
Special Education Grants to States	FDOC/ FDOE/ FSDB/ SCC/ SU	84.027	644,099,001	614,706,887
Special Education Preschool Grants	FDOE/ FSDB/ SU	84.173	17,355,262	17,296,945
Statewide Data Systems Cluster:				
Statewide Data Systems	FDOE	84.372	105,740	
ARRA - Statewide Data Systems	FDOE	84.384	2,152,132	2,317
Student Financial Assistance Cluster:				
Federal Supplemental Educational Opportunity Grants	SCC/SU	84.007	20,472,045	
ARRA - Federal Work-Study Program	SCC	84.033	876,639	
Federal Work-Study Program	SCC/ SU	84.033	21,794,196	
Perkins Loan Cancellations	SCC/ SU	84.037	216,505	
Federal Perkins Loan Program Federal Capital Contributions	SCC/ SU	84.038	78,947,643	
Federal Pell Grant Program	SCC/ SU	84.063	1,313,280,774	
Federal Direct Student Loans	SCC/SU	84.268	2,213,227,813	
Teacher Education Assistance for College and Higher Education Grants (TEACH Grants)	SCC/SU	84.379	817,411	
Postsecondary Education Scholarships for Veterans Dependents	SU	84.408	9,526	
Teacher Incentive Fund Cluster:				
Teacher Incentive Fund	SU	84.374	28,009	
Teacher Quality Partnership Grants Cluster: Teacher Quality Partnership Grants	SCC	84.336	1,393	
TRIO Cluster:				
TRIO Student Support Services	SCC/SU	84.042	6,234,914	
TRIO Talent Search	SCC/SU	84.044	3,025,167	
TRIO Upward Bound	SCC/SU	84.047	5,271,602	
TRIO Educational Opportunity Centers	SCC	84.066	1,171,718	
TRIO McNair Post-Baccalaureate Achievement	SU	84.217	378,702	
Subtotal - Direct Programs - Clustered		_	\$4,423,555,267	\$688,135,106
Direct Programs - Not Clustered				
Adult Education - Basic Grants to States	FDOC/ FDOE/ SCC/ SU	84.002	45,991,486	34,692,572
Title I Grants to Local Educational Agencies	FDOE/ FSDB/ SCC/ SU	84.010	728,995,434	719,800,511
Migrant Education State Grant Program	FDOE	84.011	236,820	2,269
Title I State Agency Program for Neglected and Delinquent Children and Youth	FDOC/ FDOE	84.013	1,581,367	96,026
National Resource Centers Program for Foreign Language and Area Studies or Foreign Language and International Studies Program and Foreign Language and Area Studies Fellowship Program	SU	84.015	1,133,258	
Undergraduate International Studies and Foreign Language Programs	SCC/SU	84.016	119,535	
Overseas Programs - Group Projects Abroad	SU	84.021	26,079	

FEDERAL AWARDING AGENCY / PROGRAM NAME	ADMINISTERING AGENCY	CFDA#	2013-2014 EXPENDITURES	2013-2014 TRANSFERS TO SUBRECIPIENTS
Overseas Programs - Doctoral Dissertation Research Abroad	SU	84.022	55,374	
Higher Education Institutional Aid	SCC/ SU	84.031	20,549,852	
Federal Family Education Loans	FDOE	84.032	146,653,803	
Impact Aid Facilities Maintenance	SU	84.040	10,789	
Career and Technical Education - Basic Grants to States	FDOC/ FDOE/ FSDB/ SCC/ SU	84.048	57,555,654	32,164,979
Leveraging Educational Assistance Partnership	SCC	84.069	2,039,913	
Fund for the Improvement of Postsecondary Education	SCC/SU	84.116	356,691	113,139
Minority Science and Engineering Improvement	SCC/SU	84.120	458,521	
Rehabilitation Services Vocational Rehabilitation Grants to States	FDOE/ SU	84.126	178,689,791	
National Institute on Disability and Rehabilitation Research	SU	84.133	14,976	
Migrant Education High School Equivalency Program	SCC/ SU	84.141	794,515	
College Housing and Academic Facilities Loans	SU	84.142	2,609,000	
Migrant Education Coordination Program	FDOE	84.144	41,252	41,252
Migrant Education College Assistance Migrant Program	SU	84.149	393,450	
Independent Living State Grants	FDOE	84.169	3,869,817	
Rehabilitation Services Independent Living Services for Older Individuals Who are Blind	FDOE/ SCC	84.177	1,333,261	
Special Education-Grants for Infants and Families	FDOE/ FDOH/ SU	84.181	30,618,593	12,360,119
Safe and Drug-Free Schools and Communities National Programs	SU	84.184	40,636	
Supported Employment Services for Individuals with the Most Significant Disabilities	FDOE	84.187	1,964,791	
Bilingual Education Professional Development	SU	84.195	127,780	
Education for Homeless Children and Youth	FDOE	84.196	3,401,626	3,401,626
Graduate Assistance in Areas of National Need	SU	84.200	105,938	
Fund for the Improvement of Education	SU	84.215	3,783	
Centers for International Business Education	SCC/ SU	84.220	211,632	
Assistive Technology	FDOE	84.224	599,134	
Rehabilitation Training State Vocational Rehabilitation Unit In-Service Training	FDOE	84.265	113,467	
Charter Schools	FDEP/ FDOE/ SCC/ SU	84.282	15,551,944	14,332,059
Twenty-First Century Community Learning Centers	FDOE/ SCC/ SU	84.287	51,795,723	48,988,099
Education Research, Development and Dissemination	SU	84.305	243,884	
Special Education - State Personnel Development	FDOE/ SU	84.323	1,157,721	461,231
Research in Special Education	SU	84.324	627,932	
Special Education - Personnel Development to Improve Services and Results for Children with Disabilities	SCC/ SU	84.325	7,742,320	1,272,128
Special Education Technical Assistance and Dissemination to Improve Services and Results for Children with Disabilities	SU	84.326	660,298	205,423
Gaining Early Awareness and Readiness for Undergraduate Programs	FDOE/ SCC	84.334	2,596,458	
Child Care Access Means Parents in School	SCC/ SU	84.335	614,503	
Rural Education	FDOE	84.358	2,519,059	2,375,680
English Language Acquisition State Grants	FDOE	84.365	39,621,092	36,013,513
Mathematics and Science Partnerships Improving Teacher Quality State Grants	FDOE/ SU FDOC/ FDOE/ FSDB/	84.366 84.367	431,273 103,320,405	4,052 100,084,719
Grants for State Assessments and Related Activities	SCC/ SU FDOE	84 260	11 020 000	
		84.369	11,030,098	7 422
College Access Challenge Grant Program	FDOE/ SCC/ SU SU	84.378 84.393	1,129,242 525	7,432
ARRA - Special Education - Grants for Infants and Families ARRA - State Fiscal Stabilization Fund (SFSF) - Race-to-the-Top Incentive Grants	FDOE/ SCC/ SU	84.395	234,172,871	137,671,496
Transition Programs for Students with Intellectual Disabilities into Higher Education	SU	84.407	365,373	
Other Federal Awards	FDOE/ SU	84.UNK	350,268	
ARRA - Other Federal Awards	SU	84.UNK	2,562,276	675,287
Subtotal - Direct Programs - Not Clustered	00	- 7. OIVIN		\$1,144,763,612
Indirect Programs - Clustered Research & Development Cluster:				_
Title I Grants to Local Educational Agencies	SU	84.010	44,463	
Fund for the Improvement of Postsecondary Education	SU	84.116	41,479	

FEDERAL AWARDING AGENCY / PROGRAM NAME	ADMINISTERING AGENCY	CFDA#	2013-2014 EXPENDITURES	2013-2014 TRANSFERS TO SUBRECIPIENTS
National leading on Disability and Dabability on Danasah	011	04.400	40.500	
National Institute on Disability and Rehabilitation Research	SU	84.133	48,580	
Safe and Drug-Free Schools and Communities National Programs	SU	84.184	11,842	
Bilingual Education Professional Development	SU	84.195	3,636	
Fund for the Improvement of Education	SU	84.215	80	
Assistive Technology	SU	84.224	128,038	
Comprehensive Centers	SU	84.283	46,298	
Twenty-First Century Community Learning Centers Education Research, Development and Dissemination	SU SU	84.287	5,803 1,506,163	
, ,	SU	84.305		
Research in Special Education	SU	84.324	687,751	
Special Education Technical Assistance and Dissemination to Improve Services and Results for Children with Disabilities School Improvement Grants	SU	84.326	50,642	
•	SU	84.377	376,884	
Transition Programs for Students with Intellectual Disabilities into Higher Education		84.407	1,213	
Race to the Top - Early Learning Challenge	SU	84.412	571,490	
Race to the Top - District Grants	SU	84.416	113,224	71,358
Other Federal Awards	SU	84.UNK	8,640	
Special Education Cluster (IDEA): Special Education Grants to States	SCC/ SU	84.027	25,843	
Teacher Incentive Fund Cluster: Teacher Incentive Fund	SU	84.374	62,295	
TRIO Cluster: TRIO Upward Bound	SCC	84.047	34,099	
Subtotal - Indirect Programs - Clustered	300	-	\$3,768,463	\$71,358
Indirect Programs - Not Clustered		=	ψο, ε σο, εσο	Ψ11,000
Adult Education - Basic Grants to States	SCC	84.002	389,851	
Title I Grants to Local Educational Agencies	SCC/SU	84.010	172,804	
Career and Technical Education - Basic Grants to States	SCC	84.048	27,001	
Fund for the Improvement of Postsecondary Education	SCC/SU	84.116	94,990	
National Institute on Disability and Rehabilitation Research	SU	84.133	9,183	
Magnet Schools Assistance	SU	84.165	67,498	
Safe and Drug-Free Schools and Communities National Programs	SU	84.184	37,761	
Fund for the Improvement of Education	SCC/SU	84.215	44,265	
Rehabilitation Training Continuing Education	SU	84.264	142	
Charter Schools	SCC	84.282	15,660	
Comprehensive Centers	SU	84.283	154,812	
Ready-To-Learn Television	SCC/SU	84.295	42,199	
Research in Special Education	SU	84.324	569,494	
Special Education - Personnel Development to Improve Services and Results for Children with Disabilities	SU	84.325	128,897	
Special Education Technical Assistance and Dissemination to Improve Services and Results for Children with Disabilities	SU	84.326	450,298	
Gaining Early Awareness and Readiness for Undergraduate Programs	SU	84.334	133,491	
High School Graduation Initiative	SCC	84.360	55,614	
Voluntary Public School Choice	SU	84.361	24,426	
Mathematics and Science Partnerships	SU	84.366	28,191	
Improving Teacher Quality State Grants	SCC/SU	84.367	555,076	
ARRA - State Fiscal Stabilization Fund (SFSF) - Race-to-the-Top Incentive Grants	SCC/ SU	84.395	144,381	
Transition Programs for Students with Intellectual Disabilities into Higher Education	SCC	84.407	7,726	
Investing in Innovation (i3) Fund	SCC/ SU	84.411	70,239	
ARRA - Other Federal Awards	SU	84.UNK	961,243	
Other Federal Awards	SU	84.UNK	463,401	
Subtotal - Indirect Programs - Not Clustered		_	\$4,648,643	
Subtotal - U. S. Department of Education		=	\$6,139,163,656	\$1,832,970,076
Scholarship Foundation				_
Direct Programs - Not Clustered				

FEDERAL AWARDING AGENCY / PROGRAM NAME	ADMINISTERING AGENCY	CFDA#	2013-2014 EXPENDITURES	2013-2014 TRANSFERS TO SUBRECIPIENTS
Other Federal Awards	SU	85.UNK	26,492	
Subtotal - Direct Programs - Not Clustered		=	\$26,492	
Subtotal - Scholarship Foundation		=	\$26,492	
National Archives and Records Administration				_
Direct Programs - Not Clustered				
National Historical Publications and Records Grants	FDOS/ SU	89.003	50,024	
Subtotal - Direct Programs - Not Clustered		_	\$50,024	
Subtotal - National Archives and Records Administration		=	\$50,024	
Election Assistance Commission				
Direct Programs - Not Clustered Help America Vote Act Requirements Payments	FDLE/ FDOS	90.401	6,503,854	1,923,969
Subtotal - Direct Programs - Not Clustered		_	\$6,503,854	\$1,923,969
Subtotal - Election Assistance Commission		=	\$6,503,854	\$1,923,969
U. S. Institute of Peace				
Direct Programs - Not Clustered Other Federal Awards	SU	91.UNK	1,960	
Subtotal - Direct Programs - Not Clustered		_	\$1,960	
Indirect Programs - Not Clustered Public Education for Peacebuilding Awards Program	SCC	91.004	2,000	
Subtotal - Indirect Programs - Not Clustered		_	\$2,000	
Subtotal - U. S. Institute of Peace		_	\$3,960	
U. S. Department of Health and Human Services				
Direct Programs - Clustered Aging Cluster:				
Special Programs for the Aging Title III, Part B Grants for Supportive Services and Senior Centers	FDOEA	93.044	30,729,160	29,936,019
Special Programs for the Aging Title III, Part C Nutrition Services	FDOEA	93.045	37,631,160	35,114,963
Nutrition Services Incentive Program CCDF Cluster:	FDOEA	93.053	5,757,042	5,709,203
ARRA - Child Care and Development Block Grant	SU	93.575	63,042	
Child Care and Development Block Grant	FDCF/ FDOE/ FDOH/ SCC/ SU	93.575	223,721,301	206,898,717
Child Care Mandatory and Matching Funds of the Child Care and Development Fund	FDOE	93.596	123,917,745	123,917,745
Health Centers Cluster: Consolidated Health Centers (Community Health Centers, Migrant Health Centers, Health Care for the Homeless, Public Housing Primary Care, and School Based Health Centers)	FDOH	93.224	14,155,114	
Medicaid Cluster: State Medicaid Fraud Control Units	FDLA	93.775	11,237,319	
State Survey and Certification of Health Care Providers and Suppliers (Title XVIII) Medicare	FAHCA/ FDOH	93.777	5,960,927	
ARRA - Medical Assistance Program	FAHCA	93.778	94,634,287	
Medical Assistance Program	FAHCA/ FAPD/ FDCF/ FDOEA/ FDOH/ FDOT/ SU	93.778	13,016,329,475	44,116,295
Research & Development Cluster: Training in General, Pediatric, and Public Health Dentistry	SU	93.059	376,225	
Innovations in Applied Public Health Research	SU	93.061	57,061	
Environmental Public Health and Emergency Response	SU	93.070	1,754	
Research of the Responsible Conduct of Research (RCR)	SU	93.085	156,285	59,534
Healthy Marriage Promotion and Responsible Fatherhood Grants Food and Drug Administration Research	SU SU	93.086 93.103	2,053,749 199,849	3,938 136,664
Environmental Health	SU	93.103	2,713,475	679,711
Oral Diseases and Disorders Research	SU	93.121	7,420,461	511,398

DERAL AWARDING AGENCY / PROGRAM NAME	ADMINISTERING AGENCY	CFDA#	2013-2014 EXPENDITURES	2013-2014 TRANSFERS TO SUBRECIPIENTS
AIDS Education and Training Centers	SU	93.145	35,756	
Projects for Assistance in Transition from Homelessness (PATH)	SU	93.150	9,124	
Research Related to Deafness and Communication Disorders	SU	93.173	4,265,783	151,660
Nursing Workforce Diversity	SU	93.178	482,968	
Human Health Studies Applied Research and Development	SU	93.206	796	
Research and Training in Complementary and Alternative Medicine	SU	93.213	1,622,751	
Research on Healthcare Costs, Quality and Outcomes	SU	93.226	118,983	42,598
Grants to States to Support Oral Health Workforce Activities	SU	93.236	14,702	
Mental Health Research Grants	SU	93.242	8,911,699	215,470
Substance Abuse and Mental Health Services Projects of Regional and National Significance	SU	93.243	213,652	20,037
Advanced Nursing Education Grant Program	SU	93.247	422,841	
Occupational Safety and Health Program	SU	93.262	96,663	
Alcohol Research Programs	SU	93.273	4,696,310	506,172
Drug Abuse and Addiction Research Programs	SU	93.279	9,426,815	1,273,611
Mental Health Research Career/Scientist Development Awards	SU	93.281	221,712	30,484
Mental Health National Research Service Awards for Research Training	SU	93.282	128,498	33,131
Centers for Disease Control and Prevention Investigations and Technical	SU	93.283	62,446	
Assistance Discovery and Applied Research for Technological Innovations to Improve Human Health	SU	93.286	2,740,668	915,220
Minority Health and Health Disparities Research	SU	93.307	7,785,155	627,069
Trans-NIH Research Support	SU	93.310	1,050,022	32,737
National Center for Advancing Translational Sciences	SU	93.350	3,767,379	452.508
Research Infrastructure Programs	SU	93.351	797,591	.02,000
Nurse Education, Practice Quality and Retention Grants	SU	93.359	194,484	
•	SU	93.361	2,887,704	78,794
Nursing Research				•
National Center for Research Resources	SU	93.389	321,608	12,719
Cancer Cause and Prevention Research	SU	93.393	2,764,422	204,418
Cancer Detection and Diagnosis Research	SU	93.394	478,756	
Cancer Treatment Research	SU	93.395	4,997,036	307,879
Cancer Biology Research	SU	93.396	1,661,691	
Cancer Research Manpower	SU	93.398	633,227	
Cancer Control	SU	93.399	55,495	
Affordable Care Act (ACA) Public Health Training Centers Program, Resources Development and Academic Support to the Public Health Training Centers Program and Public Health Infrastructure and Systems Support	SU	93.516	113,076	
Affordable Care Act (ACA) Grants for New and Expanded Services under the Health Center Program	SU	93.527	13,998	
Child Support Enforcement Research	SU	93.564	141,248	26,955
Child Support Enforcement Demonstrations and Special Projects	SU	93.601	39,762	16,918
Foster Care Title IV-E	SU	93.658	198,977	
ARRA - Trans-NIH Recovery Act Research Support	SU	93.701	244,659	26,144
ARRA - Head Start	SU	93.708	216,503	
ARRA - Comparative Effectiveness Research - AHRQ	SU	93.715	81,799	
ARRA - Health Information Technology Regional Extension Centers Program	SU	93.718	3,583,483	1,574,402
ARRA - State Grants to Promote Health Information Technology	SU	93.719	37,673	
Prevention Public Health Fund: Viral Hepatitis Prevention	SU	93.736	149,182	
Childrens Health Insurance Program	SU	93.767	477,768	
Medical Assistance Program	SU	93.778	1,118,655	
Centers for Medicare and Medicaid Services (CMS) Research, Demonstrations and Evaluations	SU	93.779	26,606	11,387
	SU	02 927	Q 726 404	400 E0E
Cardiovascular Diseases Research		93.837	8,736,494	499,595
Lung Diseases Research	SU	93.838	3,485,972	290,589
Blood Diseases and Resources Research	SU	93.839	1,929,262	394,174
Arthritis, Musculoskeletal and Skin Diseases Research	SU	93.846	6,190,754	1,019,408
Diabetes, Digestive, and Kidney Diseases Extramural Research	SU	93.847	32,452,818	14,513,923
Kidney Diseases, Urology and Hematology Research	SU	93.849	1,043,368	75,624

FEDERAL AWARDING AGENCY / PROGRAM NAME	ADMINISTERING AGENCY	CFDA#	2013-2014 EXPENDITURES	2013-2014 TRANSFERS TO SUBRECIPIENTS
Extramural Research Programs in the Neurosciences and Neurological	SU	93.853	19,610,338	1,001,475
Disorders			, ,	1,001,110
Allergy, Immunology and Transplantation Research	SU	93.855	21,606,512	3,031,362
Biomedical Research and Research Training	SU	93.859	19,146,622	2,655,421
Population Research	SU	93.864	166	
Child Health and Human Development Extramural Research	SU	93.865	9,929,379	905,148
Aging Research	SU	93.866	19,383,126	12,212,714
Vision Research	SU	93.867	6,206,795	1,456,486
Medical Library Assistance	SU	93.879	381,959	31,923
Grants for Primary Care Training and Enhancement	SU	93.884	222,629	
Health Care and Other Facilities	SU	93.887	6,878	
Grants to Provide Outpatient Early Intervention Services with Respect to HIV Disease	SU	93.918	269,410	
PPHF Geriatric Education Centers	SU	93.969	164,232	
International Research and Research Training	SU	93.989	558,297	190,706
Other Federal Awards	SU	93.UNK	28,181,756	7,684,857
Student Financial Assistance Cluster:			, ,	
Nurse Faculty Loan Program (NFLP)	SU	93.264	1,879,779	
Health Professions Student Loans, Including Primary Care Loans/Loans for Disadvantaged Students	SU	93.342	5,026,027	
Nursing Student Loans	SCC/ SU	93.364	55,527	
ARRA - Nurse Faculty Loan Program	SU	93.408	59.165	
Scholarships for Health Professions Students from Disadvantaged Backgrounds	SCC/SU	93.925	3,673,042	
TANF Cluster:				
Temporary Assistance for Needy Families	FDCF/ FDEO/ FDFS/ FDOE/ SU	93.558	388,351,492	256,517,322
Subtotal - Direct Programs - Clustered		_	\$14,222,977,356	\$756,092,096
Direct Programs - Not Clustered				
Medical Reserve Corps Small Grant Program	FDOH	93.008	482	
Special Programs for the Aging Title VII, Chapter 3 Programs for Prevention of Elder Abuse, Neglect, and Exploitation	FDOEA	93.041	341,176	197,076
Special Programs for the Aging Title VII, Chapter 2 Long Term Care Ombudsman Services for Older Individuals	FDOEA	93.042	1,332,208	
Special Programs for the Aging Title III, Part D Disease Prevention and Health Promotion Services	FDOEA	93.043	1,522,844	1,407,041
Special Programs for the Aging Title IV and Title II Discretionary Projects	FDOEA	93.048	200,040	168,457
Alzheimers Disease Demonstration Grants to States	FDOEA	93.051	231,184	217,655
National Family Caregiver Support, Title III, Part E	FDOEA	93.052	11,925,239	9,498,518
Training in General, Pediatric, and Public Health Dentistry	SU	93.059	64,811	
Public Health Emergency Preparedness	FDACS/ FDOH/ SU	93.069	954,738	
Environmental Public Health and Emergency Response	FDOH	93.070	592,993	
Hospital Preparedness Program (HPP) and Public Health Emergency Preparedness (PHEP) Aligned Cooperative Agreements	FDOH	93.074	43,458,198	491,261
Cooperative Agreements to Promote Adolescent Health through School- Based HIV/STD Prevention and School-Based Surveillance	FDOE/ SU	93.079	216,292	
Emergency System for Advance Registration of Volunteer Health Professionals	FDOH	93.089	48,177	
Affordable Care Act (ACA) Health Profession Opportunity Grants	SCC	93.093	2,039,268	
Food and Drug Administration Research	FDACS	93.103	593,375	
Comprehensive Community Mental Health Services for Children with Serious Emotional Disturbances (SED)	FDCF	93.104	1,654,498	1,652,586
Area Health Education Centers Point of Service Maintenance and Enhancement Awards	SU	93.107	562,439	420,556
Maternal and Child Health Federal Consolidated Programs	FDOH/ SU	93.110	1,001,069	
	SU	93.113	85,078	
Environmental Health		93.116	6,583,455	
Project Grants and Cooperative Agreements for Tuberculosis Control Programs	FDOH/ SU			
Project Grants and Cooperative Agreements for Tuberculosis Control	SU FDOH	93.124 93.127	64,703 103,596	

EDERAL AWARDING AGENCY / PROGRAM NAME	ADMINISTERING AGENCY	CFDA#	2013-2014 EXPENDITURES	2013-2014 TRANSFERS TO SUBRECIPIENTS
Cooperative Agreements to States/Territories for the Coordination and Development of Primary Care Offices	FDOH	93.130	337,871	
Injury Prevention and Control Research and State and Community Based Programs	FDOH/ SU	93.136	2,575,352	1,109,769
AIDS Education and Training Centers	SU	93.145	2,874,070	814,712
Projects for Assistance in Transition from Homelessness (PATH)	FDCF/ SU	93.150	3,121,691	3,042,569
Coordinated Services and Access to Research for Women, Infants, Children, and Youth	FDOH/ SU	93.153	2,906,721	517,241
Research Related to Deafness and Communication Disorders	SU	93.173	39,302	
Disabilities Prevention	FDOH/ SU	93.184	275,439	
Research and Training in Complementary and Alternative Medicine	SU	93.213	74,993	
Family Planning Services	FDOH	93.217	8,984,286	522,798
Research on Healthcare Costs, Quality and Outcomes	SU	93.226	396,220	97,500
Affordable Care Act (ACA) Abstinence Education Program	FDOH	93.235	3,116,417	1,071,047
Grants to States to Support Oral Health Workforce Activities	FDOH	93.236	177,737	,- ,-
State Capacity Building	FDOH	93.240	291,806	
State Rural Hospital Flexibility Program	FDOH	93.241	454,197	
Mental Health Research Grants	SU	93.242	871,573	11,353
Substance Abuse and Mental Health Services Projects of Regional and National Significance	FDCF/ FDOH/ SCC/ SU	93.243	6,449,121	4,580,736
Advanced Nursing Education Grant Program	SU	93.247	245,192	
Universal Newborn Hearing Screening	FDOH	93.251	257,243	
Poison Center Support and Enhancement Grant Program	SU	93.253	15,242	
Occupational Safety and Health Program	FDOH/ SU	93.262	1,695,512	18,950
Immunization Cooperative Agreements (1)	FDOH	93.268	215,152,080	
Adult Viral Hepatitis Prevention and Control	FDOH	93.270	542,770	
Alcohol Research Programs	SU	93.273	27,478	
Substance Abuse and Mental Health Services-Access to Recovery	FDCF	93.275	2,311,496	
Drug-Free Communities Support Program Grants	FDOH	93.276	124,364	
Drug Abuse and Addiction Research Programs	SU	93.279	489,076	
Centers for Disease Control and Prevention Investigations and Technical	FDOH/ SU	93.283	6,758,894	149,409
Assistance	SU	93.286		149,409
Discovery and Applied Research for Technological Innovations to Improve Human Health			2,500	
State Partnership Grant Program to Improve Minority Health	FDOH	93.296	33,066	
Teenage Pregnancy Prevention Program	FDOH/ SU	93.297	3,233,240	
Small Rural Hospital Improvement Grant Program	FDOH	93.301	105,508	
Minority Health and Health Disparities Research	SU	93.307	35,981	
State Health Insurance Assistance Program	FDOEA	93.324	344,675	113,487
National Center for Advancing Translational Sciences	SU	93.350	515,603	
Research Infrastructure Programs	SU	93.351	599,953	
Advanced Education Nursing Traineeships	SU	93.358	839,176	
Nurse Education, Practice Quality and Retention Grants	SU	93.359	918,439	
Nursing Research	SU	93.361	130,359	
National Center for Research Resources	SU	93.389	176,481	
Cancer Biology Research	SU	93.396	10,860	
Cancer Research Manpower	SU	93.398	345,639	
Grants for Training in Primary Care Medicine and Dentistry Training and Enhancement	SU	93.403	413,768	
Food Safety and Security Monitoring Project	FDACS	93.448	690,721	
Ruminant Feed Ban Support Project	FDACS	93.449	216,434	
ACA Nationwide Program for National and State Background Checks for Direct Patient Access Employees of Long Term Care Facilities and Providers	FAHCA	93.506	422,200	
PPHF National Public Health Improvement Initiative	FDOH	93.507	924,491	
Affordable Care Act (ACA) Primary Care Residency Expansion Program	SU	93.510	446,007	
Affordable Care Act (ACA) Advanced Nursing Education Expansion Initiative	SU	93.513	176,000	
Affordable Care Act (ACA) Expansion of Physician Assistant Training Program	SCC	93.514	224,400	

FEDERAL AWARDING AGENCY / PROGRAM NAME	ADMINISTERING AGENCY	CFDA#	2013-2014 EXPENDITURES	2013-2014 TRANSFERS TO SUBRECIPIENTS
Affordable Care Act (ACA) Public Health Training Centers Program, Resources Development and Academic Support to the Public Health Training Centers Program and Public Health Infrastructure and Systems Support	SU	93.516	493,208	
The Affordable Care Act: Building Epidemiology, Laboratory, and Health Information Systems Capacity in the Epidemiology and Laboratory Capacity for Infectious Disease (ELC) and Emerging Infections Program (EIP) Cooperative Agreements; PPHF	FDOH	93.521	1,280,050	
Affordable Care Act (ACA) Grants for Capital Development in Health Centers	FDOH	93.526	104,035	
Affordable Care Act - National Environmental Public Health Tracking Program-Network Implementation	FDOH/ SU	93.538	843,856	
PPHF Capacity Building Assistance to Strengthen Public Health Immunization Infrastructure and Performance Financed in Part by 2012 Prevention and Public Health Funds	FDOH	93.539	361,504	
Health Promotion and Disease Prevention Research Centers: PPHF - Affordable Care Act Projects	SU	93.542	711,754	61,078
The Patient Protection and Affordable Care Act of 2010 (Affordable Care Act) Authorizes Coordinated Chronic Disease prevention and Health Promotion Program	FDOH	93.544	234,822	
Promoting Safe and Stable Families	FDCF/ SU	93.556	20,475,504	20,464,268
Child Support Enforcement	COURTS/ FDOR/ JAC	93.563	201,282,472	26,069,349
Child Support Enforcement Research	FDOR	93.564	63,397	
Refugee and Entrant Assistance State Administered Programs	FAHCA/ FDCF/ FDOH/ SCC	93.566	98,949,839	17,815,179
Low-Income Home Energy Assistance	FDEO/ FDOEA	93.568	84,359,391	83,395,192
Community Services Block Grant	FDEO	93.569	16,706,138	16,139,730
Refugee and Entrant Assistance Discretionary Grants	FDCF/ FDOH/ SCC	93.576	18,742,467	15,154,115
U.S. Repatriation	FDCF	93.579	13,922	
Refugee and Entrant Assistance Targeted Assistance Grants	FDCF	93.584	14,094,018	14,094,018
State Court Improvement Program	COURTS	93.586	1,161,142	
Community-Based Child Abuse Prevention Grants	FDCF	93.590	1,353,256	574,189
Grants to States for Access and Visitation Programs	FDCF	93.597	480,915	480,915
Chafee Education and Training Vouchers Program (ETV)	FDCF	93.599	2,488,868	2,488,868
Head Start	SU	93.600	1,097,844	
Child Support Enforcement Demonstrations and Special Projects	FDOR/ JAC	93.601	103,861	
Adoption Incentive Payments	FDCF	93.603	1,762,892	1,762,892
Affordable Care Act - Preparedness and Emergency Response Learning Centers	SU	93.606	295,144	
Voting Access for Individuals with Disabilities Grants to States	FDOS	93.617	650,585	650,585
University Centers for Excellence in Developmental Disabilities Education, Research, and Service	SU	93.632	562,006	
Childrens Justice Grants to States	FDCF	93.643	875,284	373,002
Stephanie Tubbs Jones Child Welfare Services Program	FDCF	93.645	11,555,156	9,973,038
Adoption Opportunities	FDCF	93.652	293,077	
Foster Care Title IV-E	FDCF/ FDJJ/ SU	93.658	177,206,960	158,355,546
Adoption Assistance	FDCF/ SU	93.659	99,183,039	94,265,078
Social Services Block Grant	FAPD/ FDCF/ FDJJ/ FDOE/ FDOH/ SCC	93.667	150,359,706	58,407,615
Child Abuse and Neglect State Grants	FDCF	93.669	932,223	932,223
Family Violence Prevention and Services/Grants for Battered Womens Shelters Grants to States and Indian Tribes	FDCF	93.671	3,827,695	3,730,225
Chafee Foster Care Independence Program	FDCF	93.674	5,837,958	5,764,649
ARRA - National Center for Research Resources, Recovery Act Construction Support	SU	93.702	1,498,491	
ARRA - Head Start	FDOE	93.708	1,514,707	
ARRA - Child Care and Development Block Grant	FDOE	93.713	4,050	
ARRA - State Grants to Promote Health Information Technology	FAHCA	93.719	2,809,204	
ARRA - Health Information Technology Professionals in Health Care	SCC	93.721	40,448	
ARRA - Health Information Technology and Public Health	FDOH	93.729	166,096	
Mental and Behavioral Health Education and Training Grants	SU	93.732	86,821	

ADMINISTERING AGENCY	CFDA#	2013-2014 EXPENDITURES	2013-2014 TRANSFERS TO SUBRECIPIENTS
FDOH	93.735	987,417	
FDOH	93.745	220,748	
SU	93.750	2,709,721	2,306,673
FAHCA/ FDCF/ FDOH/ SU	93.767	384,867,987	242,157,393
FAPD	93.768	116,301	
FDOEA	93.779	2,947,071	2,238,543
SU	93.837	550,519	14,360
SU	93.838	•	,
		•	
		•	
		•	
SU	93.853	308,019	
911	03 855	111 0/0	
		•	
		-,-	
		-,	
		,	
		•	
		•	21,500
		194,437	
SCC	93.912	116,100	
FDOH	93.913	157,627	80,000
SU	93.914	595,984	
FDOC/ FDOH/ SU	93.917	149,720,783	26,218,744
FDOH/ SU	93.918	4,449,522	
FDOH	93.919	4,574,832	
FDOH	93.926	899,841	
FDOH/ SU	93.928	780,472	122,186
FDOE/ FDOH/ SU	93.938	62,262	
EDOH/ SII	03 040	32 100 040	9,303,435
FDOH	93.944	5,558,445	179,375
FDOH/ SII	03 045	1 752 800	
FDOH	93.946	113,390	
EDCE	03 025	15 820 045	15,229,348
			102,478,747
			102,470,747
			0.45.000
			345,022
			7,813,729
SU	93.UNK		\$065 F62 F20
	_	⊅∠,∪11,∪38,156	\$965,563,530
	FDOH FDOH SU FAHCA/ FDCF/ FDOH/ SU FAPD FDOEA SU SU SU SU SU SU SU SU SU S	FDOH 93.735 FDOH 93.745 SU 93.750 FAHCA/ FDCF/ FDOH/ 93.767 SU 93.876 FAPD 93.768 FDOEA 93.779 SU 93.837 SU 93.838 SU 93.846 SU 93.847 SU 93.853 SU 93.855 SCC/ SU 93.859 SU 93.866 SU 93.866 SU 93.866 SU 93.866 SU 93.888 FDOH/ SU 93.888 FDOH/ SU 93.918 FDOH 93.912 FDOH 93.913 FDOH 93.918 FDOH 93.918 FDOH 93.918 FDOH/ SU 93.938 FDOH/ SU 93.940 FDOH 93.946 FDOH 93.946 FDOH 93.946 FDOF 93.959 SU 93.958 FDOH 93.977 SU 93.978	FDOH 93.735 987,417 FDOH 93.745 220,748 SU 93.750 2,709,721 FAHCA/ FDCF/ FDOH/ 93.767 384,867,987 SU 93.768 116,301 FDOEA 93.779 2,947,071 SU 93.838 42,892 SU 93.846 258,975 SU 93.847 300,859 SU 93.847 300,859 SU 93.853 308,019 SU 93.855 111,049 SCC/ SU 93.855 111,049 SCC/ SU 93.866 21,214 SU 93.866 21,214 SU 93.867 175,987 SU 93.868 21,500 FDOH/ SU 93.888 21,500 FDOH/ SU 93.889 194,437 SCC 93.912 116,100 FDOH 93.913 157,627 SU 93.914 595,984 FDOC/ FDOH/ SU 93.917 149,720,783 FDOH/ SU 93.918 4,449,522 FDOH 93.918 4,449,522 FDOH 93.919 4,574,832 FDOH/ SU 93.946 899,841 FDOH/ SU 93.938 62,262 FDOH/ SU 93.946 113,390 FDOH/ SU 93.946 113,390 FDOH/ SU 93.946 113,390 FDOH/ SU 93.946 113,390 FDOH 93.946 113,390 FDOF 93.958 15,830,045 FDOH 93.946 113,390 FDOF 93.958 15,830,045 FDOH 93.977 4,105,173 SU 93.989 276,213 FDOH/ SU 93.978 583 SU 93.989 276,213 FDOH/ SU 93.977 4,105,173 SU 93.978 583

DERAL AWARDING AGENCY / PROGRAM NAME	ADMINISTERING AGENCY	CFDA#	2013-2014 EXPENDITURES	2013-2014 TRANSFERS TO SUBRECIPIENTS
Medical Assistance Program	FDOH/ SU	93.778	2,944,106	
Research & Development Cluster:			, , , , , ,	
Food and Drug Administration Research	SU	93.103	78,201	
Comprehensive Community Mental Health Services for Children with Serious Emotional Disturbances (SED)	SU	93.104	33,148	
Maternal and Child Health Federal Consolidated Programs	SU	93.110	78,713	
Environmental Health	SU	93.113	125,059	
Oral Diseases and Disorders Research	SU	93.121	1,250,778	
NIEHS Superfund Hazardous Substances Basic Research and Education	SU	93.143	150,259	
AIDS Education and Training Centers	SU	93.145	6,466	
Human Genome Research	SU	93.172	144,469	
Research Related to Deafness and Communication Disorders	SU	93.173	439,101	
Research and Training in Complementary and Alternative Medicine	SU	93.213	34,712	
Research on Healthcare Costs, Quality and Outcomes	SU	93.226	96,021	
National Center on Sleep Disorders Research	SU	93.233	6,263	
•	SU			
Policy Research and Evaluation Grants Montal Health Research Grants		93.239	5,807	
Mental Health Research Grants	SU	93.242	1,352,228	
Substance Abuse and Mental Health Services Projects of Regional and National Significance	SU	93.243	42,311	
Public Health Training Centers Program	SU	93.249	176,826	4,125
State Health Access Program	SU	93.256	10,577,249	
Occupational Safety and Health Program	SU	93.262	956	
Alcohol Research Programs	SU	93.273	924,387	
Drug Abuse and Addiction Research Programs	SU	93.279	746,185	
National Institutes of Health Loan Repayment Program for Clinical Researchers	SU	93.280	127,972	
Discovery and Applied Research for Technological Innovations to Improve Human Health	SU	93.286	87,320	
Minority Health and Health Disparities Research	SU	93.307	165,347	
Frans-NIH Research Support	SU	93.310	815,083	
National Center for Advancing Translational Sciences	SU	93.350	2,340	
Nursing Research	SU	93.361	58,409	
National Center for Research Resources	SU	93.389	87,263	
Cancer Cause and Prevention Research	SU	93.393	603,021	
Cancer Detection and Diagnosis Research	SU	93.394	114,916	
Cancer Treatment Research	SU	93.395	1,742,624	
Cancer Biology Research	SU	93.396	235,880	
Cancer Centers Support Grants	SU	93.397	219,181	
Cancer Centrels Support Grants Cancer Control	SU	93.399		
			106,889	
Affordable Care Act (ACA) Grants for School-Based Health Center Capital Expenditures	SU	93.501	16,478	
Head Start	SU	93.600	91,397	
Health Care Innovation Awards (HCIA)	SU	93.610	277,522	
Developmental Disabilities Basic Support and Advocacy Grants	SU	93.630	4,245	
ARRA - Trans-NIH Recovery Act Research Support	SU	93.701	173,231	
Comparative Effectiveness Research - AHRQ	SU	93.715	72,832	
ARRA - Prevention and Wellness-State, Territories and Pacific Islands	SU	93.723	52,160	
Elder Abuse Prevention Interventions Program	SU	93.747	26,251	
Cardiovascular Diseases Research	SU	93.837	680,366	
Lung Diseases Research	SU	93.838	551,669	
Blood Diseases and Resources Research	SU	93.839	716,664	
Arthritis, Musculoskeletal and Skin Diseases Research	SU	93.846	696,802	
Diabetes, Digestive, and Kidney Diseases Extramural Research	SU	93.847	2,188,410	
Digestive Diseases and Nutrition Research	SU	93.848	400	
Extramural Research Programs in the Neurosciences and Neurological Disorders	SU	93.853	1,182,991	
Allergy, Immunology and Transplantation Research	SU	93.855	2,948,683	
Microbiology and Infectious Diseases Research	SU	93.856	306,263	
Biomedical Research and Research Training	SU	93.859	1,207,985	
Child Health and Human Development Extramural Research	SU	93.865	1,548,295	

FEDERAL AWARDING AGENCY / PROGRAM NAME	ADMINISTERING AGENCY	CFDA#	2013-2014 EXPENDITURES	2013-2014 TRANSFERS TO SUBRECIPIENTS
	0.11			
Aging Research	SU	93.866	2,032,476	
Vision Research	SU	93.867	1,683,844	11,513
Medical Library Assistance	SU	93.879	84,098	
Block Grants for Prevention and Treatment of Substance Abuse	SU	93.959	76,139	
PPHF Geriatric Education Centers	SU	93.969	4,563	
International Research and Research Training	SU	93.989	6,248	
ARRA - Other Federal Awards	SU	93.UNK	4,817	
Other Federal Awards	SU	93.UNK	3,694,543	
TANF Cluster:				
Temporary Assistance for Needy Families	FDOH/ SCC/ SU	93.558	2,135,908	
Subtotal - Indirect Programs - Clustered		_	\$46,044,770	\$15,638
Indirect Programs - Not Clustered				
Medical Reserve Corps Small Grant Program	FDOH	93.008	5,574	
Special Programs for the Aging Title IV and Title II Discretionary Projects	SU	93.048	5,704	
National Family Caregiver Support, Title III, Part E	SU	93.052	62,683	
Affordable Care Act (ACA) Health Profession Opportunity Grants	SCC	93.093	103,865	
Food and Drug Administration Research	SU	93.103	27,766	
Comprehensive Community Mental Health Services for Children with	SU	93.104	64,151	
Serious Emotional Disturbances (SED)				
Maternal and Child Health Federal Consolidated Programs	SU	93.110	143,355	
Project Grants and Cooperative Agreements for Tuberculosis Control Programs	SU	93.116	12,778	
Injury Prevention and Control Research and State and Community Based Programs	SU	93.136	49,890	
AIDS Education and Training Centers	SU	93.145	1,631	
Coordinated Services and Access to Research for Women, Infants, Children, and Youth	SU	93.153	11,349	
Research Related to Deafness and Communication Disorders	SU	93.173	24,457	
Disabilities Prevention	SCC/SU	93.184	13,234	
Graduate Psychology Education Program and Patient Navigator and	SU	93.191	9,383	
Chronic Disease Prevention Program		00.101	3,333	
Research on Healthcare Costs, Quality and Outcomes	SU	93.226	101,714	
Mental Health Research Grants	SU	93.242	13,179	
Substance Abuse and Mental Health Services Projects of Regional and National Significance	FDOH/ SU	93.243	960,936	
Substance Abuse and Mental Health Services-Access to Recovery	SU	93.275	30,716	
Drug Abuse and Addiction Research Programs	SU	93.279	25.783	
Centers for Disease Control and Prevention Investigations and Technical Assistance	FDOH	93.283	83,372	
Teenage Pregnancy Prevention Program	FDOH/ SU	93.297	603,190	
Nursing Research	FDOH	93.361	59,957	
Cancer Cause and Prevention Research	SU	93.393	10,094	
Cancer Detection and Diagnosis Research	SU	93.394	1,534	
Cancer Treatment Research	SU	93.395	2,033	
Cancer Centers Support Grants	SU	93.397	11,500	
Affordable Care Act (ACA) Maternal, Infant, and Early Childhood Home Visiting Program	FDOH/ SU	93.505	561,523	
Education and Prevention Grants to Reduce Sexual Abuse of Runaway, Homeless and Street Youth	SU	93.557	63,426	
	900	03 574	216 195	
Child Care for Families At-Risk of Welfare Dependency	SCC	93.574	216,185	
Community-Based Child Abuse Prevention Grants	FDOH	93.590	21,454	
Head Start	FDOH/ SU	93.600	434,877	
Health Care Innovation Awards (HCIA)	SU	93.610	185,475	47.000
Developmental Disabilities Basic Support and Advocacy Grants	SU	93.630	156,418	17,000
Adoption Opportunities	SU	93.652	40,865	
Foster Care Title IV-E	SU	93.658	1,475,338	
Health Information Technology Regional Extension Centers Program	SU	93.718	495,936	
ARRA - Health Information Technology Professionals in Health Care	SCC	93.721	103,178	
Mental and Behavioral Health Education and Training Grants	SU	93.732	16,425	

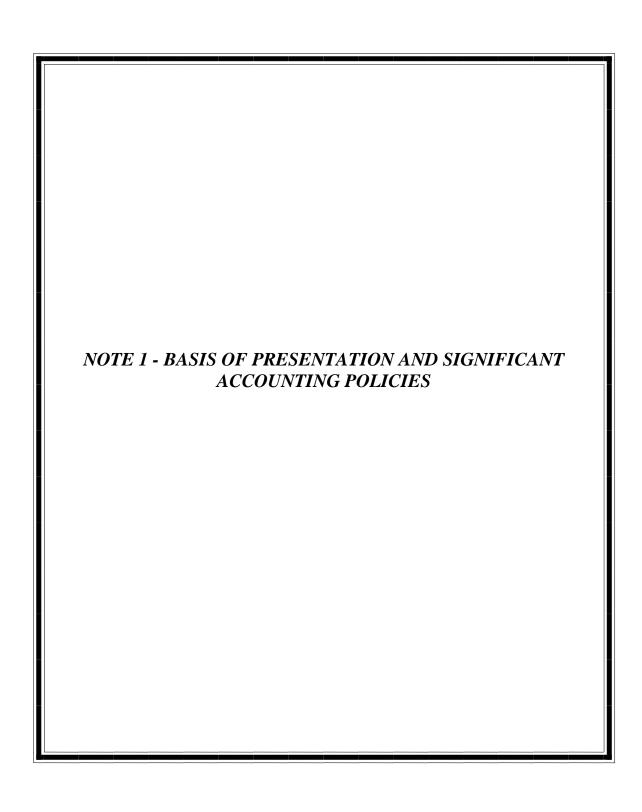
FEDERAL AWARDING AGENCY / PROGRAM NAME	ADMINISTERING AGENCY	CFDA#	2013-2014 EXPENDITURES	2013-2014 TRANSFERS TO SUBRECIPIENTS
PPHF: Chronic disease Innovation Grants - financed solely by Public Prevention Health Funds	SU	93.739	101,817	
PPHF Cooperative Agreement to Support Navigators in Federally- facilitated and State Partnership Exchanges	SU	93.750	18,962	
Childrens Health Insurance Program	SU	93.767	124,718	
Cardiovascular Diseases Research	SU	93.837	3,816	
Arthritis, Musculoskeletal and Skin Diseases Research	SU	93.846	408	
Diabetes, Digestive, and Kidney Diseases Extramural Research	SU	93.847	6,125	
Allergy, Immunology and Transplantation Research	FDOH/ SU	93.855	12,447	
Biomedical Research and Research Training	SCC	93.859	2,351	
Child Health and Human Development Extramural Research	SU	93.865	149,169	
Aging Research	SU	93.866	319,349	
Vision Research	SU	93.867	1,518	
Family and Community Violence Prevention Program	SU	93.910	76,643	
HIV Emergency Relief Project Grants	FDOH/ SU	93.914	8,417,507	
HIV Care Formula Grants	FDOH	93.917	2,534,587	
Healthy Start Initiative	FDOH/ SU	93.926	821.693	
Block Grants for Prevention and Treatment of Substance Abuse	SU	93.959	174,001	
National Health Promotion	SU	93.990	1,909	
Maternal and Child Health Services Block Grant to the States	FDOH/ SU	93.994		
Other Federal Awards	SU		4,252,411	14 556
Subtotal - Indirect Programs - Not Clustered	30	93.UNK _	1,332,214 \$24,562,573	14,556 \$31,556
Subtotal - U. S. Department of Health and Human Services		_	\$16,304,622,855	
·		=	ψ.:0,00.:,0 <u>2</u> 2,000	V 1,1 Z 1,1 ZZ,0ZZ
U. S. Corporation for National and Community Service				
Direct Programs - Clustered				
Foster Grandparent/Senior Companion Cluster:	EDOE A	04.040	200 474	400 400
Senior Companion Program	FDOEA	94.016	309,174	180,439
Research & Development Cluster: Volunteers in Service to America	SU	94.013	18,000	
Subtotal - Direct Programs - Clustered		_	\$327,174	\$180,439
Direct Programs - Not Clustered		_		
Retired and Senior Volunteer Program	SCC	94.002	145,860	
Learn and Serve America Higher Education	SU	94.005	43,859	19,329
Program Development and Innovation Grants	SCC	94.007	5,101	-,-
Volunteers in Service to America	SU	94.013	7,838	
Subtotal - Direct Programs - Not Clustered		_	\$202,658	\$19,329
Indirect Programs - Not Clustered		_	. ,	
Learn and Serve America Higher Education	SCC	94.005	20.781	
AmeriCorps	FDEP/ FDOEA/ FDOH/	94.006	951,738	194,099
7 411011001120	SCC/ SU	01.000	001,700	101,000
Volunteers in Service to America	SU	94.013	94	
Subtotal - Indirect Programs - Not Clustered		_	\$972,613	\$194,099
Subtotal - U. S. Corporation for National and Community Service		=	\$1,502,445	\$393,867
Executive Office of the President				
Direct Programs - Not Clustered High Intensity Drug Trafficking Areas Program	FDLE/ JAC	95.001	158,074	
Subtotal - Direct Programs - Not Clustered		=	\$158,074	
Subtotal - Executive Office of the President		_	\$158,074	
U. S. Social Security Administration				
Direct Programs - Clustered				
Disability Insurance/SSI Cluster:	EDEO/ EDOU	06.004	100 074 407	
Social Security Disability Insurance	FDFS/ FDOH	96.001	120,674,437	
Subtotal - Direct Programs - Clustered		_	\$120,674,437	
Subtotal - U. S. Social Security Administration			\$120,674,437	

FEDERAL AWARDING AGENCY / PROGRAM NAME	ADMINISTERING AGENCY	CFDA#	2013-2014 EXPENDITURES	2013-2014 TRANSFERS TO SUBRECIPIENTS
U. S. Department of Homeland Security				
Direct Programs - Clustered				
Research & Development Cluster:	CII	07.020	22.755	
Hazard Mitigation Grant Scientific Leadership Awards	SU SU	97.039 97.062	23,755 66,855	
Homeland Security Grant Program	SU	97.067	171,621	
<i>.</i> •	00	-		
Subtotal - Direct Programs - Clustered		_	\$262,231	
Direct Programs - Not Clustered Homeland Security Grant Program	SCC	97.004	9,336	
Non-Profit Security Program	FEOG	97.008	2,082,578	2,082,578
Citizenship Education and Training	SCC	97.010	19,189	2,002,010
Boating Safety Financial Assistance	FFWCC	97.012	4,855,819	
Community Assistance Program State Support Services Element (CAP-SSSE)	FEOG	97.023	358,820	
Flood Mitigation Assistance	FEOG	97.029	4,286,870	4,030,724
Disaster Unemployment Assistance	FDEO	97.034	1,669	
Disaster Grants - Public Assistance (Presidentially Declared Disasters)	FDEP/ FDOT/ FEOG/ SU	97.036	49,555,984	42,526,713
Hazard Mitigation Grant	FDEP/ FEOG/ SCC/ SU	97.039	55,983,513	53,358,009
National Dam Safety Program	FDEP	97.041	106,342	
Emergency Management Performance Grants	FEOG/ SU	97.042	14,634,410	6,041,565
State Fire Training Systems Grants	FDFS	97.043	135,094	
Fire Management Assistance Grant	FEOG	97.046	83,874	83,875
Pre-Disaster Mitigation	FEOG/ SU	97.047	4,513,805	4,277,553
Emergency Operations Center	FEOG FEOG	97.052	2,902,795	2,902,795
Interoperable Emergency Communications Scientific Leadership Awards	SU	97.055 97.062	423,969 29,276	
Homeland Security Grant Program	FDACS/ FDEP/ FDFS/ FDHSMV/ FDLE/ FDMS/ FDOE/ FDOH/ FEOG/ FFWCC/ SCC/ SU	97.067	59,260,306	51,297,087
Buffer Zone Protection Program (BZPP)	FEOG	97.078	0	
Drivers License Security Grant Program	FDHSMV	97.089	932,266	
Repetitive Flood Claims	FEOG	97.092	1,425,807	1,294,015
Severe Repetitive Loss Program	FEOG	97.110	656,910	525,304
Other Federal Awards	FDLE/ SU	97.UNK	136,598	
Subtotal - Direct Programs - Not Clustered		_	\$202,395,230	\$168,420,218
Indirect Programs - Clustered Research & Development Cluster:		_		
Flood Mitigation Assistance	SU	97.029	33,387	
Hazard Mitigation Grant	SU	97.039	277	
Centers for Homeland Security	SU	97.061	97,107	
Other Federal Awards	SU	97.UNK	61,805	
Subtotal - Indirect Programs - Clustered		=	\$192,576	
Indirect Programs - Not Clustered Emergency Management Performance Grants	SU	97.042	6,280	
Homeland Security Grant Program	SCC	97.042	10,650	
Competitive Training Grant	SCC	97.068	7,025	
Rail and Transit Security Grant Program	SCC	97.075	43,713	
Homeland Security-related Science, Technology, Engineering and Mathematics (HS STEM) Career Development Program	SU	97.104	34,412	
Subtotal - Indirect Programs - Not Clustered		_	\$102,080	
Subtotal - U. S. Department of Homeland Security		=	\$202,952,117	\$168,420,218
U. S. Agency for International Development				
Direct Programs - Clustered Research & Development Cluster:				
USAID Foreign Assistance for Programs Overseas	SU	98.001	19,479,112	12,001,415

FEDERAL AWARDING AGENCY / PROGRAM NAME	ADMINISTERING AGENCY	CFDA#	2013-2014 EXPENDITURES	2013-2014 TRANSFERS TO SUBRECIPIENTS
USAID Development Partnerships for University Cooperation and	SU	98.012	20,210	
Development			,	
Subtotal - Direct Programs - Clustered		_	\$19,499,322	\$12,001,415
Direct Programs - Not Clustered USAID Foreign Assistance for Programs Overseas	SU	98.001	28,045	
Subtotal - Direct Programs - Not Clustered		_	\$28,045	
Indirect Programs - Clustered Research & Development Cluster: USAID Foreign Assistance for Programs Overseas	SU	98.001	470,112	
USAID Development Partnerships for University Cooperation and Development	SU	98.012	450,718	215,660
Other Federal Awards	SU	98.UNK	715,625	30,000
Subtotal - Indirect Programs - Clustered		_	\$1,636,455	\$245,660
Indirect Programs - Not Clustered		_	,,,,,,,,	,
USAID Foreign Assistance for Programs Overseas	SCC/ SU	98.001	521,150	
John Ogonowski Farmer-to-Farmer Program	SU	98.009	24,195	050 055
USAID Development Partnerships for University Cooperation and Development	SU	98.012	611,394	259,857
Other Federal Awards	SU	98.UNK	162,746	
Subtotal - Indirect Programs - Not Clustered		_	\$1,319,485	\$259,857
Subtotal - U. S. Agency for International Development		_	\$22,483,307	\$12,506,932
Other Federal Grants				
Direct Programs - Clustered				
Research & Development Cluster:	OLL	00 HMIZ	400 440	
Other Federal Awards	SU	99.UNK 	100,149	
Subtotal - Direct Programs - Clustered		_	\$100,149	
Direct Programs - Not Clustered Other Federal Awards	SU	99.UNK	11,268	
Subtotal - Direct Programs - Not Clustered		_	\$11,268	
Indirect Programs - Clustered				
Research & Development Cluster: Other Federal Awards	SU	99.UNK	11,271	
Subtotal - Indirect Programs - Clustered		_	\$11,271	
Indirect Programs - Not Clustered				
Other Federal Awards	SU	99.UNK	231,963	
Subtotal - Indirect Programs - Not Clustered		_	\$231,963	
Subtotal - Other Federal Grants		=	\$354,651	
Program Totals				
Direct Total Federal Awards Expenditures	Direct Total Federal Awards Expenditures		888,954,726	\$5,729,505,185
Indirect Total Federal Awards Expenditures		\$1	45,193,789	\$1,527,558
Total Expenditures of Federal Awards		\$35.	,034,148,515	\$5,731,032,743
• • • • • • • • • • • • • • • • • • • •		+30	. , -,	, . , , ,

The accompanying notes to the Schedule of Expenditures of Federal Awards are an integral part of this schedule.

⁽¹⁾ These items include non-cash assistance.



NOTE 1 - BASIS OF PRESENTATION AND SIGNIFICANT ACCOUNTING POLICIES

The Schedule of Expenditures of Federal Awards has been prepared in accordance with the United States Office of Management and Budget (OMB) Circular A-133 and presents Federal awards expended by the State of Florida. The Single Audit Act Amendments of 1996 (Public Law 104-156) and the OMB Circular A-133 define Federal awards as Federal financial assistance and Federal cost-reimbursement contracts that non-Federal entities receive directly from Federal awarding agencies or indirectly from pass-through entities. Federal financial assistance is defined as assistance that non-Federal entities receive or administer in the form of grants, loans, loan guarantees, property, cooperative agreements, interest subsidies, insurance, food commodities, direct appropriations, or other assistance.

The following summary of the State of Florida's significant accounting policies and related information is presented to assist the reader in interpreting the Schedule of Expenditures of Federal Awards and should be viewed as an integral part of the accompanying schedule.

• Reporting Entity

The reporting entity for the purposes of the accompanying schedule is the State of Florida primary government (i.e., legislative agencies, the Governor and Cabinet, departments and agencies, commissions, boards of the Executive Branch, and various offices relating to the Judicial Branch), the State Universities (SU), and the State Community Colleges and Florida Colleges (SCC) exclusive of any component units of the State Universities and Community Colleges and Florida Colleges.

• Catalog of Federal Domestic Assistance

The Catalog of Federal Domestic Assistance is a government-wide compendium of individual Federal programs. A five-digit program identification number (CFDA No.) is assigned to each program included in the catalog. Those programs that have not been assigned a CFDA number by the Federal Government and those programs for which CFDA numbers could not be identified are listed as CFDA No. XX.UNK entitled "Other Federal Awards" and are on the accompanying schedule. Note 5 further identifies these awards by a required agency-specific identifier.

• Expenditures

The column on the accompanying schedule captioned "2013-2014 Expenditures" includes amounts using different bases of accounting. The reporting entities also include expenditures related to transfers received from other State Agencies, State Universities, State Community Colleges, and Florida Colleges in this column.

Amounts reported on the accompanying schedule consist of amounts expended from Federal programs by those entities determined in accordance with the accrual, modified accrual, and cash basis of accounting.

The majority of State Agencies, State Universities, State Community Colleges, and Florida Colleges reported expenditures in accordance with the accrual, and modified accrual basis of accounting. The Public Service Commission and Florida International University reported expenditures on the cash basis of accounting.

Expenditures reported for the Unemployment Insurance (UI) Program (CFDA No. 17.225) and the Direct Loans Program (CFDA No. 84.268) are reported using the accrual basis of accounting.

Appropriate adjustments have been made to the expenditures reported on the accompanying schedule to preclude reporting both the transfers of Federal awards between the various State Agencies, State Universities, State Community Colleges, and Florida Colleges, and the subsequent expenditures.

• Transfers to Subrecipients Column

The column on the accompanying schedule captioned "2013-2014 Transfers to Subrecipients" represents the amounts transferred by the State Agencies, State Universities, State Community Colleges, and Florida Colleges to subrecipients that are not included in the State's Schedule of Expenditures of Federal Awards. The amounts in this column are also included in the column captioned "2013-2014 Expenditures". Transfers of Federal awards between the State Agencies, State Universities, State Community Colleges, and Florida Colleges are not included in this column.

• Administering Agency

The agencies and institutions reported as the administering agencies on the accompanying schedule represent the entities that expended and/or administered the respective Federal awards programs.

• American Recovery and Reinvestment Act of 2009 (ARRA)


On February 13, 2009, Congress passed the American Recovery and Reinvestment Act of 2009 (Public Law 111-5)(Recovery Act). The Recovery Act's three main goals are to create and save jobs, jump-start economic activity and invest in long-term economic growth, and promote accountability and transparency in government spending.

To maximize the transparency and accountability of funds authorized under the Recovery Act, recipients covered by the Single Audit Act Amendments of 1996 and OMB Circular A-133 must separately identify the expenditures for Federal awards under the Recovery Act on the Schedule of Expenditures of Federal Awards.

ARRA funds reported during the 2013-2014 Fiscal Year are included within the accompanying schedule. Expenditures reported on the accompanying schedule for ARRA awards totaled \$458,989,211.

• Noncash Assistance

The State participates in several Federal awards programs in which noncash benefits are provided through the State to eligible program participants. The programs that report noncash benefits [i.e., Supplemental Nutrition Assistance Program (CFDA No. 10.551), School Breakfast Program (CFDA No. 10.553), National School Lunch Program (CFDA No. 10.555), Special Supplemental Nutrition Program for Women, Infants, and Children (CFDA No. 10.557), Emergency Food Assistance Program (CFDA No. 10.569), Donations/Loans of Obsolete DOD Property (CFDA 12.700), Donation of Federal Surplus Personal Property (CFDA No. 39.003), Energy Efficiency and Conservation Block Grant Program (CFDA No. 81.128), and Immunization Cooperative Agreements (CFDA No. 93.268)] are identified on the accompanying schedule by a (1) next to the applicable grantor/program. All programs identified with a (1) report 100% of their expenditures as noncash benefits with the exception of Immunization Cooperative Agreements (CFDA No. 93.268), School Breakfast Program (CFDA No. 10.553), National School Lunch Program (CFDA No. 10.555) and Special Supplemental Nutrition Program for Women, Infants, and Children (CFDA No. 10.557). The State distributed vaccine, through the Immunization Cooperative Agreements, valued at \$203,349,813 during the 2013-2014 Fiscal Year. The State distributed noncash benefits in the amount of \$7,417 through the School Breakfast Program, \$74,428,899 through the National School Lunch Program, \$259,483,783 through the Special Supplemental Nutrition Program for Women, Infants, and Children, \$11,399,983 through the Donation of Federal Surplus Personal Property, and \$573,959 through the Energy Efficiency and Conservation Block Grant Program. The State uses the Electronic Benefit Transfer system to issue Supplemental Nutrition Assistance Program benefits (CFDA No. 10.551) to eligible recipients.



Note 2 - Loans and Loan Guarantees

The State of Florida participates in several Federal loan programs in which funds are provided through the State to eligible program participants.

• Higher Education Loans

The current year loan disbursements administered by the State Universities, State Community Colleges, and Florida Colleges for the loan programs Federal Family Education Loans (CFDA No. 84.032) and Federal Direct Student Loans (CFDA No. 84.268) are \$0 and \$2,213,227,813, respectively. Additionally, the SU and SCC reported having a value of loans outstanding for programs Federal Perkins Loan Program – Federal Capital Contributions (CFDA No. 84.038), College Housing and Academic Facilities Loans (CFDA No. 84.142), Nurse Faculty Loan Program (CFDA No. 93.264), Health Professions Student Loans - Including Primary Care Loans/Loans for Disadvantaged Students (CFDA No. 93.342), Nursing Student Loans (CFDA No. 93.364), and ARRA-Nurse Faculty Loan Program (CFDA No. 93.408) in the amounts of \$78,947,643, \$2,609,000, \$1,879,779, \$5,026,027, \$55,527, and \$59,165, respectively.

• State Infrastructure Bank (CFDA No. 20.205)

The Federal State Infrastructure Bank (SIB) for the Highway Planning and Construction Program (CFDA No. 20.205) is an investment fund from which loans and other forms of credit assistance are provided for highway construction, transit capital, or other surface transportation projects. The Federal share (80 percent) of SIB disbursements made during the 2013-2014 Fiscal Year totaled \$22,279,605. This amount is included on the accompanying schedule with other expenditures from the Highway Planning and Construction Program. The balance of SIB loans outstanding at June 30, 2014 totaled \$88,112,261.

• Transportation Infrastructure Finance and Innovation Act (TIFIA) Loan (CFDA No 20.223)

The Transportation Infrastructure Finance and Innovation Act (TIFIA) Loan Program is a form of credit assistance for the Department up to the amount of \$270,000,000. The TIFIA Loan Agreement allows the Department to make draws on the Loans ("2005 RCF Loan" not to exceed \$170,000,000 and "2007 RCF Loan" not to exceed \$100,000,000) to partially reimburse the State Transportation Trust Fund for amounts expended on "Eligible Project Costs" of the Miami Intermodal Center Rental Car Facility. The loan obligations are secured by and will be repaid by Miami-Dade County using Customer Facility Charges and, if necessary, Contingent Rent from the Rental Car Facility. The final draw from the RCF Loan was made on June 25, 2013. There were no eligible funds expended for fiscal year 2013-2014.

• Capitalization Grants for Clean Water State Revolving Funds (CFDA No. 66.458)


A revolving loan trust fund is used by the State to provide loans to eligible recipients for the construction of wastewater treatment facilities and implementation of other water quality management activities. The current year loan disbursements made during Fiscal Year 2013-2014 totaled \$136,650,894 (\$65,346,401 disbursed from the State bank and \$71,304,493 disbursed from the Florida Water Pollution Control Financing Corporation bank). Of the loans disbursed during Fiscal Year 2013-2014, \$67,689,869 were state funded. All other loan disbursements were federally funded. The value of loans made in previous years but are still in the construction phase at June 30, 2014, totaled \$420,722,945, of which \$241,762,729 are pledged to the Florida Water Pollution Control Financing Corporation (Corporation). The Corporation was created pursuant to State law for the purpose of financing or refinancing water pollution control projects and other activities in the State. The Corporation issued debt obligations that were secured by loan repayments and related interest from loans pledged to it from the revolving loan trust fund accounts.

• Capitalization Grants for Drinking Water State Revolving Funds (CFDA No. 66.468)

A revolving loan trust fund is used by the State to provide loans to eligible recipients for infrastructure improvements to drinking water systems and for other eligible activities. The current year loan disbursements made during Fiscal Year 2013-2014 totaled \$70,584,470. Of the loans disbursed during Fiscal Year 2013-2014, \$6,232,039 were state funded. All other loan disbursements were federally funded. The values of loans made in previous years but are still in the construction phase at June 30, 2014, totaled \$82,140,913. Currently, all loan disbursements are federally funded.

• Federal Family Education Loans (CFDA No. 84.032)

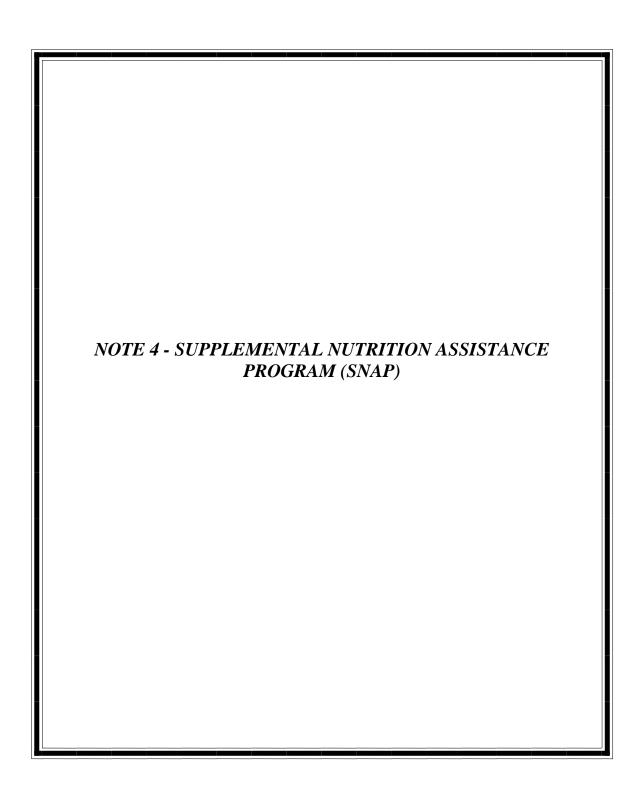
Under the Federal Family Education Loans (FFEL) Program, the U.S. Department of Education guarantees the repayment of loans made to students by participating financial institutions. The Florida Department of Education administers the FFEL Program (CFDA No. 84.032) for the State. During the 2013-2014 Fiscal Year, payments made to lenders to cover student loans in default totaled \$146,653,803. The value of outstanding loans guaranteed at June 30, 2014, totaled \$1,709,219,072.



Note 3 - Unemployment Insurance

The Unemployment Insurance (UI) Program (CFDA No. 17.225) is a unique Federal-State partnership, founded upon Federal law but implemented primarily through State law. Pursuant to this Program, unemployment benefits are paid to eligible unemployed workers for periods of involuntary unemployment. Benefits are paid from Federal funds and from State unemployment taxes that are deposited into the State's account in the Federal Unemployment Trust Fund (FUTF). State benefits were funded from State Taxes. The State's administrative expenditures incurred under this Program are funded by Federal grants. Expenditures reported on the accompanying schedule for the UI Program are identified in the following table.

Federal Administration	150,606,432
Federal Benefits Ex Military/Federal Employees Federal Benefits Emergency	13,593,588 417,820,735
Federal Benefits TRADE/Disaster	1,761,975
State Benefits funded by State Taxes	915,876,498
	1,499,659,228



NOTE 4 - SUPPLEMENTAL NUTRITION ASSISTANCE PROGRAM (SNAP)

The reported expenditures for benefits under the Supplemental Nutrition Assistance program (SNAP) (CFDA No. 10.551) are supported by both regularly appropriated funds and incremental funding made available under section 101 of the American Recovery and Reinvestment Act of 2009. The portion of total expenditures for SNAP benefits that is supported by Recovery Act funds varies according to fluctuations in the cost of the Thrifty Food Plan, and to changes in participating household's income, deductions, and assets. This condition prevents USDA from obtaining the regular and Recovery Act components of SNAP benefits expenditures through normal program reporting processes. As an alternative, USDA has computed a weighted average percentage to be applied to the national aggregate SNAP benefits provided to households in order to allocate an appropriate portion thereof to Recovery Act funds. This methodology generates valid results at the national aggregate level but not at the individual State level. Therefore, we cannot validly disaggregate the regular and Recovery Act components of our reported expenditures for SNAP benefits. At the national aggregate level, however, Recovery Act funds account for approximately 7.79 percent of USDA's total expenditures for SNAP benefits in the Federal fiscal year ended September 30, 2013, and 0.64 percent of USDA's total expenditures for SNAP benefits in the Federal fiscal year ended September 30, 2014.



FEDERAL AWARDING AGENCY / PASS-THROUGH GRANTOR NAME	PASS-THROUGH GRANTOR NUMBER	ADMINISTERING AGENCY	CFDA NUMBER	2013-2014 EXPENDITURES
Office of National Drug Control Policy				
California Institute of Technology	91768/ 91780	SU	07.UNK	15,215
CFD Research Corporation	105855	SU	07.UNK	35,000
Interdisciplinary Consulting Corporation	102544	SU	07.UNK	137,861
Jet Propulsion Laboratory	102651/ 103117/ 104242/ 108311/ 110396/ 93742/ 96567	SU	07.UNK	165,991
National Space Biomedical Research Institute	92008	SU	07.UNK	55,576
Prioria Robotics, Inc.	105939	SU	07.UNK	27,588
QinetiQ North America	105802	SU	07.UNK	47,316
Space Telescope Science Institute	103183/ 112215/ 112946/ 78336/ 89715/ 95944	SU	07.UNK	64,498
Universities Space Research Association	104788	SU	07.UNK	6,603
Wyle Aerospace Group	101159	SU	07.UNK	2,910
Total - Office of National Drug Control Policy				\$558,558
U. S. Department of Agriculture				
Archbold Biological Station	36374	SU	10.206	154
Association of Research Directors, Inc.	3077	SU	10.310	848
Auburn University	98833/ 98834	SU	10.307	44,507
Auburn University	105590	SU	10.500	5,424
Auburn University	111199	SU	10.UNK	7,723
Citrus Research and Development Foundation	105472	SU	10.UNK	99,782
Colorado State University	87427	SU	10.303	15,909
Columbia University	97507	SU	10.001	520,686
Cornell University	109463/ 111009	SU	10.025	23,650
Cornell University	107601/ 62140-10085	SU	10.253	26,540
Cornell University	90260	SU	10.303	1,211
Cornell University	112773/ 2011-51181-30635	SU	10.309	13,624
Cornell University	112631	SU	10.310	5,148
Fairchild Tropical Botanic Garden	Award Letter/Grad Assitanceship to E Warschefsky		10.UNK	24,973
Florida Specialty Crop Foundation	101059/ 109348/ 114279/ 114280/ 114409/ 114411/ 99082	SU	10.170	190,323
Florida Specialty Crop Foundation	113856/ 94262/ 98982	SU	10.UNK	64,938
Frostburg State University	116464	SU	10.001	1,039
Frostburg State University	111040	SU	10.UNK	2,783
GeoSpider, Inc.	105083/ 112929	SU	10.212	14,322
Gulf Coast Workforce Development Board, Inc.	14-GCSC-WFC-FSET/SNAP	SCC	10.561	10,000
Iowa State University	92826	SU	10.303	48,899
Kansas State University	102915/ 102916/ 114309	SU	10.310	58,059
Kansas State University	107159/ 107160/ 111823/ 111824/ 115154	SU	10.500	56,027
Langston University	LU-4-19141	SU	10.207	5,362
Louisiana State University	110140/ 110141	SU	10.310	22,865
Michigan State University	100753/ 102930/ 97106/ 97115	SU	10.309	227,256
Michigan State University	95869	SU	10.310	32,761
Mississippi State University	106958/ 107106/ 113255	SU	10.200	86,053
Mississippi State University Southern Regional Aquaculture Center	108175	SU	10.200	525
Mushroom Council	95320	SU	10.UNK	2,886
National Honey Board	107713/ 114028	SU	10.UNK	39,701
North Carolina State University North Carolina State University	114559 103305/ 107904/ 108802/ 108803/	SU SU	10.001 10.303	11,221 112,753
	109905/ 112671/ 114052/ 114053/ 115399/ 115955/ 115956			
North Carolina State University	112493/ 92446/ 99452/ 99453/ 99454		10.309	134,003
North Carolina State University	100780	SU	10.912	9,465
North Carolina State University	113735	SU	10.UNK	22,426
North Dakota State University	88496	SU	10.310	3,126
Purdue University	104258	SU	10.777	11,565
Rutgers University	105690	SU	10.001	13,864
Rutgers University	105558/ 111685/ 99211	SU	10.025	78,028
Rutgers University	105871	SU	10.307	6,388

FEDERAL AWARDING AGENCY / PASS-THROUGH GRANTOR NAME	PASS-THROUGH GRANTOR NUMBER	ADMINISTERING AGENCY	CFDA NUMBER	2013-2014 EXPENDITURES
Rutgers University	90433/ 99322/ 99323	SU	10.309	70,773
Tampa Bay Estuary Program	P.O. 6696	SU	10.UNK	892
Texas A & M Research Foundation	102924	SU	10.025	7,093
Texas A & M Research Foundation	78300/ 81297/ 93170	SU	10.303	32,417
Texas A & M Research Foundation	92048/ 92049	SU	10.309	86,417
Texas A & M Research Foundation	101177/ 104538/ 111995	SU	10.310	156,199
Texas A&M - Ag Programs Contracts & Grants	106517	SU	10.305	3,241
The Ohio State University Research Foundation	103660	SU	10.303	16,293
Timucuan Trail Parks Foundation	1204-001	SU	10.505 10.UNK	4,241
	36-22091-287			
Tuskegee University	** ==** : =**	SU	10.216	11,865
Unite De Gestion	113141	SU	10.UNK	104,492
University of Arkansas	109896	SU	10.500	5,571
University of California, Davis	100699	SU	10.170	97,304
University of California, Davis	92929/ 93273	SU	10.200	2,259
University of California, Davis	84671	SU	10.303	30,280
University of California, Davis	84482/ 89720/ 89721/ 89722/ 89723/ 89724/ 89725/ 89728	y SU	10.309	312,659
University of California, Riverside	89626/ 99021	SU	10.310	127,704
University of Cincinnati	007680 PO L12-4500062819	SU	10.961	39,647
University of Georgia	91687	SU	10.200	10,043
University of Georgia	100003/ 102064/ 104370/ 106461/ 108195/ 110399/ 114298/ 115422/ 116100/ 88207/ 88849/ 93084/ 96759 97929/ 99813/ 99814		10.215	265,587
University of Georgia	107480/ 107481/ 107741/ 108612	SU	10.310	145,699
University of Georgia	100004/ 105944/ 111445	SU	10.500	42,028
University of Illinois at Urbana-Champaign	111261	SU	10.250	33,394
University of Illinois at Urbana-Champaign	96868	SU	10.500	24,703
University of Kansas Center for Research, Inc.	107899	SU	10.500	38,500
University of Kentucky	107191	SU	10.500	98,771
University of Kentucky	108245	SU	10.UNK	57,790
University of Maine	107054/ 93315	SU	10.200	8,127
-	100333	SU	10.200	753
University of Maryland, College Park				
University of Maryland, College Park	98869/ 98870/ 98871	SU	10.309	314,652
University of Maryland, College Park	103122	SU	10.500	63,484
University of Minnesota	90779	SU	10.315	3,320
University of Nebraska Medical Center	99646	SU	10.500	18,877
University of Nebraska, Lincoln	107290/ 109172	SU	10.500	283,736
University of Tennessee	108314	SU	10.310	2,157
University of Tennessee	104130	SU	10.320	39,379
University of the Virgin Islands	98519	SU	10.UNK	13,845
University of Wisconsin-Madison	92605	SU	10.310	44,284
Virginia State University	P1200638	SU	10.216	818
Washington State University	90033	SU	10.303	30,266
Washington State University	87485	SU	10.309	54,987
Washington State University	106434/ 115102	SU	10.UNK	54,116
Total - U. S. Department of Agriculture	100-10-1/ 110-102	00	10.01410	\$4,815,480
U. S. Department of Commerce				
Cetacean Logic Foundation, Inc.	92925	SU	11.417	473
Earth Networks	100758	SU	11.UNK	80,232
Florida Sea Grant College	R/L4-B-66-H/ UF12047-R/C-E-56/ UF13022A	SU	11.417	113,957
Global Science & Technology, Inc.	069000524033793	SU	11.UNK	67,225
Gulf & South Atlantic Fisheries Foundation, Inc.	91-10-120000/0	SU	11.452	8,627
Gulf of Mexico Alliance	GOMA 121128-00	SU	11.454	26,323
Gulf of Mexico Alliance	#121117-00/ #121123-00/ 121124-00) SU	11.463	44,992
Gulf of Mexico Alliance	100304	SU	11.473	3,393
Gulf States Marine Fisheries Commission	96068	SU	11.477	43,124
Industrial Economics Inc.	Agreement# 5700-FIU; NOAA # AB133C-11-CQ-0050	SU	11.UNK	214,448
Mississippi State University	191001-363405-03	SU	11.432	736,659
National Estuarine Research Reserve Association	Agreement No. 3-2011	SU	11.419	24,448
National Fish and Wildlife Foundation	101337	SU	11.463	1,126

FEDERAL AWARDING AGENCY / PASS-THROUGH GRANTOR NAME	PASS-THROUGH GRANTOR AD NUMBER	MINISTERING AGENCY	CFDA NUMBER	2013-2014 EXPENDITURES
National Marine Sanctuary Foundation	09182013GRT10389	SU	11.429	6,183
New England Aquarium	2592	SU	11.452	23,315
North Pacific Research Board	NPRB Project 1229	SU	11.472	51,130
Nova SouthEastern University	Prime: NA10NOS4260221 / NSU Acct # 331247	SU	11.426	216
Photo Science	P.O. #002002MD	SU	11.435	13,084
Prince William Sound Science Center	Contract 13-85-04	SU	11.472	34,559
Rosenstiel School for Marine & Atmospher	S13-0002 PO # AB82800	SU	11.432	32,799
Skidaway Institute of Oceanography	102944/ 92088	SU	11.473	16.388
Southeast Coastal Ocean Observing Regional Association	100455/ 100S.11(033)USF.ML.O/ 100S.11(033)USF-HFR/ 100S.11(033)USF-MOOR/ 110769/ IOOS.11(033)USF.BW.O/ IOOS.11(033)USF.CM.O	SU	11.012	420,416
Southwest Florida Regional Planning Council	20266	SU	11.302	10,295
Texas A & M Research Foundation	01200006	SU	11.012	18,164
Texas A & M Research Foundation	S100078	SU	11.427	4,010
Texas A & M Research Foundation	99-S120305	SU	11.473	1,495
Texas A & M University	S120011	SU	11.012	36,099
Texas A & M University	\$100079	SU	11.427	814
Texas A & M University	14-03	SU	11.433	1,787
•	106057	SU		
The Nature Conservancy			11.463	56,170
The Nature Conservancy	107440	SU	11.UNK	15,866
University Corporation for Atmospheric Research	Z12-98098	SU	11.467	522
University of British Columbia	17R48719/NA08NMF4390474	SU	11.439	10
University of Georgia	RR100-521/4785126	SU	11.430	3,219
University of Maryland	PO 4045 (CA 12-08)	SU	11.012	72,806
University of Miami	S140020	SU	11.417	11,393
University of Miami	SubAward NoS12-0028/ SubAward#S130013	SU	11.431	53,718
University of Miami	109111/ S12-0002 / PO# P167918, Prime NA10OAR4320143/ S12-004; PO#P168133/ S13-0003; PO#AB82809/ S13- 0006/P.O.AB82924/ S13-0007/ S13- 0008/PO AB83110/ S13-0017/PO# AB95273/ S14-0006/ S14-0007/ S14- 0008/ Sub Award No. S12-0005			1,609,555
University of Miami	S140021	SU	11.433	10,373
University of Miami	91140/ S120010/ SUBAWARD # S120012	SU	11.478	119,037
University of Mississippi	115785	SU	11.417	2,606
University of New Hampshire	100042/ 100044/ 103649/ 108170/ 12- 068/ 98087	SU	11.419	181,016
University of New Hampshire	100042/ 100044/ 103649/ 108170/ 12- 068/ 98087	FDEP	11.419	321,055
University of Southern Mississippi	USM-GR04905-01	SU	11.400	4,951
University of Southern Mississippi	99061	SU	11.417	43,186
University of Southern Mississippi	USM-GR04445-002	SU	11.432	50,465
University of Southern Mississippi	93766	SU	11.463	27,444
Virginia Aquarium & Marine Science Center	Project #596, subcontract VAQF 596- SC-04	SU	11.472	5,646
Weeks Bay Foundation	GOMA 121130-00	SU	11.454	704
Total - U. S. Department of Commerce				\$4,625,523
U. S. Department of Defense				
Academy of Applied Science	1209/ 1255/ 1301/ 1303	SU	12.431	4,487
Academy of Applied Science	14-03/14-03A	SU	12.630	201
Academy of Applied Science	14-01/ 14-33/Prime W911NF-10-2-0076	SU	12.UNK	684
Advanced Conductor Technologies	`N00024-12-P-4053/ FSU-030414-1	SU	12.UNK	38,636
Advanced Cooling Technologies, Inc.	18401	SU	12.UNK	22,494
Advanced Technology International	107218/ 88117/ 88118/ 90381	SU	12.UNK	663,565
AECOM	101359	SU	12.UNK	107
Agiltron, Inc.	105062	SU	12.UNK	111,547

EDERAL AWARDING AGENCY / ASS-THROUGH GRANTOR NAME	PASS-THROUGH GRANTOR A NUMBER	DMINISTERING AGENCY	CFDA NUMBER	2013-2014 EXPENDITURES
ALAKAI Defense Systems	DTRA-NIDEL-001/ SubGrnt:DTRA-LIF- 001/ TTSES-FAM001	SU	12.351	116,320
Albany Medical College	108146	SU	12.431	49,906
Alion Science and Technology	SCR1127711/ SCR1127755/ SUB1113617MDT/ SUB1126956	SU	12.UNK	165,388
American Burn Association	107153/ W81XWH-09-2-0194	SU	12.420	5,875
Anyar, Inc.	102066	SU	12.UNK	3,999
Apogee Research, LLC	FFPLOE 73013	SU	12.910	59,809
Applied Research Associates	S00006600012U	SU	12.UNK	17,846
Arizona State University	10-237/ 10-267	SU	12.300	67,406
Arizona State University	14-435	SU	12.351	61,566
Arizona State University	20121217	SU	12.UNK	7,274
Auburn University	105031/ W912HQ0110C00008	SU	12.UNK	154,661
Avita Medical Americas, LLC	6/10/11 AMA/USF	SU	12.420	1,321
BAE Systems	107117/ 787302	SU	12.910	302,446
BakerAECOM, LLC	UCFPTS002	SU	12.UNK	13,706
Banyan Biomarkers Inc.	109660/ 95731	SU	12.420	107,442
Banyan Biomarkers Inc.	100206	SU	12.UNK	104,209
Battelle Memorial Institute	392405/ US001-0000420877	SU	12.UNK	7,470
Brown and Caldwell	PO16546	SU	12.UNK	121,918
CACI International Inc	W15P7T-09-D-P013/TESS Task Order 0028 - S14-129863	SU	12.UNK	70,250
California Institute of Technology	103000/ 115234	SU	12.800	83,318
CFD Research Corporation	110748	SU	12.800	12,696
CG2, Inc.	S500411	SU	12.UNK	27,027
Chemring Ordnance	167980	SU	12.910	99,309
Chenega Federal Systems, LLC	PO16007900006	SU	12.UNK	57,831
Cherokee Nation Technology Solutions	109582/ 109622/ 109623/ 109624/ 109638/ 109643/ 109644/ 113609	SU	12.UNK	378,450
Childrens Board of Hillsborough County	Agreement of 10/1/12	SU	12.UNK	20,765
City of Bartow	Research Agt.	SU	12.UNK	11,707
City of Lakeland	P.O. 250261	SU	12.UNK	1,302
City of Tampa	PO POCT13100077/ Work Order 8/ Work Order 9 & POCT1	SU	12.UNK	7,752
City of Winterhaven	P.O. #300-3105	SU	12.UNK	1,407
Clarkson Aerospace	FL ATL 13-S7700-01-C2	SU	12.800	14,397
Clarkson Aerospace	13-S7700-01-C1 (Prime#FA8650-13-C- 5800)	SU	12.UNK	24,857
Cole Engineering Services, Inc	139713C1313005	SU	12.UNK	84,015
Combustion Research and Flow Technology, Inc.	66575/ 73468	SU	12.300	291
Composite Technology Development	14918	SU	12.UNK	33,519
Concurrent Technologies Corporation	901	SU	12.910	412
Covitect Inc.	104685	SU	12.910	26,807
Covitect Inc.	110248	SU	12.UNK	21,899
CSU Fullerton Auxilliaty Services Corporation	100652/ 104772/ 81095	SU	12.420	110,126
Defense Electronics Corporation	101035	SU	12.UNK	270
Defense Engineering Corporation	PO#10070 (Prime# FA8650-12-1376 0001)	SU	12.UNK	7,406
Denver Research Institute	012/ MSRC-FY13-Diss01	SU	12.420	12,847
Denver Research Institute	089009524032106	SU	12.UNK	40
Design Interactive, Inc.	EGO6389UCF	SU	12.UNK	22,981
Digital Engineering and Imaging, Inc.	104971	SU	12.300	64,318
Digital Engineering and Imaging, Inc.	96918	SU	12.UNK	30,836
DSCI	PERCEPTS2726	SU	12.300	93,598
Duke University	11ONR1067	SU	12.300	120,664
Dynamic Animation Systems, Inc.	MATREX0036UCF01	SU	12.UNK	212,408
Earth and Space Research	09-92 2007-140	SU	12.300	22,421
Eclipse Energy Systems, Inc.	102015	SU	12.431	51,704
Educational Testing Service	PO # 72190	SU	12.UNK	58,807
Eric N. Landis, PhD, PE	114568	SU	12.UNK	6,052
Exponent	90757	SU	12.UNK	83,918
FIBERTEK, Inc.	106729	SU	12.UNK	23,641
Florida Hospital Association	U60957-08102012	SU	12.UNK	29,403
a i ioopitai / toooliation	330001 00102012	55	12.01VIX	20,700

FEDERAL AWARDING AGENCY / PASS-THROUGH GRANTOR NAME	PASS-THROUGH GRANTOR AD NUMBER	MINISTERING AGENCY	CFDA NUMBER	2013-2014 EXPENDITURES
Florida Turbine Technologies, Inc.	109019	SU	12.UNK	20,929
Frontier Technology, Inc.	107870/ 67310/ 97553/ 99314	SU	12.UNK	75,786
General Dynamics	201200683/ 201301027/ 201307027/ PO#2013-01027	SU	12.UNK	899,673
General Technical Services	113039/ GTS-S-13-024/ GTS-S-14-167	SU	12.UNK	205,455
George Mason University	E2025231	SU	12.910	249,077
Georgia Aquarium, Inc.	AGR-13-60	SU	12.300	14,840
Georgia Institute of Technology	RB250G2	SU	12.800	191,303
Georgia Institute of Technology	RE314-G1 (Prime#HR0011-14-1-0002)	SU	12.910	12,369
Georgia State University	SP00011356-04	SU	12.300	34,938
GlaxoSmithKline	101069/ 101071/ 107739/ 107756/ 108827/ 109195/ 109953/ 113098/ 116489	SU	12.UNK	928,178
Global Technology Connection, Inc.	FA8650-13-M-2329	SU	12.UNK	9,757
Green Biofuels Corporation	FOA-12-15-PKM	SU	12.800	8,530
Harvard University	113121	SU	12.UNK	208,667
Helicon Chemical Company LLC	N6833514C0072	SU	12.UNK	11,699
Henry M. Jackson Foundation for the Advancement of Military	102906/ 102940/ 103130	SU	12.UNK	413,018
Hillsborough County Parks & Recreation	PO DPPR13392277	SU	12.UNK	3,119
Hillsborough County Public Works Department	PO DPPW12512027 &	SU	12.UNK	4,311
Hillsborough River Watershed Alliance	Letter Agreement	SU	12.UNK	26
Howard University	92978	SU	12.431	148,537
ICF Incorporated LLC	100083.0.008.001.02/ 100083.0.008.001.03/ 1000830006	SU	12.UNK	30,363
Illinois Institute of Technology	SA531-0813-6405	SU	12.431	64,895
Inertial Labs, Inc	UCF01NOV12/ W911QX12C0035	SU	12.UNK	198,476
Infoscitex Corporation	5004-S001	SU	12.800	20,852
Institute of International Education	106447/ 112945	SU	12.550	203,569
Integrated Adaptive Applications, Inc.	102860/ 108755	SU	12.300	55,080
Integration Innovation, Inc.	107502	SU	12.800	18,899
Intelligent Fiber Optic Systems Corporation	87355	SU	12.UNK	9,831
Intelligent Fusion Technology, Inc.	0092	SU	12.UNK	20,299
Intralytix, Inc.	104199	SU	12.UNK	69,773
Invincea	PO 1010-103-4	SU	12.910	31,022
lowa State University	102727/ UF Subward Agreement 421- 20-31A	SU	12.800	209,662
Israel Ministry of Defense	4440151362/ 4440335493/ 4440490215/ 96402	SU	12.UNK	396,309
Jackson State University	634A67	SU	12.630	53,596
Jacobs Engineering Group	PO 35DK4001-P13-0003, Prime W9113M-12-C-0041	SU	12.UNK	5,250
Jardon & Howard Technologies, Inc.	JHT12S0003/ JHT13S0002	SU	12.UNK	54,328
Kai, LLC	217000524031978	SU	12.300	225,887
Kent Optronics, Inc.	FA8651-13-M-0170/ W909MY-11-C- 0062	SU	12.UNK	187,052
L-3 Communications Corporation	POJN42856	SU	12.UNK	29,090
Lake County Water Authority	PO 20130591 & AGT	SU	12.UNK	7,831
Leidos	P010156183	SU	12.UNK	51,746
M4 Engineering	283000524033874/ N/A	SU	12.UNK	33,764
MacroGenics, Inc.	U380909012010	SU	12.UNK	76,227
Mainstream Engineering Corporation	104166/ 97703/ AR0003B	SU	12.UNK	142,329
Massachusetts General Hospital	113181/ 222851	SU	12.420	29,729
Materials and Electrochemical Research Corporation	PRIMEN0001411M0190JOB9227	SU	12.UNK	252
MATSYS, Inc.	MATSYSSA1212	SU	12.UNK	36,971
Milliken Healthcare Products, LLC	103417	SU	12.420	1,602
Mote Marine Laboratory	MML-107-546	SU	12.420	8,189
NanoSonic Inc.	90477	SU	12.300	18,813
New Mexico State University	115829	SU	12.UNK	5,510
North Carolina A&T State University	280652A	SU	12.UNK	103,676
Northrop Grumman Corporation	8200158143	SU	12.UNK	35,228
Novartis Pharmaceutical Corporation	ACZ88512201 TrialNet	SU	12.UNK	536,503
Optigrate	FA8650-13-C-1523	SU	12.UNK	197,997

FEDERAL AWARDING AGENCY / PASS-THROUGH GRANTOR NAME	PASS-THROUGH GRANTOR NUMBER	ADMINISTERING AGENCY	CFDA NUMBER	2013-2014 EXPENDITURES
Orange County Florida	Contract Y12-167-ZM/ DO 000000143440 &/ PO M0000006227	SU 2	12.UNK	40,765
Pennsylvania State University	111537	SU	12.300	265,178
Pennsylvania State University	4970-UCF-AFRL-7225/ 97582	SU	12.UNK	195,691
Plasmonics, Inc.	W911QX13	SU	12.UNK	66,175
PolarOnyx	FA9550-12-C-0033	SU	12.800	81,515
Prism Informatix, LLC	1202-002	SU	12.910	11,068
Propagation Research Associates, Inc.	81919/ 82062	SU	12.UNK	38
Protection Engineering Consultants	108502	SU	12.UNK	23,249
Q-Peak Inc.	FA9550-14-C-0012	SU	12.UNK	12,710
Radiance Technologies	14S0262	SU	12.UNK	10,000
Raytheon BBN Technologies	14068/ PO # 9500011316	SU	12.UNK	33,943
Raytheon Company	4200615663/ 4200870023	SU	12.UNK	23,820
Reactive Innovations LLC	115050	SU	12.UNK	574
Realize Bradenton, Inc.		SU	12.UNK	13
Research Foundation of SUNY	Letter Agreement 102171	SU	12.420	12,676
Research Foundation of SUNY		SU		,
	109559/ 109560		12.910	365,126
Rice University	R17422	SU	12.431	171,263
RINI Technologies, Inc.	PO10022012	SU	12.800	8,751
RINI Technologies, Inc.	FA8650-13-C2427	SU	12.UNK	52,846
Rutgers University	102742/ 103316	SU	12.420	383,581
Sanford-Burnham Medical Research Institute	1176601	SU	12.420	1,630
Sarasota County Government	PO PO120534/ PO132146	SU	12.UNK	40,719
Science Applications International Corporation	P010099181/ P010107740	SU	12.UNK	50,793
Sciperio	01066-USF	SU	12.910	20,713
sdPhotonics, LLC	W31P4Q-13-C-0030	SU	12.UNK	1,789
Seaward Services, Inc.	48-26033	SU	12.300	21,356
Seminole County Department of Public Works	Notice to Proceed	SU	12.UNK	13,992
Shaw Environmental	96314	SU	12.UNK	44,228
Silicon Informatics, Inc.	SI-2013-001	SU	12.UNK	17,930
Sim Ventions, Inc	1320010052	SU	12.UNK	25,000
Sinmat, Inc.	100604	SU	12.UNK	15,775
SkySight Technologies, LLC	4228-7051	SU	12.UNK	2,291
Small Tree Communications	70719	SU	12.UNK	49,913
Sonalysts, Inc.	1010465	SU	12.UNK	1,744
SRI International	206-000084	SU	12.910	85,673
SRI International	S96000019/SRAS000901, Prime FA7014-12-C-1008	SU	12.UNK	28,086
Stanford University	6028293447059A	SU	12.300	44,403
Stevens Institute of Technology	SU AWARD 527767-02	SU	12.300	11,440
Tai Yang Research Corporation	N0014-11-C-0442	SU	12.UNK	96,880
Taylor Engineering, Inc.	1003513	SU	12.UNK	51,282
Technology and Communications Systems	FA8650-12-M-1389	SU	12.800	9,423
Tel Aviv University	93006	SU	12.UNK	4,384
Texas A & M Research Foundation	98142	SU	12.800	39,475
Texas A & M University	C1441	SU	12.800	79,900
Texas A & M University	02S130275/ B3531	SU	12.UNK	80,337
Texas A&M - Texas Engineering Experiment Station	101387/ 80432	SU	12.300	129,637
The CS Draper Laboratories, Inc.	SC001-000000701	SU	12.420	65,825
The Go Braper Laboratories, Inc. The Geneva Foundation	106459/ 114158	SU	12.420	23,448
Tribologix, Inc.	86908	SU	12.420 12.UNK	6,108
Trident Systems	94361	SU	12.UNK	107,212
UES, Inc.	101485	SU	12.800	1,100
UES, Inc.	S925001004/ S95317MR008	SU	12.UNK	38,976
Universal Technology Corporation	14S590-0004-02-C23	SU	12.800	21,639
Universal Technology Corporation	14-S2604-04-C26	SU	12.UNK	33,446
University of Alabama, Birmingham	341952-017	SU	12.420	75
University of Arizona	Y561920	SU	12.630	47,034
University of Arkansas	88353/ 88354	SU	12.UNK	26,560
University of California, Los Angeles	1015 G PA092	SU	12.910	60,835
	111403/ 111724	SU	12.420	211,410
University of California, San Francisco	111403/1111/24	•••		211,110
University of California, San Francisco University of Cincinnati	7108	SU	12.420	32,381

FEDERAL AWARDING AGENCY / PASS-THROUGH GRANTOR NAME	PASS-THROUGH GRANTOR AD NUMBER	MINISTERING AGENCY	CFDA NUMBER	2013-2014 EXPENDITURES
University of Maryland	PO D167863/ PO# T166261	SU	12.431	67,539
University of Maryland, College Park	Z874901	SU	12.300	371,966
University of Maryland, College Park	Z885903	SU	12.431	220,727
University of Memphis	W911NF-12-2-0030	SU	12.431	24,880
University of Miami	M162298/ Subaward 66936N	SU	12.420	36,799
University of Miami	66875C	SU	12.UNK	76,917
University of Michigan	3002912500	SU	12.300	72,005
University of Michigan	FA95500070100547	SU	12.800	1,122
University of Michigan	3002531103	SU	12.UNK	53,037
University of Missouri	C000329912	SU	12.420	176,666
University of Missouri	80520	SU	12.UNK	60,432
University of Montana	95751	SU	12.800	37,056
University of New Mexico	433453-87CS/ 89763	SU	12.351	178,474
University of New Mexico	98946	SU	12.UNK	60,462
University of North Carolina, Charlotte	2010066901UCF	SU	12.800	67,835
University of Pennsylvania	66670	SU	12.800	99
University of Pittsburgh	100783	SU	12.420	10,957
University of Texas, Dallas	120057	SU	12.420	23,288
University of Texas, El Paso	26-0203-72-61	SU	12.431	21,962
University of Utah	Subaward Agreement# 10028801	SU	12.630	57,319
University of Wyoming	NGA4355DA	SU	12.630	24,033
Virginia Polytechnic Institute	SUBAWARD 450196-19030	SU	12.300	11,261
Wake Forest University Health Sciences	102224	SU	12.420	101,298
West Virginia University	10-558-FIU, W911NF-10-2-0074	SU	12.UNK	283
Westshore Alliance	PO 2012-01	SU	12.UNK	7,381
White Oak Technologies	109455	SU	12.UNK	74,923
Worcester Polytechnic Institute	132154510300	SU	12.UNK	14,702
otal - U. S. Department of Defense				\$16,173,048
J. S. Department of Housing and Urban Development				
Arizona State University	96956	SU	14.UNK	4,380
Central Florida Regional Planning Council	110346/ 96278	SU	14.703	69,007
East Central Florida Regional Planning Council	106703	SU	14.703	83,000
Florida Housing Finance Corporation	109580	SU	14.UNK	64,972
Gainesville Housing Authority	84254/ 91002	SU	14.UNK	490
Health Planning Council of South West Florida, Inc.	CODIL	FDOH	14.241	37,000
otal - U. S. Department of Housing and Urban Development				\$258,849
. S. Department of the Interior				
Alabama Dept of Conservation and National	STURGEON EDNA 15-615	SU	15.615	23,129
Cape Cod National Seashore	H5000070400	SU	15.UNK	2,891
Coastal Technology Corporation	Master / TA 2013-2/ Master Agreement	SU	15.UNK	40,697
Everglades Foundation	Prime Award No: J5296-10-0001	SU	15.UNK	3,106
North Carolina State University	2012-2599-01/ 2014-0322-01	SU	15.820	75,125
Nova Southeastern University	074012524032403	SU	15.634	54
Raytheon BBN Technologies	9500010738	SU	15.UNK	192,072
SRI International	206000028	SU	15.UNK	466,257
University of Oregon	271220A	SU	15.423	80,032
University of Southern Mississippi	USM-GR05064-001	SU	15.805	696
University of Vermont	26275 Florida	SU	15.945	13,437
University of Washington	NPS George M Wright Climate Change	SU	15.UNK	4,789
otal - U. S. Department of the Interior	Fellowship			\$902,285
J. S. Department of Justice				
Alachua County Sheriffs Office	2014-JAGC-ALAC-3-E5-081	SCC	16.738	4,197
	142001524032648	SU	16.588	7,652
City and County of Honolulu	2008-WE-AX-0031	JAC	16.590	20.050
-	2008-WE-AX-0031 2009-DJ BX 1256/ 2011-DJBX3288/	JAC JAC	16.590 16.738	20,050 91,310
City and County of Honolulu City of Jacksonville				

FEDERAL AWARDING AGENCY / PASS-THROUGH GRANTOR NAME	PASS-THROUGH GRANTOR AI NUMBER	OMINISTERING AGENCY	CFDA NUMBER	2013-2014 EXPENDITURES
Florida Council Against Domestic Violence	12-8036-SAO/ 14-8028-SAO/ 14-8029- SAO/ 14-8030-SAO/ 14-8031-SAO/ 14- 8032-SAO/ 14-8033-SAO/ 14-8034- SAO/ 14-8035-SAO/ 14-8037-SAO/ 14- 8038-SAO/ 14-8039-SAO/ 14-8040- SAO/ 14-8041-SAO/ 14-8042-SAO/ 14- 8043-SAO	JAC	16.588	1,859,617
Hillsborough County	2010-DJ-BX-1530	JAC	16.738	6,701
Hillsborough County	2009-SC-B9-0068	JAC	16.808	17,529
Home Builders Institute	142001524031158/ 142001524031289	SU	16.580	33,575
Institute for Intergovernmental Research	2013-4075-02	SU	16.UNK	25,878
John Finn Institute	2013-001	SU	16.560	21,025
Louisiana State University	Contract ID#PH-14-112-001	SU	16.560	14,065
National 40H Council	110873	SU	16.726	60,381
National Court Appointed Special Advocate Association	2009-SB-B9-3154/ FL-10905-13-1013-S	JAC	16.756	27,042
Palm Beach Board of County Commissioners	R20120350	SU	16.738	291
Palm Beach County Board of Court	R20130393	SU	16.585	4,569
Palm Beach County Board of Court	141010524032436	SU	16.590	58,734
Port St. Lucie Police Department	CONTRACT 11-331	SU	16.738	32,613
Research Triangle Institute International	43210213168	SU	16.560	28,674
Seminole Behavioral Healthcare	093020131GRT11442	SU	16.745	17,012
Seminole County Sheriffs Office	41183	SU	16.UNK	4,111
Signalscape	79151	SU	16.UNK	1,872
University of Illinois, Chicago	2008-04381-15-00-DT	SU	16.560	19,932
University of Massachusetts	S51000000024889	SU	16.560	11,534
University of Portsmouth	Reference: 14732	SU	16.300	2,229
University of Texas, El Paso	Subaward No. 2014054558 / Prime No. J-FBI-10-009/ Subaward No. 26-3002- 4131 / Prime No. J-FBI-10-009	SU	16.UNK	140,279
Wake Forest University Health Sciences	101045	SU	16.560	740
World Relief Tampa	2011VTBXK013	SCC	16.320	2,013
Total - U. S. Department of Justice				\$2,518,521
U. S. Department of Labor				
Anne Arundel Community College	TC-22520-11-60-A-24	SCC	17.282	375,114
CareerSource Florida	CSF04022014	SU	17.258	142,496
CareerSource Heartland	COO1021	SCC	17.259	261,790
CareerSource North Central Florida	IF-23244-12-60-A-12	SU	17.283	2,653
CareerSource South Florida	WS-YS-FBTP-PY13-04-00	SCC	17.259	42,000
CareerSource Tampa Bay	#12-103	SU	17.207	32,861
CareerSource Tampa Bay	14-1077	SU	17.258	22,965
Gulf Coast Workforce Development Board, Inc.	14-GCSC-WFC-Military/ 14-GCSC- WFC-Wagner-Peyser	SCC	17.207	70,110
Gulf Coast Workforce Development Board, Inc.	14-GCSC-WFC-EUC-RES/ 14-GCSC- WFC-REA/ 14-GCSC-WFC-UC	SCC	17.225	94,813
Gulf Coast Workforce Development Board, Inc.	14-GCSC-WFC-WIA-Adult	SCC	17.258	111,505
Gulf Coast Workforce Development Board, Inc.	14-GCSC-WFC-WIA-Youth/ 2014 - CTE	SCC	17.259	103,041
Gulf Coast Workforce Development Board, Inc.	14-GCSC-WFC-WIA-DW	SCC	17.278	113,800
Gulf Coast Workforce Development Board, Inc.	14-GCSC-WFC-DVOP	SCC	17.801	14,167
Gulf Coast Workforce Development Board, Inc.	14-GCSC-WFC-LVER	SCC	17.804	6,918
Sinclair Community College	TC-23784-12-60-A-39	SCC	17.282	937,162
Southwest Florida Workforce Development Board	WIDS59	SCC	17.258	5,101
Southwest Florida Workforce Development Board	WIDS59	SCC	17.260	5,137
Tampa Bay WorkForce Alliance, Inc.	HG226191260A12/ HG227221260A12	SCC	17.268	527,693
Wallace Community College	TC-23763-12-60-A-1	SCC	17.245	1,757,563
Wallace Community College	TC-23763-12-60-A-1	SCC	17.282	1,015,533
Workforce Florida, Inc.	Account ID # 16-0174-0-1-504/ #227602/ #227603/ #227604	SCC	17.258	181,069
Workforce Florida, Inc.	FCWD 2013-06(I)/ FCWD 2014-06(I)	SCC	17.259	107,980
Workforce Florida, Inc.	YB213031160A12 82946	SCC SU	17.274	57,292
Workforce Florida, Inc. Total - U. S. Department of Labor	02340	30	17.UNK	577 \$5,989,340
				DEL MOM 141

FEDERAL AWARDING AGENCY / PASS-THROUGH GRANTOR NAME	PASS-THROUGH GRANTOR A NUMBER	AGENCY	CFDA NUMBER	2013-2014 EXPENDITURE
Georgetown University	S-ECAGD-13-CA-032 (JM)	SCC	19.421	20,025
Institute of International Education	S-ECAGD-13-CA-017(MJ)	SCC	19.400	53,524
International Research and Exchanges Board	FY14-YALI-FIU-01	SU	19.009	25,724
International Research and Exchanges Board	FY13TEAUCF01 PRIME: SECA	SU	19.408	182,802
National Academy of Sciences	PGAP210877	SU	19.017	13,213
National Academy of Sciences	91459	SU	19.UNK	36,104
Northern Virginia Community College	S-ECAGD-13-CA-088(CB)	SCC	19.014	435,789
Physical Sciences Inc.	SC 53783-6271-46	SU	19.UNK	1,242
U.S. Civilian Research & Development Foundation	108172/ 115456/ 96541	SU	19.UNK	269,049
otal - U. S. Department of State				\$1,037,472
J. S. Department of Transportation				
American Association of State Highway & Transportation	Agreement 12-0041	SU	20.205	32,190
Battelle Memorial Institute	Subcontract 216691	SU	20.514	51,137
Broward County Metropolitan Planning Organization	MP-000221	SU	20.205	7,475
Cambridge Systematics	Task Order 111	SU	20.215	1,786
Center for Transportation and the Environment	182000524033119	SU	20.UNK	13,721
Charlotte Harbor National Estuary Program	P.O. 013-26	SU	20.UNK	16,863
Chatham Area Transit Authority	Agt of 7/1/12	SU	20.UNK	20,047
CUBRC, Inc.	7743-01	SU	20.UNK	385,273
Flagler County Board	Agreement	SU	20.UNK	61,683
Florida Metro Planning & Organization Advisory Council	TWO 943-13	SU	20.505	33,988
Florida Metro Planning & Organization Advisory Council	BDQ66/BDW79	SU	20.514	81,004
Georgia Institute of Technology	RC614-G2/ RC614G3	SU	20.701	572,873
Hillsborough County	Agreement of 5/1/13	SU	20.UNK	6,704
Hillsborough County Metropolitan Planning	11152013GRT10062	SU	20.200	455
ICF International	64432	SU	20.UNK	1,483
Kittelson & Associates	Work Order 1	SU	20.UNK	850
LDA Consulting	Signed Agreement	SU	20.205	12,061
Leidos	110349	SU	20.UNK	22,505
Louisiana Transportation Research Center	LTRC Project #12-2PF, SIO #30000540	SU	20.200	3,544
MetroPlan Orlando	109713	SU	20.205	27,358
Miami Metro Planning Organization	Agt of 6/21/12	SU	20.UNK	18,555
Montana State University	G186-11-W3432	SU	20.520	156,821
MORR Transportation Consulting	Agt of 2/28/14	SU	20.514	11,388
National Academy of Sciences	HR 15-43	SU	20.205	64,851
National Academy of Sciences	77576/ 90669/ NCHRP-176	SU	20.UNK	43,109
National Rural Transit Assistance Progra	CFDA #20.509	SU	20.509	38,154
Palm Tran	R2012 1435/ R2013-1463	SU	20.205	39,182
Palm Tran	R2013-1462	SU	20.UNK	39,317
Rogue Valley Transportation District	Signed Agreement	SU	20.205	24,156
SAIC	DTFH61-12-D-00020 (STOL)	SU	20.UNK	8,111
Science Applications International Corporation	106717	SU	20.UNK	18,911
Space Florida	283000540030588	SU	20.109	36,217
Stanley Consultants, Inc.	WO #1	SU	20.UNK	10,293
Tampa Metropolitan YMCA	CHSSK-2012-04	SU	20.UNK	6,909
Transportation Research Board	SHRP L-38(C), Prime DTFH61-06-H- 00009	SU	20.200	227,414
University of Connecticut	34404	SU	20.UNK	13,977
University of lowa	WD00546058	SU	20.701	2,040
University of Nebraska	26-1121-0001-111/ 26-1121-2000-002 - Prime SPR-(09) P321/ 26-1121-2001-	SU	20.205	24,447
University of Tennessee	002 -Prime UJ7905 13-USF-E1	SU	20.514	691
University of Tennessee	8500037536	SU	20.514 20.UNK	161
Washington State Department of Transportation	GCB 1374	SU	20.205	78,727
otal - U. S. Department of Transportation				\$2,216,431
. S. Office of Personnel Management				-
Tampa VA Research & Education Foundation	TVAREF	SU	27.001	3,289
otal - U. S. Office of Personnel Management				\$3,289

FEDERAL AWARDING AGENCY / PASS-THROUGH GRANTOR NAME	PASS-THROUGH GRANTOR NUMBER	ADMINISTERING AGENCY	CFDA NUMBER	2013-2014 EXPENDITURES
Advanced Power Electronics Corporation	NNX11CA68C	SU	43.UNK	55,014
ATK Launch Systems, Inc.	ATK-62836	SU	43.UNK	8,784
Auburn University	110382	SU	43.001	79,419
Boeing Company	804663	SU	43.UNK	65,065
Brown University	Sub Award No. 00000518, Prime NNX12ASJ62A	SU	43.001	31,952
Bubbleology Research International	NNX12AQ16G	SU	43.001	4,526
California Institute of Technology	107952	SU	43.001	7,103
California Institute of Technology	1392415/ 1433605	SU	43.UNK	12,242
California State University Channel Islands	AGREEMENT SUB1011.0038.03	SU	43.008	1,326
Center for the Advancement of Science in Space, Inc.	106750	SU	43.007	36,419
Columbia University	105893	SU	43.001	73,056
Embry-Riddle Aeronautical University	6134601	SU	43.001	12,855
Florida Space Grant Consortium	06016015-Y4/NNX10AM01H/ 66018006-Y3/ UCF01-0000258013	SU	43.001	17,840
Florida Space Grant Consortium	NNX10AM01H/ UCF01-0000257651	1 SU	43.UNK	7,336
Foundation for Applied Molecular Evolution, Inc.	NNX10AT28F	SU	43.001	41,462
General Dynamics	2012-00703/ 2013-01020	SU	43.UNK	340,009
InoMedic Health Applications, Inc.	IHASA12021	SU	43.010	23,445
InoMedic Health Applications, Inc.	91239/ 98217/ 98450/ PO0001783	SU	43.UNK	88,667
Jet Propulsion Laboratory	112831	SU	43.001	2,797
Jet Propulsion Laboratory	1492773	SU	43.002	9,013
Jet Propulsion Laboratory	106508/ 1419699	SU	43.UNK	367,863
Johns Hopkins University	113954	SU	43.001	21,493
Krystal Engineering, LLC	NNX12CA90C	SU	43.UNK	128,663
Massachusetts Institute of Technology	87595	SU	43.UNK	376
Mnemonics, Inc.	PO # 4488a STTR	SU	43.001	179,834
National Institute of Aerospace	C12-2939-UCF	SU	43.UNK	5,204
National Space Biomedical Research Institute	NBPF03402	SU	43.003	320,820
National Space Biomedical Research Institute	MA02501	SU	43.009	18,577
National Space Grant Foundation	2013HESS01/ 2014HESS02	SU	43.UNK	36,032
Ohio Aerospace Institute	081003524033558	SU	43.UNK	114,491
Optigrate	NNX11CA87C	SU	43.001	33,182
QinetiQ North America	1000000831/ 1000003217/ 1000004615/ 1000006456	SU	43.UNK	209,712
Roffers Ocean Fishing Forecasting Service	U60957-02202012	SU	43.UNK	115,017
Science Applications International Corporation	P010012005 / CORE	SU	43.UNK	98,813
Southwest Research Institute	F63656J	SU	43.UNK	23,793
Stanford University	6027986744768A	SU	43.001	188,246
The Group for Organizational Effectiveness, Inc.	UCF102011	SU	43.003	32,184
UAV Collaborative	U60957-11102011/ U60957-120611	I SU	43.UNK	152,188
Universities Space Research Association	103940	SU	43.001	27,350
University of Akron	00512UCF	SU	43.UNK	95,186
University of Alaska, Fairbanks	UAF 12-0034	SU	43.001	41,790
University of Arizona	Y603233	SU	43.UNK	61,761
University of Colorado	0000069040/ 1547501/ 1548679	SU	43.002	332,545
University of Maryland	Z671801	SU	43.001	15,990
University of Maryland, Baltimore	SR00002488	SU	43.009	37,635
University of Miami	283000524032775	SU	43.009	11,769
URS Corporation	KC00003661	SU	43.UNK	82,106
Total - National Aeronautics and Space Administration National Foundation on the Arts and the Humanities				\$3,670,950
	M A BB 5 5 1155	0.5.5		
American Library Association	ALA PPO Grant 223	SCC	45.164	349
American Library Association	E-MAIL NOTIFICATION - LTAI:MJ	SU	45.312	2,149
Arts Midwest	FY 14-19759	SCC	45.024	17,000
Association of American Colleges and Universities	ME-50016/ ME-50016-12	SCC	45.162 45.130	6,759
Florida Humanities Council	GR 0212 3779 2272	SU	45.129	2,000
Institute of Museum and Library Services	MH-00-11-0018-11	SU	45.309 45.161	12,391
Loyola University Maryland	2014-NEH-02	SU	45.161 45.140	17,107
National Endowment for the Humanities	PA-24068-02	SU	45.149 45.313	790 7.440
Orange County Library System Southwest Florida Library Network	CL-00-10-0006-10 12-LSTA-D-06/ 13-LSTA-B-05	SU SU	45.312 45.310	7,449 107,980
	12-LSTA-D-06/ 13-LSTA-B-05	SU	45.310	107,980

FEDERAL AWARDING AGENCY / PASS-THROUGH GRANTOR NAME	PASS-THROUGH GRANTOR A NUMBER	DMINISTERING AGENCY	CFDA NUMBER	2013-2014 EXPENDITURES
Total - National Foundation on the Arts and the Humanities				\$173,974
National Science Foundation				
Agnitron Technology, Inc.	IIP-1315465	SU	47.041	50,000
American Association for the Advancement of Science	107464/ 394915	SU	47.076	24,073
American Association for the Advancement of Science	NSF OIA-1035631	SU	47.080	10,028
American Physical Society	08022013GRT11337	SU	47.076	37,571
Arizona State University	96782	SU	47.074	37,072
Asia-Pacific Network for Global Change Research	ARCP2012-17NMY-Burne/ ARCP2013- 05CMY-Burne	- SU	47.UNK	31,279
Baton Rouge Area Foundation	PHY-0917587	SU	47.049	66,561
BBN Technologies	Grant # CNS-1346688	SU	47.070	42,281
BBN Technologies	Agreement 1766, PO#9500010136, Prime Grant 0940805	SU	47.082	4,179
Brandeis University	UF-4-51005	SU	47.082	120,047
Brigham Young University	090289	SU	47.049	9,577
Brown University	0000346	SU	47.070	28,844
California Institute of Technology	105545/ 105546/ 108299/ 108300/ 114463/ 91570	SU	47.049	274,115
Carnegie Mellon University	1120824-246409	SU	47.041	84,411
Catholic University of America	Sub Award No. 363460 Sub 3	SU	47.049	4,009
Collin County Community College District	DUE1205077	SCC	47.076	51,536
Colorado State University	98385	SU	47.080	12,913
Columbia University	92952	SU	47.049	63,260
Consortium for Ocean Leadership	113879/ 55347/ 57418/ BA-45, Tasks 54521 & 54524/PO#T346A45/ OCE 0652315 Task Order T351A45/ T349A19/ T352A19	SU	47.050	61,929
Consortium for Ocean Leadership	SAF 12-02/ T340A19	SU	47.079	5,077
Consortium for Ocean Leadership	55555/ 57209/ 60977	SU	47.UNK	325
Council of Graduate Schools	113000524031564/ 1138814/ CGS DIMAC	SU	47.076	31,562
Duke University	12-NSF-1114	SU	47.074	33,172
Duke University	333-1720	SU	47.075	21,319
Education Training Research Associates	AGREEMENT 51830	SU	47.076	27,732
Franklin and Marshall College	12-0002NSF	SU	47.076	32,263
George Mason University	E2030291	SU	47.075	27,030
George Mason University	E2027291	SU	47.076	1,039
Georgetown University	109654	SU	47.075	42,872
Georgia Institute of Technology	RD928-G1/ RD977-G1	SU	47.041	111,123
Georgia Institute of Technology	RB011-G9	SU	47.049	205,705
Georgia State University	SMA-1209172	SU	47.075	17,090
Guidewire Group	subcontract from NSF Prime IIP- 1058606	SU	47.041	48,806
Harvard University	DEB07-32903	SU	47.074	7,997
HybridaSol, LLC	IIP-1345664	SU	47.041	3,256
Independent Science	Flow Through NSF IIP-1127412	SU	47.041	57,499
Indiana University	78676	SU	47.080	205,431
Innovatia Medical Systems	IIP-1217306 HRD-0833093	SU SU	47.041	10,963
Institute for Disabilities Research & Training Jet Propulsion Laboratory	76717/ 94524	SU	47.070 47.049	57,500 201,852
Johns Hopkins University	111789/ 96665	SU	47.049	81,242
Johns Hopkins University Applied Physics Laboratory	107941	SU	47.049	7,012
Karen Peterman Consulting, Co.	IIS 1217247	SU	47.049	34,347
Marine Biological Laboratory	0929167/38105	SCC	47.076	2,035
Massachusetts Institute of Technology	5710003115	SU	47.049	34,569
Mathematical Association of America	DNS-0846477	SU	47.049	1,177
Miami University of Ohio	USF-NSFBretz-02	SU	47.076	1,578
Michigan Technological University	070215Z1	SU	47.041	28,457
NanoPhotonica	102870	SU	47.041	12,034
Nanoptics, Inc.	79818	SU	47.082	4
National Ecological Observatory Network	106402	SU	47.UNK	171,450
		SU	47.076	

FEDERAL AWARDING AGENCY / PASS-THROUGH GRANTOR NAME	PASS-THROUGH GRANTOR A NUMBER	DMINISTERING AGENCY	CFDA NUMBER	2013-2014 EXPENDITURES
NatureServe	NEO0R001	SU	47.UNK	10,402
New York Botanical Garden	102958/ 82256	SU	47.074	71,624
New York University	108667	SU	47.075	26,050
North Carolina State University	2008-1015-02/ 2012-1067-03	SU	47.041	830,573
Northeastern University	502044	SU	47.050	4,559
Nova SouthEastern University	331539	SU	47.074	14,169
Numedeon Inc.	NSF flow through IIP-1358688	SU	47.041	11,284
NVE Corporation	105961	SU	47.041	51,209
Ocean Leadership	BA-33	SU	47.050	11
Ohio State University	60041621/ GRT00019931 / 60026076	SU	47.041	53,314
Ohio State University	60020742	SU	47.049	12,354
Oklahoma State University	AA-5-31750-01	SU	47.082	3,056
Old Dominion University Research Foundation	13-180-332521/ 14-145-340681	SU	47.076	20,717
Omega Optics Inc.	IIP-11250575 FIU Subcontract	SU	47.041	37,353
OndaVia, LLC	109772	SU	47.041	18,041
Oregon State University	95776	SU	47.041	87,655
Oscilla Power, Incorporated	225000524031892	SU	47.UNK	38,038
•	2FEHMS-USF-IIP-12562	SU	47.0NN 47.041	
PaneraTech, Inc.		SU		30,945
Pennsylvania State University	88102/ 90228		47.074	187,641
Physics Teacher Education Coalition	PHY-0808790	SU	47.049	88,303
Pomona College	DMS-1136857	SU	47.049	9,940
Portland State University	100741	SU	47.049	405
Princeton University	110921/ 110922/ 115775/ 99694/ Subaward No. 00002128 Prime Number #PHY-11020138	SU	47.049	792,207
Princeton University	00001782	SU	47.070	5,404
Purdue University	410125418/ SUBAWARD# 4101-56008	S SU	47.076	86,346
Research Foundation of SUNY	105148/ 111575	SU	47.074	86,559
Rice University	88291	SU	47.070	14,731
Rice University	83765	SU	47.079	126,650
Rochester Institute of Technology	31095-01	SU	47.041	15,317
Rochester Institute of Technology	31182-01/ DUE11042293118204	FSDB	47.076	14,214
Rochester Institute of Technology	31182-01/ DUE11042293118204	SCC	47.076	52,005
Rutgers University	#4059	SU	47.050	3,183
San Jose State University Foundation	105503	SU	47.050	4,173
Seattle University	DUE-0717392/ DUE-1224868	SU	47.076	37,722
SRI International	53-000366	SU	47.082	83
Stanford University	26808910-50168-A	SU	47.041	136,505
Streamline Automation LLC	Agreement, NSF 12-69	SU	47.076	33,880
Texas A & M Research Foundation	98226	SU	47.041	69,524
Texas Tech University	96688	SU	47.041	56,732
The Center for Occupational Research and	DUE-1003199	SU	47.076	29,768
Development, Inc. The Joseph Stokes Jr. Research Institute of The	92953	SU	47.041	73,149
Childrens Hospital of Philadelphia				
The Ohio State University Research Foundation	104141/ 87955	SU	47.074	16,826
Transmed Systems Inc	NSF Prime IIP-1230265 SBIR/CREST Phase lia: Effici	SU	47.041	54,332
Tufts University	112035/ 112038	SU	47.075	37,649
United States Civilian Research and Development Foundation	UKC2-7037-KV-11	SU	47.079	1,513
University Corporation for Atmospheric Research	Z11-90987	SU	47.050	10,362
University of Alabama, Birmingham	72624	SU	47.041	5,649
University of Alaska, Fairbanks	FP40184/UAF 14-0019A	SU	47.082	42,706
University of Arizona	IOS-0923880	SU	47.074	35,597
University of California	S-000460, NSF ECCS 1102074	SU	47.041	122,415
University of California	12-MESA-631188-54-50	SU	47.076	3,688
University of California, Berkeley	ECCS-0939514	SU	47.041	6,541
University of California, Davis	201302358-01	SU	47.074	116,057
University of California, San Diego	32677799	SU	47.041	38,336
University of California, San Diego	42187939	SU	47.050	32,647
University of California, San Diego	100648/ 100649/ 95654	SU	47.080	126,574
University of Chicago	48026.B, Prime OISE-1129076	SU	47.079	329,751

FEDERAL AWARDING AGENCY / PASS-THROUGH GRANTOR NAME	PASS-THROUGH GRANTOR NUMBER	ADMINISTERING AGENCY	CFDA NUMBER	2013-2014 EXPENDITURES
University of Georgia	RR2163174943516 / PRIME D	SU	47.076	6,980
University of Hawaii	88423	SU	47.074	18,374
University of Idaho	108818/ KGK692SB003 120	SU	47.074	106,453
University of Illinois at Urbana-Champaign	107824/ 112876	SU	47.070	83,381
University of Illinois at Urbana-Champaign	100432	SU	47.074	84,215
University of Illinois at Urbana-Champaign	2014-00987-01	SU	47.076	167,091
University of Illinois at Urbana-Champaign	102122	SU	47.080	28,635
University of Miami	89085	SU	47.049	9,885
University of Miami	66735H/ P165762 (PRIME# DUE- 1022750)	SU	47.076	17,834
University of Missouri	111023/ 86869/ 94758	SU	47.074	393,914
University of New Hampshire	SUBAWARD 14-058	SU	47.050	4,194
University of New Mexico	394076-87C5	SU	47.075	22,263
University of North Carolina	5-37112	FFWCC	47.050	11,451
University of North Carolina	20100715-03-USF	SU	47.070	25,426
University of North Carolina, Charlotte	20100715-01-FAM/ CNS-1042468	SCC	47.070	156
University of North Carolina, Charlotte	20100715-01-FAM/ CNS-1042468	SU	47.070	19,583
University of North Dakota	81529	SU	47.074	688
University of North Texas	GF1667-3/ Subaward #GF1585-1	SU	47.041	32,832
University of Notre Dame	084009524033095/ PHY-1219444	SU	47.041	7,300
University of Pittsburgh	0016927 (011208-1)	SU	47.049 47.070	7,300 118,009
University of South Carolina	13-2317	SU	47.070	77,135
•				
University of Tennessee University of Texas, El Paso	A109-0555-5001 26-1007-49-62/ 26-1008-02-62, NSF CNS-1042341	SU SU	47.082 47.070	24,143 37,421
University of Washington	102202/ 700625	SU	47.049	75,330
University of Washington	750382/ 759565	SU	47.050	39,320
University of Wisconsin-Madison	86063	SU	47.074	186,447
Vanderbilt University	EAR-1204685	SU	47.074	55,857
Vanderbilt University	2193-016641/ Sub Award 21936-S2 Prime SES-1030164		47.075	22,468
Video Semantics LLC	Agreement from NSF Prime IIP- 1058428	SU	47.041	26,186
Virginia Polytechnic Institute	DEB01114953/ Subaward 478605- 19A71	SU	47.074	48,425
Waves in Solids, LLC	IIP-1248334	SU	47.041	31,683
Wayne State University	71442	SU	47.079	13,762
Wendy C. Turner	112858	SU	47.079	4,901
Woods Hole Research Center	109296	SU	47.041	10,758
Total - National Science Foundation				\$8,603,534
U. S. Department of Veterans Affairs				
Meridian Behavioral Healthcare, Inc. Ubisense, Inc.	04012014GRT11334 08092013GRT11419	SU SU	64.UNK 64.022	3,216 47,448
Total - U. S. Department of Veterans Affairs				\$50,664
U. S. Environmental Protection Agency				
Applied Ecology Inc.	41061	SU	66.UNK	10,224
ARCADIS U.S., Inc.	109854	SU	66.UNK	61,405
Archbold Expeditions	RD-83456701-0	SU	66.509	51,287
Archbold Expeditions	92586/ 93862	SU	66.UNK	21,488
Battelle Memorial Institute	114776	SU	66.UNK	6,660
City of Altamonte Springs	PO 059776	SU	66.UNK	1,248
City of Tampa	Work Order 5, PO	SU	66.UNK	6,026
Dynamac Corporation	112936	SU	66.UNK	41,791
Eastern Research Group, Inc.	97509	SU	66.UNK	640
Hazen and Sawyer, P.C.	101274	SU	66.202	35,768
Kentucky Association for Environmental Education	KAEE041813	SU	66.951	3,790
Nature Conservancy	FCO 090111-001	SU	66.UNK	183
•		SU		
Pegasus Technical Services, Inc.	UCF13001		66.UNK	7,390
Sarasota Bay Esuary Program St. Johns River Water Management District	CONTRACT SRH34 105191/ 111866/ CONTACT 27879 ENCUMB S007016	SU SU	66.456 66.456	5,575 85,914

FEDERAL AWARDING AGENCY / PASS-THROUGH GRANTOR NAME	PASS-THROUGH GRANTOR A	ADMINISTERING AGENCY	CFDA NUMBER	2013-2014 EXPENDITURES
Tampa Bay Estuary Program	P.O. 6716/ PO 6766	SU	66.456	70,619
The Ohio State University Research Foundation	103648	SU	66.509	28,621
University of Nebraska, Lincoln	101117	SU	66.511	4,425
Westat, Inc.	8671.03 - PO 004	SU	66.UNK	4,922
Total - U. S. Environmental Protection Agency				\$447,976
U. S. Nuclear Regulatory Commission				
Taylor Engineering, Inc.	C2013-061	SU	77.006	95,466
Total - U. S. Nuclear Regulatory Commission				\$95,466
U. S. Department of Energy				
Advanced Conductor Technologies	DE-SC0009545	SU	81.UNK	46,959
Advanced Magnet Lab	225000524033331	SU	81.UNK	25,991
Alliance for Sustainable Energy, LLC	AXL-3-23356-01	SU	81.UNK	75,806
Ames Laboratory	SC-14-392	SU	81.UNK	77,766
AREVA Federal Services LLC	102488/ 102489	SU	81.121	178,021
Argonne National Laboratory	108999	SU	81.121	25,052
Argonne National Laboratory Argonne National Laboratory	97688	SU	81.UNK	11,919
Battelle	103942/ 105161/ 105162/ 106695/	SU	81.UNK	474,342
Dattelle	106696/ 111082/ 111888/ 113257/ 113258/ 114339/ 114340/ 61568/ 86417/ 86418/ 93928	30	O I.UNK	474,042
Battelle Memorial Institute	115495/ 76798/ 76799	SU	81.049	239,827
Battelle Memorial Institute	105419/ 152757/ 212964/ 99415/ 9941	6 SU	81.UNK	368,168
Battelle Pacific NW Lab	104801/ 106072/ 106762/ 112776/	SU	81.UNK	75,894
Carnagia Institute of Washington	113261	SU	91.040	E6 060
Carnegie Institute of Washington	4-10114-04		81.049	56,069
Central Technological Corporation	DE-SC0010161	SU	81.049	59,867
Colorado School of Mines	400512/ 400612	SU	81.087	37,356
Fermi National Accelerator Lab	100461/ 100464/ 102696/ 102701/ 109661/ 113573/ 56168/ 589175/ 595267/ 603311/ 610230/ 613872/ 614739/ 62923	SU	81.UNK	1,577,244
Florida Power and Light	OE0000435/ DE-FOA-00000152/ DE- FOA-00000152 (G2P)	SCC	81.122	94,056
Florida Power and Light	OE0000435/ DE-FOA-00000152/ DE- FOA-0000152 (G2P)	SU	81.122	43,887
Georgia Institute of Technology	RC233-G1	SU	81.049	129,909
Georgia Institute of Technology	Subcontract No. D6596-G2	SU	81.087	44,985
Honeywell Federal Manufacturing & Technologies, LLC	EP46745	SU	81.123	136,515
Hunter College of CUNY	47803-00-06 A	SU	81.049	38,920
Idaho National Engineering and Environmental Laboratory	00062267/ 00095398/ 00138716	SU	81.UNK	262,513
Idaho State University	86321	SU	81.UNK	94,408
Jefferson Lab	115038/ JSA-13-C0852/ Subcontract #JSA 11-C0616 /R298422	SU	81.UNK	26,119
Jefferson Science Associates, LLC	JSA-12-C2513	SU	81.UNK	52,415
Lawrence Berkeley National Laboratory	96540	SU	81.UNK	18,783
Lawrence Livermore National Laboratory	B605024	SU	81.123	49,196
Leonardo Technologies, Inc.	S114CCCPPM4002	SU	81.UNK	11,723
Los Alamos National Laboratory	220023-1/ 74965-001-10/240867-	SU	81.UNK	63,458
Los Alamos National Security, LLC	81625	SU	81.UNK	40
Louisiana State University	76309	SU	81.049	104,329
Michigan State University	RC102100FSU	SU	81.122	115,453
Midwest ISO	PO 8873	SU	81.122	13,302
Mississippi Development Authority	100307	SU	81.119	28,691
National Renewable Energy Laboratory	95512	SU	81.087	176,002
National Research Council	NAS-200001493	SU	81.UNK	21,884
New Mexico State University	Q01208	SU	81.117	2,921
North Carolina State University	2010-2287-01	SU	81.049	19,261
Oak Ridge Associated University	080003524027646	SU	81.087	183
Oak Ridge Associated University Oak Ridge Associated University	4000120753	SU	81.UNK	25,495
	74158/ 74159	SU		
Oklahoma State University			81.049	4,686
Pacific Northwest National Laboratory Planar Energy, Inc	219313 DEAR0000064/ DE-AR0000064	SU SU	81.123 81.135	55,228 11,742

FEDERAL AWARDING AGENCY / PASS-THROUGH GRANTOR NAME	PASS-THROUGH GRANTOR A	ADMINISTERING AGENCY	CFDA NUMBER	2013-2014 EXPENDITURES
Princeton University	00001730	SU	81.049	13,051
Sandia National Laboratories	102898/ 105938/ 106348/ 109246/ 110347/ 111621/ 112475/ 94270	SU	81.UNK	186,600
Savannah River Nuclear Solutions, LLC	0000093388/ SRNS-F2100-2013- 00274/Sub No. 0000108767, Prime DE AC09-28SR22470	SU E-	81.UNK	47,308
Sherwood Associates, Inc.	LEA-4-23271-01	SU	81.UNK	431
Siemens Energy, Inc.	6500018465/ 6500020258/ 650003803	0 SU	81.089	185,551
Siemens Energy, Inc.	6500024458	SU	81.UNK	152,766
Siemens Power Generation, Inc.	106910	SU	81.132	2,204
Siemens Power Generation, Inc.	107393	SU	81.134	14,940
Sinmat, Inc.	100670/ 94138/ 94139/ 94146	SU	81.049	111,910
Solar Reactor Technologies, Inc.	6438	SU	81.UNK	48
Stanford University	60212345-51077-F	SU	81.087	78,563
State of Arizona, Arizona Geological Survey	FL-EE002850	FDEP	81.087	12,591
Supramagnetics, Inc	201775/ 201783	SU	81.UNK	4,090
Syracuse University	2414402556S01	SU	81.086	83
Texas A & M University	DE-SC0006885	SU	81.049	1,638
Texas A & M University	C-13-00347	SU	81.087	15,392
Texas A&M - Texas Engineering Experiment Station	94904/ 94906/ 94907	SU	81.049	280,555
The Consortium for Plant Biotechnology Research, Inc.	DE0FG36002G912026000	SU	81.087	53
Tuskegee University	30-21136-001-66122	SU	81.123	107,729
University of Arizona	157433/ Y561451	SU	81.049	165,393
University of California, Lawrence Berkeley National Labs	7043521/ 7052067	SU	81.UNK	155,795
University of California, Santa Barbara	KK1308	SU	81.049	72,358
University of Delaware	34593/ 95588	SU	81.087	50,359
University of Georgia	107357	SU	81.UNK	7,280
University of Illinois at Urbana-Champaign	97958	SU	81.135	232,795
University of Illinois at Urbana-Champaign	103135/ 103136	SU	81.UNK	244,465
University of Maryland, College Park	84771	SU	81.049	159,347
University of Miami	Subaward S110004	SU	81.089	78,386
University of North Carolina	84087/ 84088	SU	81.049	341,183
University of Oklahoma	91715	SU	81.049	161,875
University of Wisconsin-Madison	92103/ 92106	SU	81.UNK	27,979
US Photovoltaic Manufacturing Consortium, Inc.	DE-EE0004947	SU	81.087	1,038,582
UT-Battelle, LLC	4000100172/ 4000101347/ 4000110684/ 4000110871/ 4000122380/ 4000123349/ 400012401:	SU 2	81.UNK	629,337
Westinghouse Savannah River Company	50993	SU	81.UNK	2,515
Total - U. S. Department of Energy				\$9,559,537
U. S. Department of Education				
AlphaBest Education, Inc	CONTR#13-303::9IN-2443A-3PCCI	SU	84.287	5,803
American Institutes for Research	00514-02794/ 00720-02990	SU	84.305	89,699
Appalachian State University	10-0221 9FAMU01)	SU	84.116	26,039
AVID Center	U411C120039	SCC	84.411	38,707
Baruch College	46332-A	SU	84.116	1,959
Center for Naval Analyses	13-UNF-3-1230	SU	84.283	46,298
Charlotte County District School Board	080-2244B-4CT01	SCC	84.367	5,905
Charlotte County District School Board	080-RL111-1C301	SCC	84.395	15,105
Columbia County School District	72318/ 83288	SU SU	84.215	80 30.740
Corporation for Public Broadcasting	14770/ 15187		84.295	29,740
Council for Adult and Experiential Learning	P116B100202 S389A090009	SCC SU	84.116 84.010	38,043
Duval County Public Schools Duval County Public Schools	U215X060295	SU	84.215	112,838 2,195
Duval County Public Schools	P334A080178A	SU	84.334	133,491
Duval County Public Schools	112292/ PO4513014005	SU	84.395	113,118
Duval County Public Schools	U215X1000082	SU	84.UNK	9,534
Educational Testing Service	S283B120037-USF	SU	84.283	154,812
Educational Testing Service Educational Testing Service	FCRR-IES-305F	SU	84.305	815,875
Embry-Riddle Aeronautical University	229901PO1342	SU	84.116	6,048
Escambia County School District	P O # 6061400002/ P O # 181130000		84.377	376,884
Flagler County School District	180-1613A-3CR01/ 180-1614A-4CR01		84.048	27,001

EDERAL AWARDING AGENCY / PASS-THROUGH GRANTOR NAME	PASS-THROUGH GRANTOR A NUMBER	ADMINISTERING AGENCY	CFDA NUMBER	2013-2014 EXPENDITURES
Florida Alliance for Assistive Services and Technology, Inc.	13ARDC/ 14ARDC	SU	84.224	128,038
Florida Consortium on Postsecondary Education & Intellectual Disabilities	7000031157/ PR/Award #P407A100034-12	SU	84.407	1,213
Florida Consortium on Postsecondary Education & Intellectual Disabilities	7000031157/ PR/Award #P407A100034-12	SCC	84.407	7,726
Gadsden County Public Schools	184804/ 184807/ 184808/ 184907	SCC	84.010	17,108
Georgia State University	86865/ SP00010919-05	SU	84.324	111,400
Hillsborough County Public Schools	#12-MSAP03	SU	84.165	37,056
Hillsborough County Public Schools	U361A070017-11	SU	84.361	24,426
Hillsborough County Public Schools	U165A100060-11	SU	84.374	62,295
Hillsborough County Public Schools	RTTT-SI-01	SU	84.UNK	11,544
Hillsborough County School District	290-1914A-4CG01	SCC	84.002	389,851
ICF Incorporated LLC	13TWSK0115	SU	84.184	37,761
Katholieke Universiteit Leuven	U60957-09132012	SU	84.305	71,551
Kessler Foundation	102733	SU	84.133	9,506
Lee County District School Board	360-2241A-1CT01	SCC	84.367	4,744
Leon County School Board	234000524032254/ 2781400039/ 2781400040	SU	84.010	42,858
Mathematical Policy Research	113701	SU	84.UNK	24,983
Miami University of Ohio	UCFUSDOE0701	SU	84.195	3,636
National Writing Project Corporation	01-FL-06-SEED2012	SU	84.367	1,783
National Writing Project Corporation	01-FL06Amendment No. 11 (inc 20251)/ 01-Fl206-SEED 2012 Amendment 1	SU	84.UNK	23,064
Ohio State University	60023887	SU	84.305	83,497
Ohio University	Subaward No. UT 17500 / Prime Award No R324A120272		84.324	206,475
Orange County Florida	M00000062964	SU	84.184	11,842
Orange County Public Schools	480-2243B-3CT01	SCC	84.367	20,578
Panhandle Area Education Consortium	69903	SU	84.366	28,191
Panhandle Area Education Consortium	14-149	SU	84.395	8,766
Pearson, Inc.	34133752-I	SU	84.412	571,490
Polk County Public Schools	530-RG411-3C011/ U60957-09252013		84.UNK	348,877
Polk County School Board	530-2634A-4CB01	SCC	84.027	3,400
Polk County School Board	530-2982A-3C002	SCC	84.282	15,660
Public Consulting Group	186000524032969	SU	84.416	113,224
Putnam County School Board	LOA0750-13-024-75113	SU	84.027	22,443
Salus University	83403	SU	84.325	42,023
Santa Rosa County School Board	PURCHASE ORDER 703462	SU	84.010	44,463
School Board of Highlands County, FL	#670-RA311-2C001	SCC	84.395	7,392
School Board of Miami-Dade County	93554	SU	84.UNK	935,725
School District of Palm Beach County	PO# 2013009146/ PO# 2014003811/ PO# 2014007788/ PO#2013009144	SU	84.367	511,413
Soar Technology, Inc.	H133S130026 10244.01	SU	84.133	19,869
Southwest Educational Development	NIDRR GRANT H13	SU	84.133	19,205
SRI International	N68335-07-C-090	SCC	84.295	12,459
SRI International	114686	SU	84.411	31,532
SRI International	141-000014/ 51-001286	SU	84.UNK	29,207
Syracuse University	K-0000177454	SU	84.264	142
Take Stock in Children, Inc.	P047A121324	SCC	84.047	34,099
The North East Florida Educational Consortium	0759-14-70914-010	SU	84.367	10,653
The School Board of Hillsborough County	12-MSAP02/ U165A1000060-12	SU	84.165	30,442
The School Board of Hillsborough County	aRTTT-S1-01/ RTTT-SI-01	SU	84.UNK	17,019
The School District of Osceola County	#C-14-0154-LK	SU	84.UNK	25,346
The School District of Palm Beach County	S215L080754/ PO#2013017170	SCC	84.215	42,070
The School District of Palm Beach County	S360A100136	SCC	84.360	55,614
TransCen, Inc.	124000524032331	SU	84.UNK	7,985
University of Cincinnati	76747	SU	84.116	10,621
University of Connecticut	UCHC6-35942250/ UCHC6-46086976		84.325	86,874
University of Kansas	FY2014-015	SU	84.324	241,024
University of Kansas	FY2013-041	SU	84.326	183,441
University of Massachusetts	6145192/RFS2013057/ WA00150571/RFS014105	SU	84.133	9,183

FEDERAL AWARDING AGENCY / PASS-THROUGH GRANTOR NAME	PASS-THROUGH GRANTOR NUMBER	ADMINISTERING AGENCY	CFDA NUMBER	2013-2014 EXPENDITURES
University of Miami	5-39255-FIU-1	SU	84.324	27,804
University of North Carolina	5-39298	SU	84.326	176,581
University of North Carolina, Wilmington	P116J100015	SU	84.116	25,594
University of Oregon	223561B	SU	84.326	90,276
University of Pittsburgh	0023856	SU	84.305	21,165
University of Texas, Austin	UTA10-000724	SU	84.305	306,210
University of Texas, Houston	008295A	SU	84.324	8,590
Vanderbilt University	92615/ 99063	SU	84.116	24,810
Vanderbilt University	21372-S2	SU	84.305	118,166
Vanderbilt University	014209-S1/ 100697	SU	84.324	661,952
Vanderbilt University	19758-S1	SU	84.326	50,642
Virginia Polytechnic Institute	73937	SU	84.116	3,355
Total - U. S. Department of Education	70007	33	01.110	\$8,417,106
U. S. Institute of Peace				
Institute of International Education	USIP817	scc	91.004	2,000
Total - U. S. Institute of Peace				\$2,000
U. S. Department of Health and Human Services				
Abt Associates Inc.	HHSP23320095624WC	SCC	93.093	103,865
Abt Associates Inc.	Prime HHSP23320095624WC / Task No. HHSP23337001T		93.UNK	16,287
Achaogen, Inc.	102964/ 99683/ 99702	SU	93.UNK	230,804
Advanced Systems Design, Inc.	CDCWF-EL	SU	93.658	633,507
AFrame Digital, Inc.	AFD12038	SU	93.866	124,178
Agency for Community Treatment Services	H79TI021464subaward	SU	93.243	56.851
Albert Einstein College of Medicine	9-526-5232	SU	93.701	53,707
ALS Biopharma	1R41AG044956-01A1	SU	93.866	112,778
American Academy of Developmental	11202013GRT11151	SU	93.630	7,939
American Academy of Pediatrics	6670-99950-709100	SU	93.750	18,962
American College of Radiology	1245/ 85079	SU	93.395	20,530
American College of Radiology	89444/ 94563	SU	93.UNK	2,843
American Dental Association Foundation	110603/ 110604/ 110609/ 110610	SU	93.UNK	74,703
American Institutes for Research	90CO1044/01	SU	93.652	40,865
Aquilus Pharmaceuticals	98239	SU	93.866	13,545
Arizona State University	98873	SU	93.143	150,259
Arizona State University	11-614	SU	93.395	1,254
Association of State and Territorial Health Officials	5U38HM000454-05	FDOH	93.283	13,581
Bay, Franklin, Gulf Healthy Start Coalition	HSCNT/ HSMCD	FDOH	93.994	578,397
•		SU		101,106
Baylor College of Medicine Benaroya Research Institute at Virginia Mason Research	101811311	SU	93.310	,
Center	108258/ 111193		93.847	364,231
Benaroya Research Institute at Virginia Mason Research Center	FY13109301	SU	93.855	6,863
Beth Israel Deaconess Medical Center	1026851	SU	93.242	14,188
Beth Israel Deaconess Medical Center	105377	SU	93.853	6,561
Boston University	103798	SU	93.855	16,223
Bowling Green State University	83124	SU	93.239	5,807
Brandeis University	4-01862	SU	93.855	31,256
Brandeis University	112252/ 402137	SU	93.859	105,758
Brigham and Womens Hospital	108414	SU	93.393	90,909
Brigham and Womens Hospital	94674	SU	93.837	3,816
Brigham and Womens Hospital	106219	SU	93.838	597
Brigham and Womens Hospital	Subaward #: 108973 Prime Award #:1R01Al104344-01A1	SU	93.855	49,936
Broward County Board of County Commissioners	11-CP-HCS-8346-RW	FDOH	93.917	1,933,085
Brown University	108357/ 113503	SU	93.273	58,616
Butler Hospital	102775	SU	93.242	3,582
Capital Area Healthy Start Coalition	HSMCD	FDOH	93.778	44,248
Capital Area Healthy Start Coalition	HSCNT	FDOH	93.994	195,292
CareerSource South Florida	WS-TS-PY13-02-00	SCC	93.558	817,123
Case Western Reserve University	RES508271	SU	93.361	7,660
Case Western Reserve University	267038480301	SU	93.389	46,930

EDERAL AWARDING AGENCY / ASS-THROUGH GRANTOR NAME	PASS-THROUGH GRANTOR A	ADMINISTERING AGENCY	CFDA NUMBER	2013-2014 EXPENDITURES
Case Western Reserve University	5U01DK094157/ RES507541	SU	93.847	101,052
Case Western Reserve University	U01635-03012011	SU	93.859	568
Case Western Reserve University	110226	SU	93.UNK	138,185
Cedars-Sinai Medical Center	96941	SU	93.837	81,564
Cedars-Sinai Medical Center	109543	SU	93.846	6,350
Central Florida Behavioral Health Network	CFBHN CR-10	SU	93.243	162,967
Central Healthy Start Coalition, Inc.	HSCNT	FDOH	93.778	206,569
Central Healthy Start Coalition, Inc.	HSCNT	FDOH	93.994	55,966
Chameleon Adaptiveware	U60957-09082012	SU	93.173	105,384
Charles Drew University of Medicine	13-14-MB-G007RN0A-FA	SU	93.389	29,302
Childrens Home Society of Florida	1U79SM058234	SU	93.243	83,155
•	6C12CS254860102	SU	93.501	16,478
Childrens Home Society of Florida	108919	SU	93.UNK	
Childrens Hospital Boston				13,996
Childrens Hospital of Los Angeles	074012524033641/ 2R25	SU	93.847	1,054
Childrens Services Council of Palm Beach	P-584/ P-618	FDOH	93.778	527,901
Childrens Services Council of Palm Beach	P-139/ P-142	FDOH	93.926	370,313
Childrens Services Council of Palm Beach	P-584/ P-618	FDOH	93.994	1,336,866
Chipola Healthy Start Coalition	HSCNT	FDOH	93.778	95,711
Chipola Healthy Start Coalition	HSMCD/ JCHD1314	FDOH	93.994	48,984
Christopher & Dana Reeve Foundation	1U59DD00838	SCC	93.184	1,193
City of Jacksonville	107947/ 115184/ AGR-2013-098-A1/ AGR-2014-067	FDOH	93.914	694,151
City of Jacksonville	107947/ 115184/ AGR-2013-098-A1/ AGR-2014-067	SU	93.914	1,493,492
Clemson University	1601-209-2008855	SU	93.121	24,966
Coastal Behavioral Healthcare, Inc	SubH79SM059621	SU	93.243	28,418
Colorado State University	G-4444-1	SU	93.113	110,491
Colorado State University	105659	SU	93.859	34,439
Columbia University	78997/ 92176	SU	93.103	11,873
Columbia University	32186/ 50644/ 56209	SU	93.172	39,337
Columbia University	106516/ 109842	SU	93.242	200,478
Columbia University	107895	SU	93.853	99
Community Based Care of Central Florida, Inc	1/17/13 CBCCF/USF/ SubU79SM059935	SU	93.243	221,002
Community Partnership for Children	D12-12-USF-TRN/ D12-13-USF-TRN	I SU	93.658	192,230
Convergent Engineering, Inc.	105735/ 85326/ 97756	SU	93.865	82,395
Cornell University	669239904	SU	93.310	480,145
			93.855	
Cornell University	90809	SU		103,221
Cornell University	100188/ 113961	SU	93.867	16,448
Cornell University	UL1TR000457	SU	93.UNK	12,775
Council of State and Territorial Epidemiologists	1U38OT00143/ 5U38HM000454	FDOH	93.283	69,101
Creighton University	270721-01	SU	93.838	5,491
CUBRC, Inc.	104424/ 108427/ 108440/ 112251	SU	93.UNK	24,227
CureSearch National Childhood Cancer Foundation	76332	SU	93.UNK	15,762
CWI Visions USA, LLC	82550	SU	93.UNK	259
Dana-Farber Cancer Institute	1158002/ 1188403/ 1188404	SU	93.855	18,558
Dartmouth College	106196/ 106309/ 106310/ 106312/ 113186/ 113189/ 113190/ 114629	SU	93.856	305,110
DiaCarta	94188/ 94189	SU	93.855	78,274
Duke University	104765/ 94664	SU	93.837	4,017
Duke University	106489/ 112066	SU	93.855	189,415
Duke University	48434	SU	93.856	1,153
Duke University	80615	SU	93.865	72,007
•	11-NIH-1036	SU	93.866	
Duke University Duke University		SU		8,513 522
•	111312		93.UNK	
Early Learning Coalition of Dade/Monroe	114638/ C12-108/ C13-105	SU	93.558	291,270
Eastern Cooperative Oncology Group	103342/ 34092/ 67646/ 73210	SU	93.395	2,411
Eastern Cooperative Oncology Group	98743	SU	93.UNK	677
Eckerd Youth Alternatives, Inc.	ECA-TRA-USF-FY13/ ECA-TRA-USF FY14	- SU	93.658	649,601
Eckerd Youth Alternatives, Inc.	ECA-MED-USF-FY14	SU	93.778	23,318
Flashing Condesing Inc	112361/ 112537/ 98525/ 98526/ 9852	7 SU	93.853	30,359
Electrical Geodesics, Inc.	112301/ 112337/ 90323/ 90320/ 9032	, 00	33.033	30,333

FEDERAL AWARDING AGENCY / PASS-THROUGH GRANTOR NAME	PASS-THROUGH GRANTOR A NUMBER	DMINISTERING AGENCY	CFDA NUMBER	2013-2014 EXPENDITURES
Emory University	S420849	SU	93.395	20,386
Emory University	104982	SU	93.847	41,809
Emory University	98714/ 99550	SU	93.853	36,025
Emory University	108971/ 111003	SU	93.855	15,267
Family Health International	0080.0195/993	SU	93.855	20,759
FEFA, LLC	111722/ 97664	SU	93.UNK	24,084
FHI 360	FHI 360 ID / FCO #: ID0080.0194/992	SU	93.855	7,738
Florida Alcohol and Drug Abuse Association	LD 951	SU	93.959	138,506
Florida Alcohol and Drug Abuse Association	LD951	SU	93.UNK	1,398
S .	13-7	SU	93.110	107,886
Florida Association of Healthy Start Coalitions, Inc.	157000524034399			*
Florida Association of Healthy Start Coalitions, Inc. Florida Developmental Disabilities Council, Inc.	#855CD12/ 49007/ 61022/ 72167/ 72473/ 79047/ 836CD11/ 839HC12B/ 854EM12B/ 867HC13C/ 893HC14D	SU SU	93.994 93.630	119,191 152,724
Florida Healthy Kids Corporation	S4871807012011	SU	93.767	124,718
Florida Medical Quality Assurance, Inc.	105562/ 98415	SU	93.UNK	413,576
Fordham University	Agreement, Prime 1R25-DA031608-01	SU	93.279	1,414
Fred Hutchinson Cancer Research Center	109856/ 112141/ 112142/ 5U01Al068617-07/ PO#0000791276/ PO0000750606	FDOH	93.855	5,584
Fred Hutchinson Cancer Research Center	109856/ 112141/ 112142/ 5U01Al068617-07/ PO#0000791276/ PO0000750606	SU	93.855	419,022
Fred Hutchinson Cancer Research Center	109063/ 109064/ 109885/ 112299/ 112300/ 112301/ 112302/ 113006/ 114928/ 114929/ 114930	SU	93.859	381,578
Gateway Community Service, Inc	AGR-2013-057	FDOH	93.243	3,814
George Washington University	65090/ 70704/ 75674/ 90324	SU	93.847	1,825
Georgetown University	RX 4222-095-USF	SU	93.866	202,787
Georgia Campaign for Adolescent Pregnancy Prevention	U60957-02292012	SU	93.297	28,066
Georgia Institute of Technology	59726	SU	93.847	1
Georgia Regents University	91487	SU	93.273	1,919
Georgia Regents University	110800/ 111039	SU	93.307	138,768
Georgia Regents University	115967	SU	93.389	11,031
Georgia Regents University	103245/ 103724/ 116133/ 84259/ 89313		93.847	169,024
Georgia Regents University	110327	SU	93.UNK	1,834
Georgia State University	SP00011373/Prime 7R56MH09780-03	SU	93.242	5,533
Gulf Coast Workforce Development Board, Inc.	2014 - CTE	SCC	93.558	7,333
H. Lee Moffitt Cancer Center & Research Institute	100035/ 10-15885-04-01-G3/ 10-16308- 03-16-G1/ 10-16308-04-04-G1/ 10- 16930-99-01-G1/ 85159/ TBCCN Moffitt Pilot		93.393	88,085
H. Lee Moffitt Cancer Center & Research Institute	10-16069-01-01-C1	SU	93.394	60,863
H. Lee Moffitt Cancer Center & Research Institute	10-15847-99-01-G1/ 10-16862-99-01- G1/ 10-16914-99-01-G1	SU	93.395	31,712
H. Lee Moffitt Cancer Center & Research Institute	00000051608/ 10-16390-02-07-C1	SU	93.397	11,500
Harvard Medical School	106586/ 109534/ 111979	SU	93.855	137,533
Harvard University	0002.5061105	SU	93.855	40,945
Harvard University	105373/ 105374/ 105679/ 111684/ 111686	SU	93.865	599,226
Health Planning Council of Northeast Florida, Inc.	C11-03, C11-04, C11-05, C12-04, C12- 05		93.917	55,953
Health Planning Council of South West Florida, Inc.	CODBY/ CODGN/ CODIE/ CODIL	FDOH	93.917	367,935
Healthy Start Coalition	HSMCD/ HSMOM	FDOH	93.778	155,130
Healthy Start Coalition	HSCNT	FDOH	93.994	39,676
Healthy Start Coalition of Escambia County	EB913/ EB914	FDOH	93.778	422,268
Healthy Start Coalition of Escambia County	EB912	FDOH	93.994	79,154
Healthy Start Coalition of Flagler & Volusia Healthy Start Coalition of Hardee, Highlands and Polk Counties	HS-DS-12/13-01, HS-DS-12/13-02 HSCNT	FDOH FDOH	93.994 93.778	36,000 47,306
Healthy Start Coalition of Hardee, Highlands and Polk Counties	HSCNT	FDOH	93.994	12,328
Healthy Start Coalition of Hillsborough County	COSBO-03 R3	FDOH	93.994	6,117
Healthy Start Coalition of Jefferson, Madison, Taylor	HSMCD	FDOH	93.778	20,505
Healthy Start Coalition of Jefferson, Madison, Taylor	HSCNT	FDOH	93.994	26,821

FEDERAL AWARDING AGENCY / PASS-THROUGH GRANTOR NAME	PASS-THROUGH GRANTOR AND NUMBER	ADMINISTERING AGENCY	CFDA NUMBER	2013-2014 EXPENDITURES
Healthy Start Coalition of Miami-Dade, Inc.	HSDMO1314	FDOH	93.778	140,672
Healthy Start Coalition of Miami-Dade, Inc.	HSDMO1314	FDOH	93.994	48,889
Healthy Start Coalition of North Central Florida, Inc.	HSPAT	FDOH	93.505	141,104
Healthy Start Coalition of North Central Florida, Inc.	COL-1314/ HSCNT	FDOH	93.778	139,898
Healthy Start Coalition of North Central Florida, Inc.	103222/ 109400/ 109407/ BRA-1314/ COL-1314/ COL-UPC 1314/ DEP- 1314/ HSCNT	FDOH	93.994	308,974
Healthy Start Coalition of North Central Florida, Inc.	103222/ 109400/ 109407/ BRA-1314/ COL-1314/ COL-UPC 1314/ DEP- 1314/ HSCNT	SU	93.994	423,482
Healthy Start Coalition of Pasco	COSBF	FDOH	93.778	471,897
Healthy Start Coalition of Pasco	COSBD	FDOH	93.994	204,166
Healthy Start Coalition of Pinellas, Inc.	FL MIECHV 13-8	SU	93.505	150,791
Healthy Start Coalition of Sarasota County, FI	FDOHSC-HSCC-13-14	FDOH	93.778	90,866
Healthy Start Coalition of Sarasota County, FI	FDOHSC-HSCC-13-14	FDOH	93.994	67,816
Healthy Start Coalition of Southwest Florida, Inc.	HSCNT	FDOH	93.505	45,627
Healthy Start Coalition of Southwest Florida, Inc.	HSCNT	FDOH	93.778	79,879
Healthy Start Coalition of Southwest Florida, Inc.	HSCNT	FDOH	93.994	135,422
Healthy Start Community Coalition of Okaloosa and Walton Counties	W2-1011 Renewal 0002/ W2-1011 Renewal 0003	FDOH	93.994	57,379
Hemophilia of Georgia	MCHB #2H30MC00011-19/ MCHB #5 H30MC24046-0		93.110	15,001
Hemophilia of Georgia	1U27DD000862-01	SU	93.184	12,041
Hemophilia Of Georgia	110423/ 110436	SU	93.UNK	7,353
Henry Ford Health System	Prime Grant No. 1R01HD067314-02		93.865	7,651
Hillsborough County Administrative	12/21/12 13th JC/USF	SU	93.243	30,984
Hillsborough County Board of County Commissioners	12-0193	SU	93.153 93.914	11,349
Hillsborough County Board of County Commissioners ICF International	12-0223/ H.C. #12-0209 106359/ 113984	FDOH SU	93.914 93.UNK	2,557,904
		SU		49,122
iFyber, LLC	109640 HSCNT	FDOH	93.UNK 93.778	24,530
Indian River County Healthy Start Coalition Indian River County Healthy Start Coalition	HSCNT	FDOH	93.776	66,555 32,795
Indiana University	105414	SU	93.847	48,562
Indiana University	111699/ 111700/ 112732	SU	93.867	212,557
Indiana University	110520/ 110566/ 110567/ 110568	SU	93.UNK	87,535
Indiana University, Bloomington	IN-4684828-FSU	SU	93.847	9,108
Informed Families	156000524026982	SU	93.959	493
Informed Families	156000524032680/ 15600052403268		93.UNK	27,388
Institute for Clinical Research, Inc.	105694/ 107937/ 85969/ M22-TA-032 0907-3		93.855	79,795
Jacksonville University	110208/ 112173	SU	93.173	16,986
Jaeb Center for Health Research Foundation, Inc.	100537/ 100538/ 106827/ 65088/ 67380/ 79082/ 83738/ 83756/ 85927/ 86482/ 86483/ 91060/ 91065/ 98658/ 98660		93.867	499,278
JBS International, Inc.	106296	SU	93.UNK	4,158
Jewish Family and Childrens Services	3/25/13 JFCS/USF	SU	93.048	5,704
Johns Hopkins Bloomberg School of Public Health	103609	SU	93.279	7,157
Johns Hopkins University	2001377392	SU	93.226	101,714
Johns Hopkins University	96898	SU	93.286	70,790
Johns Hopkins University	82032	SU	93.394	55,587
Johns Hopkins University	95630	SU	93.395	55,976
Johns Hopkins University	79855	SU	93.397	118,838
Johns Hopkins University	100344	SU	93.837	44,766
Johns Hopkins University	108142/ 78726/ 78727	SU	93.838	206,641
Johns Hopkins University	100417	SU	93.839	52,228
Johns Hopkins University	2001596907	SU	93.853	46,108
Johns Hopkins University	109532/ 110478/ 110526/ 116598	SU	93.855	151,781
Johns Hopkins University	Subaward2001816549/Prime 1R03AG041992-01	SU	93.866	14,755
Johns Hopkins University	U10EY008057/ U10EY014660-02	SU	93.867	79,551
Johns Hopkins University Juvenile Welfare Board, The Childrens Services Council	100316/ 94557 CYS13/ CYS14	SU FDOH	93.UNK 93.297	134,258 575,124
of Pinellas County Kaiser Foundation Research Institute	108047/ 110527/ 12BCAAN-04-01	SU	93.393	73,018

FEDERAL AWARDING AGENCY / PASS-THROUGH GRANTOR NAME	PASS-THROUGH GRANTOR A NUMBER	ADMINISTERING AGENCY	CFDA NUMBER	2013-2014 EXPENDITURES
Kaiser Foundation Research Institute	106113	SU	93.715	24,929
Kaiser Foundation Research Institute	105294	SU	93.UNK	412
Kent State University	108857	SU	93.837	6,538
KIT Solutions	SOA2012-SK001	SU	93.959	35,002
La Jolla Institute for Allergy & Immunology	111953/ 98209	SU	93.855	45,692
Laboratoire National De Sante Publique	113140/ 115461	SU	93.UNK	28,061
Livermore Instruments, Inc.	107549	SU	93.855	15,666
Louisiana State University	105131	SU	93.855	52,071
Luna Innovations Incorporated	103507	SU	93.121	46,694
Lutheran Family Health Centers	109477	SU	93.121	10,610
MACRO International	33430-8S-1239/ 633430-11S-1605	SU	93.243	54,886
Managed Access to Child Health, Inc.	105506/ 113935/ SUSF-0812-092912		93.243	232,592
Managed Access To Child Health, Inc.	114007	SU	93.UNK	40,609
Massachusetts Eye and Ear Infirmary	75866	SU	93.173	6,000
Massachusetts General Hospital	85998	SU	93.213	18,363
Massachusetts General Hospital	216288	SU	93.395	23,954
Massachusetts General Hospital	107857/ 221341/ 60586/ U01NS05259		93.853	208,197
Massachusetts General Hospital	95178	SU	93.859	6,785
Mayo Clinic Jacksonville	111803/ 111804	SU	93.273	174,007
Mayo Clinic Jacksonville	108031	SU	93.395	31,303
Mayo Clinic Jacksonville	104512/ 110752	SU	93.838	85,426
Mayo Clinic Jacksonville	112582	SU	93.847	37,931
Mayo Clinic Jacksonville	111508	SU	93.866	26,366
Medical College of Wisconsin	R21AI101560-01 SUBAWARD 1	SU	93.855	40,118
Medical College of Wisconsin	R01GM097381	SU	93.859	97,996
Medical University of South Carolina	MUSC12-078	SU	93.121	45,025
Medical University of South Carolina	MUSC 13-071	SU	93.393	14,979
Medical University of South Carolina	108790/ 108791	SU SU	93.396	18,809
Medicines for Malaria Ventures	MMV 09/000107	SU	93.855 93.399	361,102
Memorial Sloan-Kettering Cancer Center	2011/02/02 110716	SU	93.399 93.UNK	11,202
Meso Scale Diagnostics, LLC Miami-Dade County	1269620669	SCC	93.574	14,263 216,185
Michigan State University	RC102921USF	SU	93.574	140,681
Michigan State University	61-0674FSU/ 61-0834FSU	SU	93.173	29,833
Michigan State University	82463/ 98913	SU	93.867	22,055
Mind Research Network	Sub Award No 6177SubN3	SU	93.242	12,967
Miriam Hospital	710-9665-8985	SU	93.242	13,179
Miriam Hospital	107033	SU	93.279	5,478
Miriam Hospital	102292	SU	93.855	211,885
Molina Healthcare, Inc.	107072/ 112762	SU	93.739	101,817
Montana State University	107183	SU	93.213	16,349
Montana State University	G222-11-W3514 / G196-10-W2630	SU	93.242	89,072
Montana State University	84629	SU	93.855	5,526
Montana State University	CS120029	SU	93.859	41,764
Montefiore Medical Center	93572	SU	93.UNK	46
Morehouse School of Medicine	T1023447	SU	93.243	1,714
Mount Sinai School Of Medicine	98505/ 98506	SU	93.837	19,493
National Association of County and City Health Officials	MRC-14-0315/ NACCHO Contract#13- 0066 NACCHO Contract#MCR 14-006	- FDOH	93.008	5,574
National Association of County and City Health Officials	NACCHO Contract#2012-110804 AGR 2013-077	- FDOH	93.283	690
National Center for HIV Care in Minority Communities	6/06/12 FIC AETC	SU	93.145	1,631
National Development and Research Institutes, Inc.	83510	SU	93.279	48,938
National Marrow Donor Program	64658/ 64659/ 64665/ 65064/ 65316/ 65317/ 66006/ 89499/ 92181	SU	93.839	69,019
National Marrow Donor Program	72579/ 75922/ 75936/ 85960	SU	93.UNK	9,905
National Surgical Adjuvant Breast and Bowel Project	103617	SU	93.395	57,224
Nemours Childrens Clinic	91502	SU	93.UNK	29,450
Nemours Foundation	3009110001	SU	93.847	470
Nevada Department of Child and Family Services	AI-13-014	SU	93.557	63,426
New England Research Institutes	62094	SU	93.UNK	377
New York Blood Center	108339/ NIH000258	SU	93.855	178,171
New York University	92291	SU	93.121	3,031

FEDERAL AWARDING AGENCY / PASS-THROUGH GRANTOR NAME	PASS-THROUGH GRANTOR A NUMBER	DMINISTERING AGENCY	CFDA NUMBER	2013-2014 EXPENDITURES
New York University	Site # 001116	SU	93.837	26,811
New York University School of Medicine	109784	SU	93.846	39,789
North Broward Hospital District	H76HA00210-10-12-01	FDOH	93.917	79,614
North Dakota State University	103990	SU	93.242	5,828
North Dakota State University	108369	SU	93.279	195,997
Northeast Florida Healthy Start Coalition, Inc.	AGR-2013-099 AGR-2013-099-A1	FDOH	93.505	224,001
Northeast Florida Healthy Start Coalition, Inc.	HSCNT/ HSTPP	FDOH	93.778	411,383
Northeast Florida Healthy Start Coalition, Inc.	90AK0011-01-00/ AGR-2009-138-A6/ AGR-2010-054-A5/ H49MC00051-09- 00	FDOH	93.926	271,499
Northeast Florida Healthy Start Coalition, Inc.	90AK0011-01-00/ AGR-2009-138-A6/ AGR-2010-054-A5/ H49MC00051-09- 00	SU	93.926	134,970
Northeast Florida Healthy Start Coalition, Inc.	AGR-2013-043 A3 AGR-2012-043 A4	FDOH	93.994	438,146
Northeastern University	500308-78050	SU	93.173	106,112
Northwestern University	SP0013174-PROJ0005878	SU	93.701	41,169
Nova Southeastern University	106015/ 114044	SU	93.226	41,128
Nova SouthEastern University	1R15HL113905 NSU# 331720	SU	93.859	15,506
Ogilvy Public Relations	106347/ 107878/ 115518	SU	93.UNK	222,277
Ohio State University	60033736	SU	93.855	43,381
Ohio State University	60031531	SU	93.859	12,991
Okeechobee County Family Healthy Start Coalition	COSCI	FDOH	93.994	550
Olmsted Medical Center	93908	SU	93.715	47,903
OneVax, LLC	106078	SU	93.847	3,571
Orange County BOCC	RW114/ RW115/ Y9-159A, Y10-189C	FDOH	93.914	1,630,910
Orange County Florida	Y13-2049	SU	93.104	53,898
Orange County Florida Orange County Florida	M0000064577	SU	93.243	10,399
Orange County Florida	M0000061481/ M0000061725/ M0000066258/ M0000066259/ Y12622LC POM00000058953	SU	93.959	76,139
Oregon Health & Science University	1002249-FLST/ 1002700-FLST	SU	93.859	23,103
Oregon Health & Science University	93576	SU	93.UNK	34,138
Osceola County	5H79T1023410-03/ G157301001- 5340000	SU	93.243	17,637
Ounce of Prevention Fund of Florida, Inc.	102652/ 106165/ 109361/ HF-13-14-37/ HF-13-14-40	FDOH	93.558	236,683
Ounce of Prevention Fund of Florida, Inc.	102652/ 106165/ 109361/ HF-13-14-37/ HF-13-14-40	SU	93.558	783,499
Ounce of Prevention Fund of Florida, Inc.	HF-13-14-37/ HF-13-14-40	FDOH	93.590	21,454
Pacific Institute for Research	0719; Prime # R21AA02202	SU	93.273	15,031
Palm Beach Board of County Commissioners	R2012-0819/ R2012-1367/ R2013- 0527/ R2014-1023	FDOH	93.914	2,041,050
Panhandle Area Education Consortium	10-082	SU	93.136	49,890
Patient Centered Outcomes Research Institute	U60957-08172013	SU	93.UNK	462,551
Pennsylvania State University	4328-FIU-DHHS-2529	SU	93.273	161,708
Pennsylvania State University	4964-FSU-DHHS-8225	SU	93.279	27,133
Pitt Community College	90CC0078/02-05	SCC	93.721	103,178
Poarch Band of Creek Indians	UWF001 PRIME 90ET0434/01	SU	93.747	26,251
Ponce School of Medicine & Health Science	U60957-09112013	SU	93.718	495,936
Princeton University	00002147	SU	93.280	103,425
Programme Nat Lutte Contre La Tubercolos	113632	SU	93.UNK	3,622
Q-Track	Q-TrackSBIR09012012	SU	93.866	1,528
QuantumBio, Inc.	97910	SU	93.859	44,104
REACH UP, Inc.	50400-100-2C-C3	SU	93.926	44,911
Renova Life Inc.	107582	SU	93.865	6,719
Rensselear Polytechnic Institute	A12403	SU	93.859	37,843
Research Foundation for Mental Hygiene, Inc.	113349	SU	93.242	38,865
Research Foundation of SUNY	100991	SU	93.273	31,632
Research Triangle Institute International	Sub 46-312-0212050, Prime HHSP23320095651WC	SU	93.UNK	197,111
Rush University Medical Center	107725/ 113199	SU	93.273	9,251
Rutgers University	112256/ 113069	SU	93.855	29,350
Sam Houston State University	321-20-C28A	SU	93.279	25,783
San Diego State University	57502A P4239 7802 21	SU	93.395	21,453

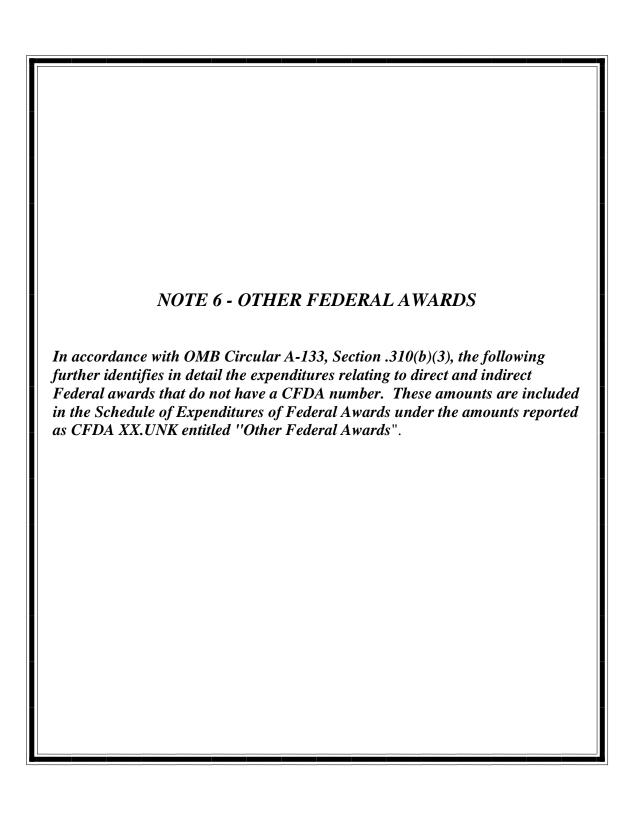
FEDERAL AWARDING AGENCY / PASS-THROUGH GRANTOR NAME	PASS-THROUGH GRANTOR AND NUMBER	ADMINISTERING AGENCY	CFDA NUMBER	2013-2014 EXPENDITURES
Science Applications International Corporation	PO10035958	SU	93.855	5,855
Securboration, Inc.	04172014GRT11343	SU	93.173	22,621
SensoPath Technologies, Inc.	98897	SU	93.399	83,898
Sixth Judicial Circuit of Florida	02/06/13 PC/USF	SU	93.243	35,560
Sloan-Kettering Institute for Cancer Research	108925	SU	93.393	187,750
Social & Scientific Systems, Inc.	104098/ 104099/ 104100/ 113342	SU	93.UNK	286,335
Society for the Arts in Healthcare	62350	SU	93.UNK	2
South Florida Behavioral Health Network	ME 225 55	SU	93.104	33,148
Southwest Oncology Group	98037	SU	93.399	162
St. Jude Childrens Research Hospital	87019	SU	93.701	3,062
St. Jude Childrens Research Hospital	108995	SU	93.839	77,726
St. Jude Childrens Research Hospital	111344050-7435783	SU	93.855	2,411
St. Jude Childrens Research Hospital	110474	SU	93.859	81,394
St. Jude Childrens Research Hospital	111416	SU	93.UNK	8,447
Stanford University	107226	SU	93.399	9,723
Stanford University	111594	SU	93.859	33,350
Stanford University	109785	SU	93.866	10,896
State of Texas, Health and Human Services Commission	100433/ 100437/ 104038/ 104047/ 106100/ 106101/ 107957/ 107967/ 108117/ 111017/ 111019/ 113897/ 114316/ 114804/ 114805/ 529-140073 00001B/ 68240	SU 3-	93.256	10,577,249
Stereology Resource Center, Inc.	2R44MH076541-04	SU	93.242	37,168
Summa Health System	89491-A	SU	93.867	51,095
Temple University	115277	SU	93.173	15,847
Temple University	360954-USF/ 36-1835151/CC016288		93.279	102,728
Temple University	P0022128	SU	93.865	76,385
Tetrapahase Pharmaceuticals, Inc.	115333	SU	93.UNK	2,040
Texas A & M Research Foundation	100353	SU	93.242	43,550
Texas A & M University	C4351	SU	93.847	4,287
The CS Draper Laboratories, Inc.	SC001-000000783	SU	93.853	14,457
The Emmes Corporation	94174/ 94693	SU	93.701	75,293
The Emmes Corporation	73624	SU	93.848	400
The Emmes Corporation	52636/ 65030	SU	93.UNK	85,128
The Family Cafe	93972	SU	93.243	1,942
The Family Cafe	109531	SU	93.839	306,822
The Jackson Laboratory	102929	SU	93.847	6,856
The Joseph Stokes Jr. Research Institute of The Childrens Hospital of Philadelphia	107259/ 112979	SU	93.395	153,794
The Joseph Stokes Jr. Research Institute of The Childrens Hospital of Philadelphia	104234/ 109586	SU	93.399	1,904
The Joseph Stokes Jr. Research Institute of The Childrens Hospital of Philadelphia	87352	SU	93.847	483
The Joseph Stokes Jr. Research Institute of The Childrens Hospital of Philadelphia	105945/ 108039	SU	93.UNK	7,513
The Ohio State University Research Foundation	112406/ 92747	SU	93.855	243,998
The Ohio State University Research Foundation	115140	SU	93.859	22,536
The Scripps Research Institute	5-20422	SU	93.280	24,547
The University of Texas Health Science Center at San Antonio	84632	SU	93.837	2,153
The University of Texas Health Science Center at San Antonio	89462/ 96016	SU	93.879	24,077
TransGenex Nanobiotech, Inc.	HHSN261201300044C	SU	93.395	72,429
Trius Therapeutics, Inc.	100282/ 98208	SU	93.UNK	155,406
Tulane University	TUL-HSC-340-11/12 / 7R21MH089808 03	3- SU	93.242	3,217
Univeristy of Texas Health Science Center, San Antonio	153079/129497	SU	93.242	7,142
University at Buffalo SUNY	Subaward PO R676993, Prime R01- H058588	SU	93.865	5,065
University of Akron	00647-USF	SU	93.859	749
University of Alabama, Birmingham	107220/ 109277/ 109411/ 114656	SU	93.121	934,068
University of Alabama, Birmingham	105415/ 111801/ 115190	SU	93.310	233,832
University of Alabama, Birmingham	105729/ 112670	SU	93.853	106,685
University of Alabama, Birmingham	000342391-017/ 000388010-021/ 000388010-033/ 104002/ 110892	SU	93.865	183,385

FEDERAL AWARDING AGENCY / PASS-THROUGH GRANTOR NAME	PASS-THROUGH GRANTOR A	ADMINISTERING AGENCY	CFDA NUMBER	2013-2014 EXPENDITURES
University of Alabama, Birmingham	000406190-009	SU	93.UNK	7,467
University of California, Berkeley	Prime #:1R25TW009338-01/Subaward #: 00007903	d SU	93.989	6,248
University of California, Davis	106140/ 106141/ 114304	SU	93.103	94,094
University of California, Los Angeles	2000 G PG852	SU	93.110	78,713
University of California, Los Angeles	108287/ 108839/ 114739	SU	93.853	328,206
University of California, San Diego	Purchase Order No. S9000085	SU	93.273	155,147
University of California, San Diego	110420/ ADC-039/ ADC-040-A4/ ADC 046-INI	S- SU	93.866	976,633
University of California, San Francisco	7741sc/ 98128	SU	93.121	116,247
University of California, San Francisco	104260	SU	93.242	71,360
University of California, San Francisco	100045/ 100046/ 106410/ 112709/ 113162	SU	93.838	106,907
University of California, San Francisco	107807	SU	93.853	28,526
University of California, San Francisco	R21AG042813	SU	93.866	40,456
University of California, San Francisco	1U10EY021125-01A1	SU	93.867	3,017
University of California, San Francisco	76177	SU	93.UNK	3,959
University of California, Santa Barbara	kk1405	SU	93.859	1,552
University of Cincinnati	100476	SU	93.853	3,865
University of Colorado	FY14.236.003	SU	93.121	5,320
University of Colorado, Denver	100286/ 103334/ 108152/ 110091/ 115527	SU	93.242	117,730
University of Colorado, Denver	82627	SU	93.837	29
University of Colorado, Denver	104980	SU	93.847	150,418
University of Colorado, Denver	99097	SU	93.867	51,808
University of Connecticut	89068	SU	93.879	56,747
University of Georgia	RR166-732/4689078/ RR166- 732/4693638	SU	93.859	78,291
University of Hawaii	97443	SU	93.853	6,590
University of Idaho	108594/ 116072	SU	93.855	35,003
University of Illinois	1R01EB012142	SU	93.286	11,789
University of Illinois, Chicago	2007-06003-08-00/5P20MH078458-05 Prime:5R01MH081049-04/Subaward #:2008-04459-03-00		93.242	86,293
University of Illinois, Chicago	2008-03931	SU	93.866	194,931
University of Iowa	1000877858/ 108724	SU	93.837	11,414
University of Kansas Medical Center Research Institute	90225	SU	93.395	9,994
University of Maryland	9028	SU	93.275	30,716
University of Maryland	9024/ 9026/ 9053/ 9070/ 9104	SU	93.UNK	135,800
University of Maryland, Baltimore	96235	SU	93.113	14,568
University of Maryland, Baltimore	103982/ 112150	SU	93.837	88,403
University of Maryland, Baltimore	105286	SU	93.846	7,067
University of Maryland, Baltimore	109031/ HHS-N-276-2011-00004-C	SU	93.UNK	8,145
University of Massachusetts	S20120000018328	SU	93.110	20,468
University of Massachusetts	112231	SU	93.396	197,926
University of Massachusetts	103234	SU	93.853	75,261
University of Miami	115640/ 99568	SU	93.610	46,915
University of Miami	60341/ 78226/ 85653/ 99050	SU	93.853	73,427
University of Miami	100154/ 115512	SU	93.855	9,222
University of Miami	5R25GM050083-11	SCC	93.859	2,351
University of Miami	089009524032131/ M178481	SU	93.866	295,138
University of Miami	104895	SU	93.867	2,839
University of Miami	Prime Award No. UB4HP19066 Subaward #: 661458	SU	93.969	4,563
University of Miami	113264	SU	93.990	1,909
University of Miami	81215	SU	93.UNK	226,633
University of Michigan	93499	SU	93.173	48,091
University of Michigan	78561	SU	93.286	4,741
University of Michigan	100100	SU	93.396	19,145
University of Michigan	111694/ 98684	SU	93.859	173,175
University of Minnesota	86598	SU	93.233	6,263
University of Minnesota	P663633109	SU	93.393	4,740
University of Minnesota	94974	SU	93.847	2,669
University of Minnesota	100252/ N000936921	SU	93.853	62,800

FEDERAL AWARDING AGENCY / PASS-THROUGH GRANTOR NAME	PASS-THROUGH GRANTOR A	ADMINISTERING AGENCY	CFDA NUMBER	2013-2014 EXPENDITURES
University of Missouri	C00044080-1	SU	93.393	87,740
University of Missouri	103063	SU	93.867	10,669
University of Nebraska	34-5507-1027-009	SU	93.191	9,383
University of Nebraska	34-5507-1031-001	SU	93.732	16,425
University of Nebraska	36-5360-2141-001	SU	93.866	52,653
University of Nebraska Medical Center	107487	SU	93.395	1,236,472
University of North Carolina	103742	SU	93.350	2,340
University of North Carolina	5-30141	SU	93.837	61,129
University of North Carolina	105120	SU	93.838	10,049
University of North Carolina	103344/ 104961/ 105997/ 105998/ 113604	SU	93.846	102,631
University of North Carolina	107598	SU	93.855	83,875
University of North Carolina	UNC: 5-33278 PRIME: 3R01	SU	93.866	112,183
University of North Carolina	109907/ 111253/ 98342	SU	93.UNK	356,342
University of North Texas	RF0039-2012-004	SU	93.610	45,659
University of North Texas Health Science Center	RF0039-2012-002	SU	93.610	221,397
University of Oklahoma	RS2011134502 PRIME: 1R01E	SU	93.867	21,791
University of Pennsylvania	AGR-2013-093-A1 AGR-2013-093-A2	P. FDOH	93.361	59,957
University of Pennsylvania	559908	SU	93.837	222,513
University of Pennsylvania	561756-Project 2	SU	93.838	136,558
University of Pennsylvania	107831	SU	93.839	210,869
University of Pennsylvania	104018/ 106651/ 106678/ 113334/ 113335/ 113338/ 560004/ 560224/ 562000/ 563196	SU	93.846	538,626
University of Pennsylvania	111030/ 116737	SU	93.866	86,878
University of Pennsylvania	105043/ 105044/ 107853/ 109822/ 111327/ 111498/ 114300/ 114415/ 114435/ 116399/ 96685/ 96686	SU	93.867	707,898
University of Pennsylvania	89653	SU	93.UNK	7,480
University of Pittsburgh	0008389/ 0010160	SU	93.242	94,968
University of Pittsburgh	0021048 122185 2	SU	93.262	956
University of Pittsburgh	Prime:4R37AA011873-16 Subaward: 0032925 (123571-1)/ Subaward No. 0005431, Prime 5R37AA011873-12	SU	93.273	277,532
University of Pittsburgh	Prime Award # 1R01CA157477-01A1 Sub Award # 0021031(122347-1)	SU	93.395	5,765
University of Pittsburgh	0010712 (122054-01)	SU	93.855	103,150
University of Pittsburgh	110886	SU	93.865	15,758
University of Puerto Rico	1UB6HP20189-01-00	SU	93.249	176,826
University of Puerto Rico	104970/ 107594	SU	93.397	100,343
University of Rochester	1 R01 CA157823-01A1	SU	93.393	15,662
University of Rochester	94534	SU	93.837	894
University of Rochester	104414	SU	93.853	28,417
University of Rochester	101134	SU	93.UNK	527
University of Southern California	111877/ 113659/ 113660	SU	93.172	105,132
University of Southern California	89260	SU	93.242	62,883
University of Southern California	110586	SU	93.853	23,830
University of Tennessee	106528	SU	93.226	19,952
University of Texas	107430/ 115973	SU	93.121	43,791
University of Texas	152801/151799	SU	93.879	3,274
University of Texas	105958	SU	93.UNK	127,678
University of Texas Health Science Center, Houston	Subaward No. 0009512C Prime Award No. 1R01MH100021		93.242	14,727
University of Texas Health Science Center, San Antonio	Su. Awd. No- 153324/131364	SU	93.242	95,963
University of Texas Medical Branch at Galvaston	105007/ 107846/ 112056/ 99377	SU	93.865	158,125
University of Texas Medical Branch at Galvaston	107978	SU	93.867	6,356
University of Texas, Health Science Center at Houston	111738	SU	93.307	26,579
University of Texas, Health Science Center at Houston	107884/ 108939/ 109722	SU	93.837	6,803
University of Texas, Health Science Center at Houston	105434/ 114748	SU	93.UNK	42,127
University of Texas, Houston	0007774A	SU	93.865	26,590
				_0,000
-		SU	93.837	22 662
University of Toledo	55267/ 55554	SU SU	93.837 93.847	22,662 79.182
-		SU SU SU	93.837 93.847 93.910	22,662 79,182 76,643

FEDERAL AWARDING AGENCY / PASS-THROUGH GRANTOR NAME	PASS-THROUGH GRANTOR NUMBER	ADMINISTERING AGENCY	CFDA NUMBER	2013-2014 EXPENDITURES
University of Vermont	20343-FSU	SU	93.242	41,495
University of Virginia	107443/ 111413	SU	93.847	1,172,002
University of Virginia	107314/ 115826	SU	93.855	12,747
University of Washington	104900	SU	93.121	21,026
University of Washington	WU-12-224/PO#2917755T	SU	93.242	17,725
University of Washington	105738/ 112364/ 745173/ 755017	SU	93.600	311,355
University of Washington	755513Z	SU	93.723	52,160
University of Washington	95864	SU	93.837	49,341
University of Washington	101009	SU	93.853	10,139
University of Washington	107806	SU	93.865	7,883
University of Washington, Seattle	739128	SU	93.279	1,796
US Dept of Health & Human Services to the Jacksonville Urban League	AGR-2013024	FDOH	93.600	214,919
US Virgin Island Department of Health	11175/ U60957-04032014	SU	93.116	12,778
Utah State University	13021001	SU	93.104	10,253
Utah State University	10037501	SU	93.243	16,185
Vanderbilt University	VUMC 41062	SU	93.173	1,836
Vanderbilt University	SUBAWARD# VUMC 40398	SU	93.610	149,026
Vanderbilt University Medical Center	112733	SU	93.846	2,747
Virginia Commonwealth University	113530/ 113548	SU	93.361	43,257
Virginia Commonwealth University	PD301855-SC106101	SU	93.865	2,954
Virginia Polytechnic Institute	87614	SU	93.855	109,737
Virginia Polytechnic Institute Virginia Polytechnic Institute	107669	SU	93.859	6,856
	11001GUCF	SU	93.659	
Vitrually Better, Inc.		SU		64,819
Wake Forest University	WFUHS 30215		93.UNK	78,925
Wake Forest University Health Sciences	89411	SU	93.866	18,322
Wake Forest University Health Sciences	107379/ 107384/ 107385/ 107386/ 114376/ 114403/ 114405/ 114406/ 115803/ 115805/ 115806/ 115807	SU	93.UNK	307,562
Warren Stress Management	WSM/01012012	SU	93.361	7,492
Wayne State University	Subaward No. WSU14045 PO No. P0668299	SU	93.145	6,466
Wayne State University	WSU14016	SU	93.226	34,941
Wayne State University	Subaward No. WSU14026 Prime Award: 1U01HL097889	SU	93.837	4,019
Well Florida Council Inc	RW-Citrus-1314	FDOH	93.917	98,000
West Central Florida Area Agency on Aging	OAA-2013-USF/ OAA-2014-USF	SU	93.052	62,683
Westat, Inc.	7887-S001	SU	93.279	350,170
Westat, Inc.	6101-S041/ 8530-S041	SU	93.865	453.321
Westat, Inc.	107697/ 110506/ 110507/ 110508/ 110509/ 110521/ 6101-S038/ N01 HD0303345	SU	93.UNK	830,143
Westcare Foundation	SubH79T1021356	SU	93.243	45,141
Xhale, Inc.	90900/ 90901	SU	93.273	39,544
Xhale, Inc.	103011/ 103012	SU	93.279	5,374
Xhale, Inc.	104102	SU	93.859	7,647
Yale University	Subaward No. M12A11369 (A08727)		93.837	27,817
Yale University	82101/ 93376	SU	93.853	93,439
Zenagene, Inc.	103441	SU	93.393	50,232
Total - U. S. Department of Health and Human Services			00.000	\$70,607,343
U. S. Corporation for National and Community Service				
Comparation for National and Community Coming	#040000/ #D04500	000	04.005	00.704
Corporation for National and Community Service	#242300/ #R01500	SCC	94.005	20,781
Corporation for National and Community Service Florida Commission on Community Service	07VSSFL019 06AFHFL0010082/ 12AC143210/	SU FDEP	94.013 94.006	94 396,361
Florida Commission on Community Service	13AC149574 06AFHFL0010082/ 12AC143210/ 13AC149574	SCC	94.006	263,002
Jumpstart	300200	SU	94.006	5,859
The Health Federation of Philadelphia	AGR-2013-051	FDOH	94.006	19,362
·	Z905205	FDOEA	94.006	
University of Maryland				200,157
Volunteer Florida Foundation	FSU 2012-2013/ FSU 2013-2014	SU	94.006	66,997
Total - U. S. Corporation for National and Community Service				\$972,613

FEDERAL AWARDING AGENCY / PASS-THROUGH GRANTOR NAME	PASS-THROUGH GRANTOR NUMBER	ADMINISTERING AGENCY	CFDA NUMBER	2013-2014 EXPENDITURES
U. S. Department of Homeland Security				
American Association of Community Colleges	HSTS07-08-H-0012	SCC	97.075	43,713
BakerAECOM, LLC	HSFEHQ-09-D-0368	SU	97.029	33,387
BakerAECOM, LLC	UCFPTS001	SU	97.UNK	12,791
City of Fort Pierce	#228700/ #228710	SCC	97.067	10,650
National Academy of Sciences	114631/ 115957	SU	97.UNK	49,014
National Partnership for Environmental Technology Education	10385 FEMA	SCC	97.068	7,025
Purdue University	4112-35822	SU	97.061	40,014
Sarasota County Government	PO132098	SU	97.042	3,644
Sarasota County Health Department	PO152531	SU	97.042	2,636
Strategic Alliance for Risk Reduction	UF 05 07 0001	SU	97.039	277
Texas A&M - Ag Programs Contracts & Grants	106676	SU	97.104	34,412
University of North Carolina	5-36300	SU	97.061	55,280
University of Rhode Island	083010/0002251 P.O.# 0000018530) SU	97.061	1,813
Total - U. S. Department of Homeland Security				\$294,656
U. S. Agency for International Development				
Agricultural Research Organization	94890	SU	98.UNK	2,506
American Council on Education	105403/ 105443/ 106454	SU	98.012	771,796
Arizona State University	14-476	SU	98.001	51,633
Chemonics International, Inc.	81883	SU	98.UNK	153,171
Convergent Engineering, Inc.	100873	SU	98.001	30,706
Development Alternatives, Inc.	108179	SU	98.UNK	4,315
Georgetown University	FSCJ-RX2050-705-13-E	SCC	98.001	274,454
Global Environment and Technology Foundation	TCCC-USAID-GETF, WADA	SU	98.UNK	228,512
Higher Education for Development	HED 012-9748-LAC-12-03	SU	98.012	242,998
Higher Education For Development	81203	SU	98.UNK	53,021
International Center for Agricultural Research in the Dry Areas	112862	SU	98.001	4,039
International Potato Center	101443	SU	98.UNK	50,643
Mendez England & Associates	AID-114-I-13-00001/AID-114-to-14- 00002	SU	98.UNK	21,631
Michigan State University	108482	SU	98.001	83,938
Michigan State University	110998/ 112284	SU	98.UNK	33,193
National Academy of Sciences	PGA-2000003667	SU	98.012	3,118
Partners of America	2050	SU	98.001	27,565
RTI International	2-330-0213997	SU	98.001	67,910
RTI International	1-330-0213559	SU	98.UNK	271,348
South Dakota State University	112871	SU	98.001	8,203
The International Crops Research Institute for the Semi- Arid Tropics	112799/ 112800	SU	98.UNK	4,456
The Ohio State University Research Foundation	115243/ 87511/ 92744	SU	98.001	259,825
University of California, Davis	109275/ 110392/ 111967	SU	98.UNK	54,979
University of Georgia	113399	SU	98.012	44,200
University of Illinois at Urbana-Champaign	100397/ 111132	SU	98.001	62,025
University of Illinois at Urbana-Champaign	110329	SU	98.UNK	596
Virginia Polytechnic Institute	105778/ 116044	SU	98.001	120,964
Weidemann Associates	1071-20-401	SU	98.009	24,195
Total - U. S. Agency for International Development				\$2,955,940
Other Federal Grants				
Agricultural Research Organization	74321	SU	99.UNK	11,271
International Center for Agricultural Research in the Dry Areas	115331/ 89015	SU	99.UNK	20,133
lowa Department of Education	038413	SU	99.UNK	211,830
Total - Other Federal Grants				\$243,234
Total Pass-Through Awards				\$145,193,789



FEDERAL AWARDING AGENCY / AWARD NUMBER	ADMINISTERING AGENCY	CFDA NUMBER	2013-2014 EXPENDITURES
Office of National Drug Control Policy			
101159	University of Florida	07.UNK	2,910
102142	University of Florida	07.UNK	6,179
102200	University of Florida	07.UNK	6,689
102544	University of Florida	07.UNK	137,861
102651	University of Florida	07.UNK	9,993
103117	University of Florida	07.UNK	5,833
103183	University of Florida	07.UNK	6,886
104242	University of Florida	07.UNK	22,365
104788	University of Florida	07.UNK	6,603
105742	University of Florida	07.UNK	1,550
105802		07.UNK	47,316
105855	University of Florida	07.UNK 07.UNK	
	University of Florida		35,000
105939	University of Florida	07.UNK	27,588
108311	University of Florida	07.UNK	24,536
110396	University of Florida	07.UNK	11,490
112215	University of Florida	07.UNK	3,973
112946	University of Florida	07.UNK	529
78336	University of Florida	07.UNK	15,526
89715	University of Florida	07.UNK	37,307
91768	University of Florida	07.UNK	2,923
91780	University of Florida	07.UNK	12,292
92008	University of Florida	07.UNK	55,576
93742	University of Florida	07.UNK	46,377
95944	University of Florida	07.UNK	277
96567	University of Florida	07.UNK	45,397
98038	University of Florida	07.UNK	1,950
AV14017	University of Florida	07.UNK	14,149
NNK12EA79P/420043430	University of Florida	07.UNK	741
NNM12AA41P	University of Florida	07.UNK	3,000
NNM13AA07G	University of Florida	07.UNK	66,570
NNM14AA01G	University of Florida	07.UNK	159,555
NNM14AA03G		07.UNK	33,050
	University of Florida		
NNX07AO15A Total - Office of National Drug Control Policy	University of Florida	07.UNK	16,295 \$868,286
Peace Corps			ψ000,200
	University of Florida	OO LINIK	00
PC01080040	University of Florida	08.UNK	62
PC011080043	University of Florida	08.UNK	328
PC128081 Total - Peace Corps	University of Central Florida	08.UNK	12,368
U. S. Department of Agriculture			\$12,758
080CS0110805000006	University of Florida	10.UNK	2,141
100CA0113301500092	University of Florida	10.UNK	32,045
100CA0113301500101	University of Florida	10.UNK	6,860
103186	University of Florida	10.UNK	165,761
103702	University of Florida	10.UNK	41,611
103708	University of Florida	10.UNK	3,409
105215	University of Florida	10.UNK	44,091
105216		10.UNK	6,231
	University of Florida		
105472	University of Florida	10.UNK	99,782
106297	University of Florida	10.UNK	7,663
106319	University of Florida	10.UNK	26,716
106434	University of Florida	10.UNK	53,726
106445	University of Florida	10.UNK	47,396
107713	University of Florida	10.UNK	29,051
108245	University of Florida	10.UNK	57,790
108879	University of Florida	10.UNK	1,369,385
108907	University of Florida	10.UNK	19,500
109848	University of Florida	10.UNK	47,619

FEDERAL AWARDING AGENCY / AWARD NUMBER	ADMINISTERING AGENCY	CFDA NUMBER	2013-2014 EXPENDITURES
110039	University of Florida	10.UNK	4,187
110CA0113301260120	University of Florida	10.UNK	40,471
110CA0113301290092	University of Florida	10.UNK	42,256
110JV0112423060059	University of Florida	10.UNK	153,152
111040	University of Florida	10.UNK	2,783
111199	University of Florida	10.UNK	7,723
113141	University of Florida	10.UNK	104,492
113735	University of Florida	10.UNK	22,426
113856	University of Florida	10.UNK	16,404
114028	University of Florida	10.UNK	10,650
115102	University of Florida	10.UNK	390
12 8130 0156 CA	University of Florida	10.UNK	9,241
1204-001	University of North Florida	10.UNK	4,241
1208130000340CA	University of Florida	10.UNK	74,676
1208130000480CA	University of Florida	10.UNK	5,896
1208130001210CA	University of Florida	10.UNK	22,926
1208130002200CA	University of Florida	10.UNK	12,470
1208130012460CA	University of Florida	10.UNK	30,949
120CA0113301500085	University of Florida	10.UNK	5,704
120PA0110805000014	University of Florida	10.UNK	8,147
1307412008960CA	University of Florida	10.UNK	47,734
1308130001130CA	University of Florida	10.UNK	21,828
1308130001210CA	University of Florida	10.UNK	11,717
1308130012460CA	University of Florida	10.UNK	53,262
130CA0113301340091	University of Florida	10.UNK	6,386
130CA0113301440063	University of Florida	10.UNK	6,119
130CA0113301440070	University of Florida	10.UNK	79,729
130CS0110805000025	University of Florida	10.UNK	45,172
130CS0113301340024	University of Florida	10.UNK	7,393
130CS0113301440050	University of Florida	10.UNK	28,856
14DG11083150002	University of Florida	10.UNK	12,834
2010027/E10RXYEAR1	University of Florida	10.UNK	108,631
2012048679020270	University of Florida	10.UNK	4,934
2012051102020180	University of Florida	10.UNK	119,333
2012067012019700	University of Florida	10.UNK	43,409
2013067011021100	University of Florida	10.UNK	4,039
5801275020369	University of Florida	10.UNK	1,090
5801275020370	University of Florida	10.UNK	8,565
5803607030990	University of Florida	10.UNK	7,709
5806607030007	University of Florida	10.UNK	16,468
5806618030031	University of Florida	10.UNK	22,273
5806618040021	University of Florida	10.UNK	20,000
5906618030001	University of Florida	10.UNK	8,731
5906618030004	University of Florida	10.UNK	8,134
5906659020004	University of Florida	10.UNK	39,834
680748202039	University of Florida	10.UNK	6,580
7242090704P	University of Florida	10.UNK	25
94262		10.UNK	35,777
	University of Florida		
95320	University of Florida	10.UNK	2,886
98519	University of Florida	10.UNK	13,845
98982	University of Florida	10.UNK	12,757
Award Letter/Grad Assitanceship to E Warschefsky	Florida International University	10.UNK	24,973
P.O. 6696	University of South Florida	10.UNK	892
otal - U. S. Department of Agriculture			\$3,471,876
S. Department of Commerce	Florido Ototo Universita	44 1 18112	07.005
069000524033793	Florida State University	11.UNK	67,225
100758	University of Florida	11.UNK	80,232
104062	University of Florida	11.UNK	230
107440	University of Florida	11.UNK	15,866
89592	University of Florida	11.UNK	30,327
AB133F07SE4107	University of Florida	11.UNK	30

FEDERAL AWARDING AGENCY / AWARD NUMBER	ADMINISTERING AGENCY	CFDA NUMBER	2013-2014 EXPENDITURES
Agreement# 5700-FIU; NOAA # AB133C-11-CQ- 0050	Florida International University	11.UNK	214,448
DEP2010	University of North Florida	11.UNK	48,740
EA0133F0130SE00892	University of Florida	11.UNK	83,045
GA133F09SE2328	University of Florida	11.UNK	7
GF133F09SE3276	University of Florida	11.UNK	9
NA11OAR4170178	University of Florida	11.UNK	2,349
WC133-10-CN-0100	Florida International University	11.UNK	261,939
WC133F0110SE03008	University of Florida	11.UNK	11,540
WC133F04SE1183	University of Florida	11.UNK	14
WC133F07SE2280	University of Florida	11.UNK	78
WC-133F-12-SE-2310	Florida State University	11.UNK	453
WC-133F-13-SE-1547	Florida State University	11.UNK	5,477
WC-133F-13-SE-1696	Florida State University	11.UNK	51,339
WC133F13SE1889	University of Central Florida	11.UNK	67,150
Total - U. S. Department of Commerce			\$940,498
. S. Department of Defense			
`N00024-12-P-4053	Florida State University	12.UNK	25,745
0092	University of Central Florida	12.UNK	20,299
02S130275	University of Central Florida	12.UNK	15,006
075000520033812	Florida State University	12.UNK	154,304
089009524032106	Florida State University	12.UNK	40
100083.0.008.001.02	University of Central Florida	12.UNK	2,124
100083.0.008.001.03	University of Central Florida	12.UNK	3,155
1000830006	University of Central Florida	12.UNK	25,084
100206	University of Florida	12.UNK	104,209
1003513	University of Central Florida	12.UNK	51,282
100604	University of Florida	12.UNK	15,775
101035	University of Florida	12.UNK	270
1010465	University of Central Florida	12.UNK	1,744
101069	University of Florida	12.UNK	13,722
101071	University of Florida	12.UNK	9,261
101359	University of Florida	12.UNK	107
102066	University of Florida	12.UNK	3,999
102906	University of Florida	12.UNK	165,724
102940	University of Florida	12.UNK	162,905
103130	University of Florida	12.UNK	84,389
104166	University of Florida	12.UNK	88,319
104199	University of Florida	12.UNK	69,773
105031	University of Florida	12.UNK	30,058
105062	University of Florida	12.UNK	111,547
10-558-FIU, W911NF-10-2-0074	Florida International University	12.UNK	283
106729	University of Florida	12.UNK	23,641
107218	University of Florida	12.UNK	211,622
107739	University of Florida	12.UNK	15,940
107756	University of Florida	12.UNK	626,995
107870	University of Florida	12.UNK	44,907
108502	University of Florida	12.UNK	23,249
108827	University of Florida	12.UNK	7,540
109019	University of Florida	12.UNK	20,929
109195	University of Florida	12.UNK	127,856
109455	University of Florida	12.UNK	74,923
109582	University of Florida	12.UNK	19,135
109622	University of Florida	12.UNK	110,269
109623	University of Florida	12.UNK	4,291
109624	University of Florida	12.UNK	8,482
109638	University of Florida	12.UNK	124,260
109643	University of Florida	12.UNK	83,145
109644	University of Florida	12.UNK	5,881
109953	University of Florida	12.UNK	31,104
110248	University of Florida	12.UNK	21,899

FEDERAL AWARDING AGENCY / AWARD NUMBER	ADMINISTERING AGENCY	CFDA NUMBER	2013-2014 EXPENDITURES
11-129	University of South Florida	12.UNK	1,451,950
113039	University of Florida	12.UNK	32,499
113098	University of Florida	12.UNK	53,115
113121	University of Florida	12.UNK	208,667
113609	University of Florida	12.UNK	22,987
114568	University of Florida	12.UNK	6,052
115050	University of Florida	12.UNK	574
115829	University of Florida	12.UNK	5,510
116489	University of Florida	12.UNK	42,645
1320010052	University of Central Florida	12.UNK	25,000
132154510300	University of Central Florida	12.UNK	14,702
139713C1313005	University of Central Florida	12.UNK	84,015
13-S7700-01-C1 (Prime#FA8650-13-C-5800)	Florida International University	12.UNK	24,857
14-01	University of Central Florida	12.UNK	591
14068	University of Central Florida	12.UNK	10
14-33/Prime W911NF-10-2-0076	University of Central Florida	12.UNK	93
14918		12.UNK	33,519
	Florida State University		
14\$0262	University of Central Florida	12.UNK	10,000
14-S2604-04-C26	University of Central Florida	12.UNK	33,446
18401	Florida State University	12.UNK	22,494
201200683	University of Central Florida	12.UNK	8,356
20121217	University of South Florida	12.UNK	7,274
201301027	University of Central Florida	12.UNK	743,422
201307027	University of Central Florida	12.UNK	59,995
26004, Military Spouse Career Advancement Accounts	Florida Gulf Coast University	12.UNK	291,482
280652A	University of Central Florida	12.UNK	103,676
283000524033874	Florida State University	12.UNK	30,879
3002531103	Florida State University	12.UNK	53,037
392405	University of North Florida	12.UNK	6,210
4200615663	University of Central Florida	12.UNK	12,917
4200870023	University of Central Florida	12.UNK	10,903
4228-7051	Florida State University	12.UNK	2,291
4440151362	University of Central Florida	12.UNK	154,081
4440335493	University of Central Florida	12.UNK	99,129
4440490215	University of Central Florida	12.UNK	95,504
4970-UCF-AFRL-7225	University of Central Florida	12.UNK	43,603
60549	University of Florida	12.UNK	4,767
66875C	University of Central Florida	12.UNK	76,917
67310	University of Florida	12.UNK	4,195
673D25035	University of South Florida	12.UNK	11,559
673D35009 Wolfe	University of South Florida	12.UNK	26,530
673D37058 Bryan Evan	University of South Florida	12.UNK	8,798
70719	University of Florida	12.UNK	49,913
80520	University of Florida	12.UNK	60,432
81919	University of Florida	12.UNK	3
8200158143	Florida State University	12.UNK	35,228
82062	University of Florida	12.UNK	35,220
	•		90
82109 86008	University of Florida	12.UNK	
86908	University of Florida	12.UNK	6,108
87355	University of Florida	12.UNK	9,831
88117	University of Florida	12.UNK	3,250
88118	University of Florida	12.UNK	3,422
88353	University of Florida	12.UNK	6,300
88354	University of Florida	12.UNK	20,260
90381	University of Florida	12.UNK	445,271
90757	University of Florida	12.UNK	83,918
93006	University of Florida	12.UNK	4,384
94361	University of Florida	12.UNK	107,212
96314	University of Florida	12.UNK	44,228
96402	University of Florida	12.UNK	47,595
96918	University of Florida	12.UNK	30,836

FEDERAL AWARDING AGENCY / AWARD NUMBER	ADMINISTERING AGENCY	CFDA NUMBER	2013-2014 EXPENDITURES
97553	University of Florida	12.UNK	10,689
97582	University of Florida	12.UNK	152,088
97703	University of Florida	12.UNK	16,936
98946	University of Florida	12.UNK	60,462
99314	University of Florida	12.UNK	15,995
A67FBB	University of South Florida	12.UNK	346
A70F69	University of South Florida	12.UNK	41,022
ACZ88512201 TrialNet	University of South Florida	12.UNK	536,503
Agreement of 10/1/12	University of South Florida	12.UNK	20,765
AR0003B	University of Central Florida	12.UNK	37,074
B3531	University of Central Florida	12.UNK	65,331
CA0116UCF2013	University of Central Florida	12.UNK	9,952
Contract 019622	University of South Florida	12.UNK	8,954
Contract No. N4 1756-12-C-4798	Florida International University	12.UNK	204,582
Contract Y12-167-ZM	University of South Florida	12.UNK	1,070
DO 000000143440 &	University of South Florida	12.UNK	38,718
DOL-YES	University of Central Florida	12.UNK	4,053
EGO6389UCF	University of Central Florida	12.UNK	22,981
FA252110P0001	University of Central Florida	12.UNK	5,724
FA2521-11-P-0091	Florida State University	12.UNK	157
FA252111P0193	University of Central Florida	12.UNK	140
FA252112P0092	University of Central Florida	12.UNK	6,049
FA2521-12-P-0098	Florida State University	12.UNK	43,513
FA252113P0061	University of Central Florida	12.UNK	33.537
FA28230050M0S020	University of Florida	12.UNK	1,924
FA28230100M0S040	University of Florida	12.UNK	163,580
FA7022-12-C-0004	Florida State University	12.UNK	412
FA8650-13-C-1523	University of Central Florida	12.UNK	197,997
FA865013C1528	University of Central Florida	12.UNK	103,506
FA8650-13-C2427	University of Central Florida	12.UNK	52,846
FA8650-13-M-2329	University of Central Florida	12.UNK	9,757
FA86510080D00108/ 40	•	12.UNK	64,360
	University of Florida	12.UNK 12.UNK	23,552
FA86510080D00108/025	University of Florida	12.UNK 12.UNK	23,552 963
FA86510080D00108/035	University of Florida		
FA86510080D00108/036 FA86510120M00287	University of Florida	12.UNK	12,504
FA8651-13-M-0170	University of Florida	12.UNK	4,217
	University of Central Florida	12.UNK	29,766
FA9550-14-C-0012 FSU-030414-1	University of Central Florida	12.UNK	12,710
	Florida State University	12.UNK	12,891
GTS-S-13-024	Florida State University	12.UNK 12.UNK	167,326
GTS-S-14-167	Florida State University		5,630
HHSP233201000649P	University of South Florida	12.UNK	3,212
HM15820100C00012	University of Florida	12.UNK	59,859
HT9404012010TS04	University of Florida	12.UNK	251
IPA	University of Central Florida	12.UNK	290,110
JHT12S0003	University of Central Florida	12.UNK	14,206
JHT13S0002	University of Central Florida	12.UNK	40,122
Letter Agreement	University of South Florida	12.UNK	39
MATREX0036UCF01	University of Central Florida	12.UNK	212,408
MATSYSSA1212	University of Central Florida	12.UNK	36,971
MIT/Lincoln Lab	University of Florida	12.UNK	65,112
N/A	Florida State University	12.UNK	2,885
N0001412C0308	University of Central Florida	12.UNK	94,883
N00014-13-C-0157	Florida State University	12.UNK	1,312,880
N0014-11-C-0442	Florida State University	12.UNK	96,880
N001730130P00884	University of Florida	12.UNK	1,729
N0042114P0144P00001	University of Central Florida	12.UNK	24,149
N41756-13-C-3007	Florida International University	12.UNK	401,333
N62271-12-M-1256	Florida International University	12.UNK	40,000
N66001-12-C-4195	Florida International University	12.UNK	212,494
N6833514C0072	University of Central Florida	12.UNK	11,699
NAFBA10130M00174	University of Florida	12.UNK	30,563

FEDERAL AWARDING AGENCY / AWARD NUMBER	ADMINISTERING AGENCY	CFDA NUMBER	2013-2014 EXPENDITURES
NAFBA10130M0313	University of Florida	12.UNK	57,530
NESA11212012	University of South Florida	12.UNK	6,954
Notice to Proceed	University of South Florida	12.UNK	13,992
P.O. 250261	University of South Florida	12.UNK	1,302
P.O. #300-3105	University of South Florida	12.UNK	1,407
P010099181	Florida State University	12.UNK	15,039
P010107740	Florida State University	12.UNK	35,754
P010156183	University of Central Florida	12.UNK	51,746
P10AC00553	University of South Florida	12.UNK	375
P12AC10958	University of South Florida	12.UNK	11,438
P12AC11168	University of South Florida	12.UNK	26,579
P12AC11210	University of South Florida	12.UNK	4,262
P12AC11242	University of South Florida	12.UNK	2,067
P12AC11289	University of South Florida	12.UNK	108,005
PO # 72190	University of Central Florida	12.UNK	58,807
PO # 9500011316	University of Central Florida	12.UNK	33,933
PO 2012-01	University of South Florida	12.UNK	7,381
PO 20130591 & AGT	University of South Florida	12.UNK	7,831
PO 35DK4001-P13-0003, Prime W9113M-12-C- 0041	Florida International University	12.UNK	5,250
PO DPPR13392277	University of South Florida	12.UNK	3,119
PO DPPW12512027 &	University of South Florida	12.UNK	4,311
PO M0000062272	University of South Florida	12.UNK	977
PO PO120534	University of South Florida	12.UNK	2,956
PO POCT13100077	University of South Florida	12.UNK	562
PO#10070 (Prime# FA8650-12-1376 0001)	Florida International University	12.UNK	7,406
PO#2013-01027	University of Central Florida	12.UNK	87,900
PO132146	University of South Florida	12.UNK	37,763
PO16007900006	University of Central Florida	12.UNK	57,831
PO16546	University of Central Florida	12.UNK	121,918
POJN42856	University of Central Florida	12.UNK	29,090
PRIMEN0001411M0190JOB9227	University of Central Florida	12.UNK	252
Research Agt.	University of South Florida	12.UNK	11,707
S00006600012U	University of Central Florida	12.UNK	17,846
S500411	University of Central Florida	12.UNK	27,027
S925001004	University of Central Florida	12.UNK	1,102
S95317MR008	University of Central Florida	12.UNK	37,874
S96000019/SRAS000901, Prime FA7014-12-C-1008	Florida International University	12.UNK	28,086
SCR1127711	University of Central Florida	12.UNK	129,202
SCR1127755	University of Central Florida	12.UNK	148
SI-2013-001	Florida State University	12.UNK	17,930
SUB1113617MDT	University of Central Florida	12.UNK	9,827
SUB1126956	University of Central Florida	12.UNK	26,211
U380909012010	University of South Florida	12.UNK	76,227
U60957-08102012	University of South Florida	12.UNK	29,403
UCF01NOV12	University of Central Florida	12.UNK	169,476
UCFPTS002	University of Central Florida	12.UNK	13,706
UF11086	University of South Florida	12.UNK	95,089
UF12261/Prime W912HZ10-2-0032	Florida International University	12.UNK	930
US DEPT OF DEFENSE/A	University of Florida	12.UNK	198,070
US001-0000420877	University of North Florida	12.UNK	1,260
W15P7T-09-D-P013/TESS Task Order 0028 - S14- 129863	Florida International University	12.UNK	70,250
W18XWH0120P00268	University of Florida	12.UNK	11,000
W31P4Q-13-C-0030	University of Central Florida	12.UNK	1,789
W5J9CQ11C0026	University of Central Florida	12.UNK	24,151
W81XWH0120P00550	University of Florida	12.UNK	148,347
W909MY-11-C-0062	University of Central Florida	12.UNK	157,286
W911NF-04-2-0016	Florida State University	12.UNK	1,144
W911NF1120020	University of Central Florida	12.UNK	66,447
W911NF-13P-0024	University of Central Florida	12.UNK	25,000
W911QX12C0035	University of Central Florida	12.UNK	29,000
W911QX12C0155	University of Central Florida	12.UNK	111,456

FEDERAL AWARDING AGENCY / AWARD NUMBER	ADMINISTERING AGENCY	CFDA NUMBER	2013-2014 EXPENDITURES
W911QX12C0180	University of Central Florida	12.UNK	1,218
W911QX13	University of Central Florida	12.UNK	66,175
W911QX13C0052	University of Central Florida	12.UNK	746,419
W911QY0120P00268	University of Florida	12.UNK	17,848
W911QY-12-2-0004	Florida State University	12.UNK	65,408
W911SR-10-C-0017	University of South Florida	12.UNK	558,022
W911SR-10-C-0020	University of South Florida	12.UNK	17,980
W911SR-11-C-0017	University of South Florida	12.UNK	963,737
W912EP-10-D-0011	University of North Florida	12.UNK	21,172
W912EP-14-P-0007	University of Central Florida	12.UNK	25,496
W912HQ0080C00012	University of Florida	12.UNK	14,433
W912HQ0080C00049	University of Florida	12.UNK	213,706
W912HQ0110C00008	University of Florida	12.UNK	124,603
W912HQ0110C00015	University of Florida	12.UNK	613,221
W912HQ0130C00046	University of Florida	12.UNK	24,668 288
W912HQ0140C00024 W912HZ0100200013	University of Florida University of Florida	12.UNK 12.UNK	261,691
W912HZ0100200013 W912HZ0100200028	University of Florida	12.UNK	481,764
W912HZ0100200020 W912HZ0100200032	University of Florida	12.UNK	2,655
W912HZ0120200010	University of Florida	12.UNK	80,832
W912HZ0120200011	University of Florida	12.UNK	89,466
W91CRB0100D00001	University of Florida	12.UNK	172,860
W91CRB08D0015	University of Central Florida	12.UNK	4,957,653
Work Order 8	University of South Florida	12.UNK	4,169
Work Order 9 & POCT1	University of South Florida	12.UNK	3,021
XGB-0-40646-01	University of South Florida	12.UNK	1,925
XQ392	University of South Florida	12.UNK	78
Total - U. S. Department of Defense			\$24,655,362
Central Intelligence Agency			
2011011070800000	University of Florida	13.UNK	83,652
Total - Central Intelligence Agency			\$83,652
U. S. Department of Housing and Urban Development			
109580	University of Florida	14.UNK	64,972
84254	University of Florida	14.UNK	401
91002	University of Florida	14.UNK	89
96956	University of Florida	14.UNK	4,380
Total - U. S. Department of Housing and Urban Development			\$69,842
U. S. Department of the Interior			
069000520034967	Florida State University	15.UNK	25,740
111042	University of Florida	15.UNK	33,785
206000028	University of Central Florida	15.UNK	466,257
9500010738	University of Central Florida	15.UNK	192,072
CESUH500007040 F10PX79464	University of Central Florida	15.UNK	11,844
F11PX04150	University of Florida	15.UNK 15.UNK	3,884 921
F12PX03144	University of Florida University of Central Florida	15.UNK	43,038
F13AP00570	University of Central Florida	15.UNK	7,912
G09PA00002	University of Florida	15.UNK	4
G12PA00014	University of South Florida	15.UNK	29,585
G13PD00203	University of South Florida	15.UNK	6,750
G13PX00366	University of Florida	15.UNK	36,510
G13PX01669	University of South Florida	15.UNK	23,153
H5000070400	University of Central Florida	15.UNK	2,891
H5281050136	University of Florida	15.UNK	2,603
J2117 07 298	University of Florida	15.UNK	8
M12PC00003	Florida State University	15.UNK	294,971
Master / TA 2013-2	Florida State University	15.UNK	32,873
Master Agreement	Florida State University	15.UNK	7,824
NPS George M Wright Climate Change Fellowship	Florida International University	15.UNK	4,789

FEDERAL AWARDING AGENCY / AWARD NUMBER	ADMINISTERING AGENCY	CFDA NUMBER	2013-2014 EXPENDITURES
P06AC00048	University of Florida	15.UNK	21,752
P10AC00588	University of Florida	15.UNK	39,846
P10AC00602	University of Florida	15.UNK	13,098
P10AC00608	University of Florida	15.UNK	9,963
P11AC90492	University of Florida	15.UNK	32,975
P11AC91148	University of Florida	15.UNK	32,923
P11AC91273	University of Florida	15.UNK	4,853
P11AC91277	University of Florida	15.UNK	2,212
P11AT51063	University of South Florida	15.UNK	89
P12AC10565	University of Florida	15.UNK	21,700
P13AC01273	Florida State University	15.UNK	2,498
P5363080062	University of Florida	15.UNK	202
Prime Award No: J5296-10-0001	Florida International University	15.UNK	3,106
R01569	University of South Florida	15.UNK	63,302
Total - U. S. Department of the Interior			\$1,475,933
U. S. Department of Justice			
2013-4075-02	Florida State University	16.UNK	25,878
41183	University of Central Florida	16.UNK	4,111
79151	University of Florida	16.UNK	1,872
DJBP030200000044	University of Florida	16.UNK	92,301
FC/FLN/0285	Florida Department of Law Enforcement	16.UNK	102
FC/FLN-0289	Florida Department of Law Enforcement	16.UNK	2,627
FC/FLS/1720	Florida Department of Law Enforcement	16.UNK	1,179
FC/FLS/1806	Florida Department of Law Enforcement	16.UNK	655
MOU	Florida Department of Law Enforcement	16.UNK	3,514
MOU FATF-11-0244 & JLEO-11-0244	Florida Department of Law Enforcement	16.UNK	6,034
MOU FATF-11-0269 & JLEO-11-0269	Florida Department of Law Enforcement	16.UNK	2,873
MOU-JTTF	Florida Department of Law Enforcement	16.UNK	24,173
PO348666	Florida State University	16.UNK	49,666
SE-ALS 096	Florida Department of Law Enforcement	16.UNK	118
Subaward No. 2014054558 / Prime No. J-FBI-10- 009	Florida International University	16.UNK	98,366
Subaward No. 26-3002-4131 / Prime No. J-FBI-10- 009 Total - U. S. Department of Justice	Florida International University	16.UNK	41,913
U. S. Department of Labor			\$355,382
-	Heimerik, of Florida	47 1 1017	F77
82946	University of Florida	17.UNK	577
HG277031260A12	University of Central Florida	17.UNK	48,335
Total - U. S. Department of Labor			\$48,912
U. S. Department of State			
108172	University of Florida	19.UNK	196,247
115456	University of Florida	19.UNK	61,813
2010P043406000	University of Central Florida	19.UNK	5,883
91459	University of Florida	19.UNK	36,104
96541	University of Florida	19.UNK	10,989
S0571500100GR046	University of Florida	19.UNK	33,301
SC 53783-6271-46 Total - U. S. Department of State	University of South Florida	19.UNK	1,242
U. S. Department of Transportation			\$345,579
•	Unit and of Florida	00 110117	40.040
100219	University of Florida	20.UNK	12,346
100841	University of Florida	20.UNK	47,057 114,150
100992	University of Florida	20.UNK	114,150
104124 104125	University of Florida	20.UNK	5,637 8,887
104125	University of Florida	20.UNK	8,887 171,886
106201 106717	University of Florida	20.UNK	171,886 18 911
106717	University of Florida	20.UNK 20.UNK	18,911 24,748
107595	University of Florida University of Florida	20.UNK 20.UNK	24,746 1,024
107 000	Oniversity of Florida	20.UNK	1,024

FEDERAL AWARDING AGENCY / AWARD NUMBER	ADMINISTERING AGENCY	CFDA NUMBER	2013-2014 EXPENDITURES
108015	University of Florida	20.UNK	93,560
108141	University of Florida	20.UNK	20,609
108204	University of Florida	20.UNK	76,874
108333	University of Florida	20.UNK	41,515
108334	University of Florida	20.UNK	756
108336	University of Florida	20.UNK	35,781
108890	University of Florida	20.UNK	37,945
109700	University of Florida	20.UNK	940
110349	University of Florida	20.UNK	22,505
112677	University of Florida	20.UNK	9,861
113180	University of Florida	20.UNK	13,508
114193	University of Florida	20.UNK	20,545
114194	University of Florida	20.UNK	504
114223	University of Florida	20.UNK	4,656
114276 114986	University of Florida	20.UNK	15,837
115816	University of Florida University of Florida	20.UNK 20.UNK	2,460 3,559
115827	University of Florida	20.UNK 20.UNK	2,585
182000524033119	Florida State University	20.UNK 20.UNK	13,721
34404	University of Central Florida	20.UNK 20.UNK	13,977
64432	University of Florida	20.UNK 20.UNK	1,483
7743-01	University of South Florida	20.UNK 20.UNK	385,273
7743-01	University of Florida	20.UNK 20.UNK	116
82953	University of Florida	20.UNK	40,011
8500037536	University of Central Florida	20.UNK	161
87322	University of Florida	20.UNK	4,263
87888	University of Florida	20.UNK	448
88115	University of Florida	20.UNK	27,183
88488	University of Florida	20.UNK	23,415
88592	University of Florida	20.UNK	42,432
90669	University of Florida	20.UNK	28,145
90850	University of Florida	20.UNK	24,771
92335	University of Florida	20.UNK	20,548
92440	University of Florida	20.UNK	42,085
92441	University of Florida	20.UNK	82,894
92545	University of Florida	20.UNK	16,156
92728	University of Florida	20.UNK	14,056
93021	University of Florida	20.UNK	24,322
93498	University of Florida	20.UNK	26,504
93661	University of Florida	20.UNK	26,776
93714	University of Florida	20.UNK	9,540
93793	University of Florida	20.UNK	38,020
93817	University of Florida	20.UNK	13,469
93879	University of Florida	20.UNK	15,216
943-1	University of South Florida	20.UNK	119,713
94522	University of Florida	20.UNK	2,149
94523	University of Florida	20.UNK	5,834
94759	University of Florida	20.UNK	70,825
95437	University of Florida	20.UNK	4,022
96537	University of Florida	20.UNK	13,417
96841	University of Florida	20.UNK	99,924
97662	University of Florida	20.UNK	22,418
97701	University of Central Florida	20.UNK	10,842
97964	University of Florida	20.UNK	25,833
97965	University of Florida	20.UNK	26,069
98039	University of Florida	20.UNK	114,389
98299	University of Florida	20.UNK	25,910
98600	University of Florida	20.UNK	5,597
98802	University of Florida	20.UNK	37,372
98974	University of Florida	20.UNK	20,938
Agreement	University of South Florida	20.UNK	61,683
Agreement of 5/1/13	University of South Florida	20.UNK	6,704

FEDERAL AWARDING AGENCY / AWARD NUMBER	ADMINISTERING AGENCY	CFDA NUMBER	2013-2014 EXPENDITURES
Agt of 6/21/12	University of South Florida	20.UNK	18,555
Agt of 7/1/12	University of South Florida	20.UNK	20,047
AQ814	University of South Florida	20.UNK	3,420
AQK02	University of South Florida	20.UNK	21,605
AQK03	University of South Florida	20.UNK	4,054
AQW59	University of South Florida	20.UNK	14,918
BDK84 TWO 977-10	University of South Florida	20.UNK	58,612
BDK85 TWO 977-22	University of South Florida	20.UNK	9,104
BDV24	University of Central Florida	20.UNK	9,114
BDV25 977-02	University of South Florida	20.UNK	71,014
BDV26 762-3	University of South Florida	20.UNK	54,972
BDV30 TWO 934-02	Florida State University	20.UNK	95,992
BDV30 TWO 977-02	Florida State University	20.UNK	44,465
CHSSK-2012-04	University of South Florida	20.UNK	6,909
DTFH61-12-D-00020 (STOL)	Florida International University	20.UNK	8,111
DTFH640130G000020	University of Florida	20.UNK	7,823
DTFH640130G000045 DTFH640130G000052	University of Florida	20.UNK	5,000
NCHRP-176	University of Florida University of South Florida	20.UNK 20.UNK	4,361 14,848
P.O. 013-26	University of South Florida	20.UNK	16,863
R2013-1462	University of South Florida	20.UNK	39,317
TWO #943-42	University of South Florida	20.UNK	15,095
TWO 931-15	University of South Florida	20.UNK	13,093
TWO 932-03	University of South Florida	20.UNK	11,022
TWO 932-05	University of South Florida	20.UNK	122,631
TWO 932-06	University of South Florida	20.UNK	34,292
TWO 943-34	University of South Florida	20.UNK	30,553
TWO 943-40	University of South Florida	20.UNK	58,227
TWO 943-48	University of South Florida	20.UNK	58,383
TWO 943-50	University of South Florida	20.UNK	77,347
TWO 943-54	University of South Florida	20.UNK	75,331
TWO 943-55	University of South Florida	20.UNK	42,098
TWO 943-57	University of South Florida	20.UNK	80,307
TWO 948-2	University of South Florida	20.UNK	23,691
TWO 948-3	University of South Florida	20.UNK	23,983
TWO 985-05	University of South Florida	20.UNK	4,599
UF-EIES-1300011-FIU Proj #00108204	Florida International University	20.UNK	23,459
WO #1	University of South Florida	20.UNK	10,293
Work Auth. No. 7-7	University of South Florida	20.UNK	12,269
Work Order 1	University of South Florida	20.UNK	850
Total - U. S. Department of Transportation			\$3,650,827
Library of Congress GA10C0011	University of Central Florida	42.UNK	137,312
Total - Library of Congress	Oniversity of Gential Florida	42.0IVIC	\$137,312
National Aeronautics and Space Administration			
#1479519	University of South Florida	43.UNK	27,923
0000271292	Florida State University	43.UNK	11,979
00512UCF	University of Central Florida	43.UNK	95,186
081003524033558	Florida State University	43.UNK	114,491
1000000831	University of Central Florida	43.UNK	2,897
1000003217	University of Central Florida	43.UNK	12,249
1000004615	University of Central Florida	43.UNK	6,282
1000006456	University of Central Florida	43.UNK	188,284
102119	University of Florida	43.UNK	10,990
102201	University of Florida	43.UNK	8,758
102208	University of Florida	43.UNK	14,947
1028-1013-00-A	Florida State University	43.UNK	3,610
104194	University of Florida	43.UNK	5,000
106508	University of Florida	43.UNK	267
108550	University of Florida	43.UNK	19,256

FEDERAL AWARDING AGENCY / AWARD NUMBER	ADMINISTERING AGENCY	CFDA NUMBER	2013-2014 EXPENDITURES
109849	University of Florida	43.UNK	2,736
111068	University of Florida	43.UNK	21,438
111122	University of Florida	43.UNK	6,527
111415	University of Florida	43.UNK	4,958
111687	University of Florida	43.UNK	2,294
112102	University of Florida	43.UNK	820
112787	University of Florida	43.UNK	3,000
1392415	University of South Florida	43.UNK	11,956
1397224	University of South Florida	43.UNK	10,842
1419699	Florida State University	43.UNK	367,596
1433605	University of Central Florida	43.UNK	286
2012-00703	Florida State University	43.UNK	2,610
2012ESMD10	University of Central Florida	43.UNK	2,075
2013-01020	Florida State University	43.UNK	337,399
2013HESS01 2014HESS02	University of Central Florida	43.UNK	30,324
66016015-Y4	University of Central Florida University of North Florida	43.UNK 43.UNK	5,708 11,787
804663	Florida State University	43.UNK	65,065
87434	University of Florida	43.UNK	750
87595	University of Florida	43.UNK	376
91239	University of Florida	43.UNK	822
94061	University of Florida	43.UNK	500
98217	University of Florida	43.UNK	48,349
98450	University of Florida	43.UNK	6,366
ATK-62836	Florida State University	43.UNK	8,784
C12-2939-UCF	University of Central Florida	43.UNK	5,204
F63656J	University of Central Florida	43.UNK	23,793
KC0003661	University of Central Florida	43.UNK	82,106
NNG12PQ28C	University of Central Florida	43.UNK	2,775,681
NNJ13HF08P	University of Central Florida	43.UNK	28,460
NNK13EA89P	University of Central Florida	43.UNK	40,000
NNL13AE76P	Florida State University	43.UNK	17,323
NNM07AB25P	University of Florida	43.UNK	2,401
NNX09AB85G	University of Central Florida	43.UNK	75,267
NNX09AV24G	University of South Florida	43.UNK	59,859
NNX09AV56G	University of South Florida	43.UNK	130,034
NNX10AE28G	Florida International University	43.UNK	27,869
NNX10AE77G	University of Central Florida	43.UNK	8,576
NNX10AF20G	University of Central Florida	43.UNK	26,477
NNX10AG55G	Florida International University	43.UNK	33,622
NNX10AM01H	University of Central Florida	43.UNK	400,249
NNX10AM01H	University of South Florida	43.UNK	3,620
NNX10AO01G	University of South Florida	43.UNK	57,183
NNX10AO88G	University of Central Florida	43.UNK	122,773
NNX10AP23G	University of Central Florida	43.UNK	1,807
NNX10AQ13A	Florida International University	43.UNK	621,796
NNX10AT30G	University of South Florida	43.UNK	29,605
NNX11CA68C	University of Central Florida	43.UNK	55,014 153,784
NNX12AK29G NNX12CA90C	University of South Florida University of Central Florida	43.UNK 43.UNK	152,784
NNX13AL34H	University of South Florida	43.UNK	128,663 45,936
P010012005 / CORE	Florida International University	43.UNK	98,813
PO UCF01-0000260426	Florida International University	43.UNK	522
PO# UCF01-0000255099	Florida Atlantic University	43.UNK	2,897
PO#NNJ13HE33P	Florida International University	43.UNK	80,000
PO#UCF01-0000278130 (NASA	Florida International University	43.UNK	938
TG#NNX10AM01H) PO0001783	University of Central Florida	43.UNK	33,130
U60957-02202012	University of South Florida	43.UNK	115,017
U60957-11102011	University of South Florida	43.UNK	98,068
U60957-120611	University of South Florida	43.UNK	54,120
UCF01-0000257647/66016015-Y3	Florida Atlantic University	43.UNK	4,071

FEDERAL AWARDING AGENCY / AWARD NUMBER	ADMINISTERING AGENCY	CFDA NUMBER	2013-2014 EXPENDITURES
UCF01-0000257651	University of South Florida	43.UNK	3,716
UCF01-0000259888	Florida State University	43.UNK	4,555
UCF01-0000260428	Florida State University	43.UNK	35
UCF01-0000263431	Florida State University	43.UNK	12,942
UCF01-0000271040	Florida Atlantic University	43.UNK	17,782
UCF01-0000272297	Florida State University	43.UNK	12,512
UCF01-0000277399	Florida State University	43.UNK	146
UCF01-0000278127 / 66016015-Y4	University of West Florida	43.UNK	1,292
UCF01-0000282008	Florida State University	43.UNK	788
UCF01-0000282634	Florida State University	43.UNK	8,853
Y603233	University of Central Florida	43.UNK	61,761
Total - National Aeronautics and Space Administration			\$7,043,547
National Foundation on the Arts and the Humanities			
PJ050119013	University of Florida	45.UNK	103,595
Total - National Foundation on the Arts and the Humanities			\$103,595
National Labor Relations Board			
75653	University of Florida	46.UNK	48
Total - National Labor Relations Board			\$48
National Science Foundation			
106402	University of Florida	47.UNK	171,450
107046	University of Florida	47.UNK	20,414
1154122	University of Central Florida	47.UNK	38,959
225000524031892	Florida State University	47.UNK	38,038
48272 55555	University of Florida	47.UNK	18 63
57209	University of Florida	47.UNK 47.UNK	63 77
60977	University of Florida University of Florida	47.UNK 47.UNK	185
7603F14133	University of Florida	47.UNK	26,134
7603F18135	University of Florida	47.UNK	27,000
7603F21108	University of Florida	47.UNK	3,557
7603F21179	University of Florida	47.UNK	8,300
ARCP2012-17NMY-Burne	Florida State University	47.UNK	22,941
ARCP2013-05CMY-Burne	Florida State University	47.UNK	8,338
BCS01329243	University of Florida	47.UNK	56,483
DMS01301692	University of Florida	47.UNK	54,232
ENG01338662	University of Florida	47.UNK	536,246
IPACHANGNIBIN	University of Central Florida	47.UNK	190,897
IPACHENRUEYHUNG	University of Central Florida	47.UNK	193,760
NEO0R001	Florida State University	47.UNK	10,402
OCE01233863	University of Florida	47.UNK	101,965
OCE01332718	University of Florida	47.UNK	92,396
PHY01260995 Total - National Science Foundation	University of Florida	47.UNK	\$1,665,977
U. S. Small Business Administration			\$1,005,977
212476	University of North Florida	59.UNK	157,787
SBAHQ-10-I-0180	Miami Dade College	59.UNK	172,053
Total - U. S. Small Business Administration			\$329,840
U. S. Department of Veterans Affairs			
04012014GRT11334	University of South Florida	64.UNK	3,216
103018	University of Florida	64.UNK	5,044
104379	University of Florida	64.UNK	4,075
104642	University of Florida	64.UNK	68,041
104726	University of Florida	64.UNK	2,438
105954	University of Florida	64.UNK	2,985
106322	University of Florida	64.UNK	29,093
106323	University of Florida	64.UNK	5,025
106324	University of Florida	64.UNK	10,403

FEDERAL AWARDING AGENCY / AWARD NUMBER	ADMINISTERING AGENCY	CFDA NUMBER	2013-2014 EXPENDITURES
106325	University of Florida	64.UNK	7,135
106761	University of Florida	64.UNK	4,849
106862	University of Florida	64.UNK	24,412
108872	University of Florida	64.UNK	26,687
109372	University of Florida	64.UNK	39,492
109442	University of Florida	64.UNK	67,230
109473	University of Florida	64.UNK	24,496
109598	University of Florida	64.UNK	34,834
110069	University of Florida	64.UNK	5,986
110167	University of Florida	64.UNK	47,521
110405	University of Florida	64.UNK	42,344
110419	University of Florida	64.UNK	32,933
110767	University of Florida	64.UNK	21,005
110768	University of Florida	64.UNK	8,948
110784	University of Florida	64.UNK	24,198
110876	University of Florida	64.UNK	5,742
110918	University of Florida	64.UNK	5,933
111213	University of Florida	64.UNK	37,855
111267 111550	University of Florida	64.UNK 64.UNK	34,769 45,071
111551	University of Florida	64.UNK	45,071
111596	University of Florida University of Florida	64.UNK	4,881 51,992
112838	University of Florida	64.UNK	34,515
112921	University of Florida	64.UNK	2,061
114900	University of Florida	64.UNK	2,001
573D3607901	University of Florida	64.UNK	35,300
673C30439 Brown	University of South Florida	64.UNK	57,394
673D37052	University of Central Florida	64.UNK	27,132
Collins, Robert	University of Florida	64.UNK	1,098
Halan, Shivashankar	University of Florida	64.UNK	22,067
IPA	University of Central Florida	64.UNK	67,103
IPA - David Miller	University of Florida	64.UNK	4,842
IPA - Fan Ye	University of Florida	64.UNK	61,259
IPA - Irma J Matheny	University of Florida	64.UNK	52,453
IPA - KEITH WHITE	University of Florida	64.UNK	11
IPA - Rosana Resende	University of Florida	64.UNK	9,817
IPA - Sabra Pelham	University of Florida	64.UNK	3,608
IPA - Sylvain Dore	University of Florida	64.UNK	9,413
IPA - Thomas Mareci	University of Florida	64.UNK	12,825
IPA DIANE BIERNACKI	University of Florida	64.UNK	91,646
IPA for Lin Al	University of Florida	64.UNK	52,037
IPA for Philip Chase	University of Florida	64.UNK	24,240
IPA ZHIHONG YUAN	University of Florida	64.UNK	35,578
IPA-Abdullah Ahmad	University of Florida	64.UNK	7,648
IPAANDREWSANNA	University of Central Florida	64.UNK	21,403
IPA-Anthony Delisle	University of Florida	64.UNK	32,160
IPA-CYNTHIA GARVIN	University of Florida	64.UNK	54,856
IPAGOLDIEZBRIAN	University of Central Florida	64.UNK	19,439
IPAHUGHESCHARLES	University of Central Florida	64.UNK	21,920
IPA-IrawanSatriotomo	University of Florida	64.UNK	11,014
IPA-Nishanth Sunny	University of Florida	64.UNK	47,834
IPA-Song Lai	University of Florida	64.UNK	40,030
MX-M453N 20130626 095044	Florida International University	64.UNK	46,557
PO # 573D35071	University of Florida	64.UNK	10,753
PO# 6030D37008	University of Florida	64.UNK	19,480
PO# 5540D30026	University of Florida	64.UNK	31,518
USDept VA V573P06777	University of Florida	64.UNK	1,117
V573P06660 V573P06707	University of Florida	64.UNK	938
V573P06707 V573P06711	University of Florida	64.UNK 64.UNK	11,953 789
V573P06711 V573P6923	University of Florida	64.UNK 64.UNK	789 772
V573P6923 V573P6930	University of Florida University of Florida	64.UNK	960
V-7-01 0000	Offiversity of Florida	U+.UNK	900

FEDERAL AWARDING AGENCY / AWARD NUMBER	ADMINISTERING AGENCY	CFDA NUMBER	2013-2014 EXPENDITURES
VA 0 IPA 0 HE, YONG	University of Florida	64.UNK	52,318
VA HOUSESTAFF 0 ANES	University of Florida	64.UNK	41
VA HOUSESTAFF 0 RADI	University of Florida	64.UNK	3,889
VA HOUSESTAFF 0 SURG	University of Florida	64.UNK	11
VA V573P06063	University of Florida	64.UNK	2,294
VA2450140C00014	University of Florida	64.UNK	20,943
VA2480120C00229	University of Florida	64.UNK	132,793
VA2480120C00331	University of Florida	64.UNK	79,835
VA2480P00076	University of Florida	64.UNK	482
VA2480P01664	University of Florida	64.UNK	33,326
VA248P1063	University of Florida	64.UNK	8,728
VA248P1335 573D05020	University of Florida	64.UNK	182
VA5730D15078	University of Florida	64.UNK	25,043
VA573D15043	University of Florida	64.UNK	45
Yang "Will" Chen	University of Florida	64.UNK	13,383
Total - U. S. Department of Veterans Affairs U. S. Environmental Protection Agency			\$2,087,530
G V			
109854	University of Florida	66.UNK	61,405
112936	University of Florida	66.UNK	41,791
114776	University of Florida	66.UNK	6,660
41061	University of Central Florida	66.UNK	10,224
83556901	University of South Florida	66.UNK	163,572
8671.03 - PO 004 92586	University of South Florida University of Florida	66.UNK 66.UNK	4,922 18,167
93862	University of Florida	66.UNK	3,321
95199	University of Florida	66.UNK	159,709
97509	University of Florida	66.UNK	640
EP0C0080031	University of Florida	66.UNK	3,150
FCO 090111-001	Florida State University	66.UNK	183
PO 059776	University of South Florida	66.UNK	1,248
UCF13001	University of Central Florida	66.UNK	7,390
Work Order 5, PO	University of South Florida	66.UNK	6,026
Total - U. S. Environmental Protection Agency			\$488,408
U. S. Nuclear Regulatory Commission			
NRCHQ11C040009	University of Central Florida	77.UNK	178,610
NRCHQ12C040058	University of Central Florida	77.UNK	315,462
Total - U. S. Nuclear Regulatory Commission			\$494,072
U. S. Department of Energy			
0000093388	University of South Florida	81.UNK	16,544
00062267	University of Central Florida	81.UNK	67,098
00095398	University of Central Florida	81.UNK	18,235
00119007	University of Central Florida	81.UNK	19,722
00138716	University of Central Florida	81.UNK	177,180
1000925	University of Central Florida	81.UNK	162
100461	University of Florida	81.UNK	42,964
100464 102696	University of Florida	81.UNK 81.UNK	147,312 52,058
102701	University of Florida University of Florida	81.UNK	1,554
102898	University of Florida	81.UNK	24,990
103135	University of Florida	81.UNK	153,000
103136	University of Florida	81.UNK	91,465
103942	University of Florida	81.UNK	99,656
104801	University of Florida	81.UNK	5,502
105161	University of Florida	81.UNK	38,088
105162	University of Florida	81.UNK	13,732
105419	University of Florida	81.UNK	5,962
105938	University of Florida	81.UNK	1,819
106072	University of Florida	81.UNK	25,664
106348	University of Florida	81.UNK	10,117

FEDERAL AWARDING AGENCY / AWARD NUMBER	ADMINISTERING AGENCY	CFDA NUMBER	2013-2014 EXPENDITURES
106695	University of Florida	81.UNK	23,096
106696	University of Florida	81.UNK	23,220
106762	University of Florida	81.UNK	5,213
107357	University of Florida	81.UNK	7,280
109246	University of Florida	81.UNK	20,929
109661	University of Florida	81.UNK	132,849
110347	University of Florida	81.UNK	20,388
111082	University of Florida	81.UNK	23,807
111621	University of Florida	81.UNK	37,000
111888	University of Florida	81.UNK	41,954
112475	University of Florida	81.UNK	39,184
112776	University of Florida	81.UNK	35,112
113257	University of Florida	81.UNK	44,855
113258	University of Florida	81.UNK	13,246
113261 113573	University of Florida University of Florida	81.UNK 81.UNK	4,403 24,637
114339	University of Florida	81.UNK	22,610
114340	University of Florida	81.UNK	26,953
115038	University of Florida	81.UNK	1,308
1289725	University of Central Florida	81.UNK	246,692
152757	Florida State University	81.UNK	3,006
201775	Florida State University	81.UNK	591
201783	Florida State University	81.UNK	3,499
212964	Florida State University	81.UNK	158,838
220023-1	Florida State University	81.UNK	24,925
225000524033331	Florida State University	81.UNK	25,991
40000100172	Florida State University	81.UNK	25,255
4000101347	Florida State University	81.UNK	149,890
4000110684	Florida State University	81.UNK	313,233
4000110871	Florida State University	81.UNK	8,949
4000120753	Florida State University	81.UNK	25,495
4000122380	Florida State University	81.UNK	20,040
4000123349	Florida State University	81.UNK	47,424
4000124012	Florida State University	81.UNK	64,546
4000126570	University of Central Florida	81.UNK	4,899
50993	University of Florida	81.UNK	2,515
56168	University of Florida	81.UNK	63,807
589175	Florida State University	81.UNK	396
595267	Florida State University	81.UNK	886,354
603311 610230	Florida State University Florida State University	81.UNK 81.UNK	6,255 103,098
613872	Florida State University Florida State University	81.UNK	28,769
614739	Florida State University	81.UNK	30,688
61568	University of Florida	81.UNK	804
62923	University of Florida	81.UNK	56,503
6438	University of Florida	81.UNK	48
6500024458	University of Central Florida	81.UNK	152,766
7043521	University of Central Florida	81.UNK	27,106
7052067	University of Central Florida	81.UNK	128,689
74965-001-10/240867-	Florida State University	81.UNK	38,533
81625	University of Florida	81.UNK	40
86321	University of Florida	81.UNK	94,408
86417	University of Florida	81.UNK	56,605
86418	University of Florida	81.UNK	43,133
92103	University of Florida	81.UNK	3,791
92106	University of Florida	81.UNK	24,188
93928	University of Florida	81.UNK	2,583
94270	University of Florida	81.UNK	32,173
96540	University of Florida	81.UNK	18,783
97688	University of Florida	81.UNK	11,919
99415	University of Florida	81.UNK	106,701
99416	University of Florida	81.UNK	93,661

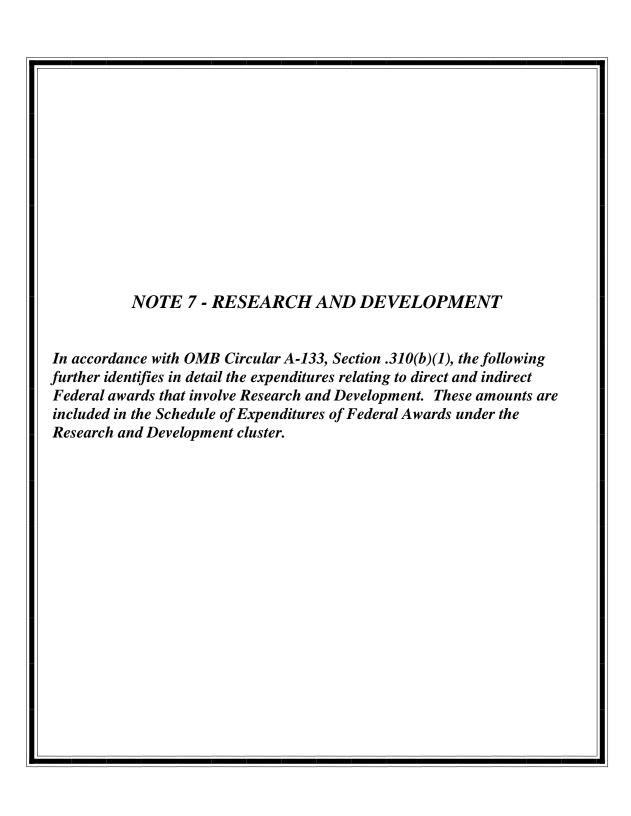
FEDERAL AWARDING AGENCY / AWARD NUMBER	ADMINISTERING AGENCY	CFDA NUMBER	2013-2014 EXPENDITURES
AXL11190901	University of Central Florida	81.UNK	888,418
AXL-3-23356-01	Florida State University	81.UNK	75,806
DE0FG02086ER45268	University of Florida	81.UNK	173,204
DE-AR0000177	University of South Florida	81.UNK	12,937
DE-AR0000179	University of South Florida	81.UNK	806,666
DE-SC0009545	Florida State University	81.UNK	46,959
JSA-12-C2513	Florida State University	81.UNK	52,415
JSA-13-C0852	Florida International University	81.UNK	16,319
KNDJ04033903	University of Central Florida	81.UNK	84,821
KNDJ04033904	University of Central Florida	81.UNK	756,268
KNDJ04033905	University of Central Florida	81.UNK	385,217
LEA-4-23271-01	University of Central Florida	81.UNK	431
MASTER 765019 PO 13511113	University of Central Florida	81.UNK	37,479
NAS-2000001493	Florida State University	81.UNK	21,884
PO1291999	University of Central Florida	81.UNK	210,660
S114CCCPPM4002	University of Central Florida	81.UNK	11,723
SC-14-392	Florida Polytechnic University	81.UNK	77,766
SRNS-F2100-2013-00274/Sub No. 0000108767, Prime DE-AC09-28SR22470	Florida International University	81.UNK	30,764
Subcontract #JSA 11-C0616 /R298422	Florida International University	81.UNK	8,492
XEJ42327301	University of Central Florida	81.UNK	234
Total - U. S. Department of Energy			\$8,396,920
U. S. Department of Education			
#C-14-0154-LK	University of South Florida	84.UNK	25,346
01-FL06Amendment No. 11 (inc 20251)	Florida Gulf Coast University	84.UNK	4,179
01-FI206-SEED 2012 Amendment 1	Florida Gulf Coast University	84.UNK	18,885
109961	University of Florida	84.UNK	58,098
113701	University of Florida	84.UNK	24,983
124000524032331	Florida State University	84.UNK	7,985
141-000014	University of South Florida	84.UNK	28,552
14ED-IES-12-C-0011	Florida State University	84.UNK	9,508,723
291-1260S-3CD01	University of South Florida	84.UNK	8,890
291-RD311-3C001	University of South Florida	84.UNK	18,830
291-RD311-4C001	University of South Florida	84.UNK	156,422
291-RD311-4C002	University of South Florida	84.UNK	75,833
291-RG411-3C001	University of South Florida	84.UNK	248,262
	-		
291-RG411-4C001	University of South Florida	84.UNK	750,916
291-RS611-3C001	University of South Florida	84.UNK	16,782
291-RS611-4C001	University of South Florida	84.UNK	82,133
291-RS711-3C001	University of South Florida	84.UNK	137,156
291-RS711-4C001	University of South Florida	84.UNK	618,158
291-RS811-3C001	University of South Florida	84.UNK	21,201
291-RS811-4C001	University of South Florida	84.UNK	338,081
51-001286	Florida State University	84.UNK	655
530-RG411-3C011	University of South Florida	84.UNK	172
687-RD211-2C001	Florida Atlantic University	84.UNK	21,646
687-RL111-1C301	Florida Atlantic University	84.UNK	67,966
7603F19862	University of Florida	84.UNK	14,000
93554	University of Florida	84.UNK	935,725
aRTTT-S1-01	University of South Florida	84.UNK	5,201
	•		
EAR-1339467	University of South Florida	84.UNK	132,286
ED08CO0028	Florida Department of Education	84.UNK	143,272
ED99C990031	Florida Department of Education	84.UNK	2,612
PO # 0000192637	University of Central Florida	84.UNK	9,780
RTTT-SI-01	University of South Florida	84.UNK	23,362
U215X1000082	University of North Florida	84.UNK	9,534
U60957-09252013	University of South Florida	84.UNK	348,705
Total - U. S. Department of Education			\$13,864,331
Scholarship Foundation			
V13003F	University of Florida	85.UNK	24,935

VIETNAM EDUCATION FO Total - Scholarship Foundation	University of Florida		EXPENDITURES
	Cimeronly of Francisco	85.UNK	1,557 \$26,492
U. S. Institute of Peace			
111173	University of Florida	91.UNK	1,960
Total - U. S. Institute of Peace	Offiversity of Florida	51. 5 1	\$1,960
U. S. Department of Health and Human Services			φ1,555
000406190-009	University of South Florida	93.UNK	7,467
080R1GM59884A001A1	University of Florida	93.UNK	2
100282 100316	University of Florida	93.UNK 93.UNK	15,235
101129	University of Florida University of Florida	93.UNK 93.UNK	1,220 267
101134	University of Florida	93.UNK	527
102964	University of Florida	93.UNK	29,427
103725	University of Florida	93.UNK	520,408
103789	University of Florida	93.UNK	397,169
104098	University of Florida	93.UNK	236,650
104099	University of Florida	93.UNK	15,644
104100	University of Florida	93.UNK	20,699
104424	University of Florida	93.UNK	3,743
105294	University of Florida	93.UNK	412
105434	University of Florida	93.UNK	32,746
105562	University of Florida	93.UNK	402,906
105903	University of Florida	93.UNK	14,166
105945	University of Florida	93.UNK	2
105958	University of Florida	93.UNK	127,678
106296	University of Florida	93.UNK	4,158
106347	University of Florida	93.UNK	143,815
106359 107379	University of Florida University of Florida	93.UNK 93.UNK	30,431 75,518
107379	University of Florida	93.UNK	8,515
107385	University of Florida	93.UNK	1,859
107386	University of Florida	93.UNK	4,530
107448	University of Florida	93.UNK	7,200
107697	University of Florida	93.UNK	15,707
107878	University of Florida	93.UNK	37,724
108039	University of Florida	93.UNK	7,511
108180	University of Florida	93.UNK	18,803
108416	University of Florida	93.UNK	56,767
108417	University of Florida	93.UNK	15,351
108418	University of Florida	93.UNK	89,476
108419	University of Florida	93.UNK	33,086
108420	University of Florida	93.UNK	40,372
108421	University of Florida	93.UNK	6,699
108422	University of Florida	93.UNK	12,179
108423	University of Florida	93.UNK	504,572
108427	University of Florida	93.UNK	12,500
108438 108440	University of Florida	93.UNK	1,565 6,038
108919	University of Florida University of Florida	93.UNK 93.UNK	13,996
109031	University of Florida	93.UNK	5,176
109640	University of Florida	93.UNK	24,530
109907	University of Florida	93.UNK	309,800
109920	University of Florida	93.UNK	11,749
109960	University of Florida	93.UNK	8,235
110226	University of Florida	93.UNK	138,185
110327	University of Florida	93.UNK	1,834
110423	University of Florida	93.UNK	2,783
110436	University of Florida	93.UNK	4,570
110506	University of Florida	93.UNK	13,862
110507	University of Florida	93.UNK	4,381

FEDERAL AWARDING AGENCY / AWARD NUMBER	ADMINISTERING AGENCY	CFDA NUMBER	2013-2014 EXPENDITURES
110508	University of Florida	93.UNK	22,816
110509	University of Florida	93.UNK	1,175
110520	University of Florida	93.UNK	9,425
110521	University of Florida	93.UNK	1,305
110566	University of Florida	93.UNK	68,894
110567	University of Florida	93.UNK	6,112
110568	University of Florida	93.UNK	3,104
110603	University of Florida	93.UNK	46,955
110604	University of Florida	93.UNK	17,652
110609	University of Florida	93.UNK	1,546
110610	University of Florida	93.UNK	8,550
110716	University of Florida	93.UNK	14,263
110749	University of Florida	93.UNK	47,188
111253	University of Florida	93.UNK	13,851
111312	University of Florida	93.UNK	522
111416	University of Florida	93.UNK	8,447
111480	University of Florida	93.UNK	3,917
111722	University of Florida	93.UNK	4,745
112251 112700	University of Florida	93.UNK 93.UNK	1,946 39,959
112700	University of Florida	93.UNK	
112727	University of Florida	93.UNK	2,171 24,205
112729	University of Florida University of Florida	93.UNK	2,993
112731	University of Florida	93.UNK	1,963
113071	University of Florida	93.UNK	36,520
113140	University of Florida	93.UNK	9,004
113342	University of Florida	93.UNK	13,342
113632	University of Florida	93.UNK	3,622
113984	University of Florida	93.UNK	18,691
114007	University of Florida	93.UNK	40,609
114376	University of Florida	93.UNK	115,149
114403	University of Florida	93.UNK	8,149
114405	University of Florida	93.UNK	10,267
114406	University of Florida	93.UNK	2,782
114748	University of Florida	93.UNK	9,381
114828	University of Florida	93.UNK	747
114829	University of Florida	93.UNK	18,474
114830	University of Florida	93.UNK	3,057
114831	University of Florida	93.UNK	2,209
115109	University of Florida	93.UNK	900
115333	University of Florida	93.UNK	2,040
115461	University of Florida	93.UNK	19,057
115518	University of Florida	93.UNK	40,738
115803	University of Florida	93.UNK	63,144
115805	University of Florida	93.UNK	5,425
115806	University of Florida	93.UNK	2,202
115807	University of Florida	93.UNK	10,022
11IPA	University of Florida	93.UNK	6,795
12IPA (IP1205434)	University of Florida	93.UNK	88,403
156000524032680	Florida State University	93.UNK	13,695
156000524032681	Florida State University	93.UNK	13,693
1R15GM097693-01	Florida Atlantic University	93.UNK	93,265
1U01CA177711-01	Florida International University	93.UNK	86,833
20002011041272	University of Florida	93.UNK	319,184
52636	University of Florida	93.UNK	3,373
5F32AA016449-04	University of South Florida	93.UNK	571
6101-S038	University of Florida	93.UNK	702,686
62094	University of Florida	93.UNK	377
62350	University of Florida	93.UNK	2
65030	University of Florida	93.UNK	81,755
72579 75922	University of Florida	93.UNK	4,000
I JOLE	University of Florida	93.UNK	4,500

FEDERAL AWARDING AGENCY / AWARD NUMBER	ADMINISTERING AGENCY	CFDA NUMBER	2013-2014 EXPENDITURES
75936	University of Florida	93.UNK	1,391
76177	University of Florida	93.UNK	3,959
76332	University of Florida	93.UNK	15,762
81215	University of Florida	93.UNK	226,633
82550	University of Florida	93.UNK	259
85673	University of Florida	93.UNK	632,128
85960	University of Florida	93.UNK	14
89444	University of Florida	93.UNK	2,462
89653	University of Florida	93.UNK	7,480
9024	University of South Florida	93.UNK	6,833
9026	University of South Florida	93.UNK	65,208
9053	University of South Florida	93.UNK	41,819
9070	University of South Florida	93.UNK	18,260
9104	University of South Florida	93.UNK	3,680
91502 93572	University of Florida	93.UNK 93.UNK	29,450 46
93572 93576	University of Florida University of Florida	93.UNK 93.UNK	34,138
94557	-	93.UNK 93.UNK	133,038
94563	University of Florida	93.UNK 93.UNK	381
95618	University of Florida	93.UNK 93.UNK	156,805
97664	University of Florida University of Florida	93.UNK 93.UNK	19,339
98208	University of Florida	93.UNK 93.UNK	140,171
98342	University of Florida	93.UNK 93.UNK	32,691
98415	University of Florida	93.UNK	10,670
98743	University of Florida	93.UNK	677
98760	University of Florida	93.UNK	59,129
99683	University of Florida	93.UNK	1,377
99702	University of Florida	93.UNK	200,000
99934	University of Florida	93.UNK	57,017
A630E6	University of South Florida	93.UNK	134,457
A7D648	University of South Florida	93.UNK	12,000
A7EDC9	Florida State University	93.UNK	880
A81122	University of South Florida	93.UNK	187,022
A8E5E8	Florida State University	93.UNK	7,455
F31 DE023710	University of Florida	93.UNK	38,976
F31DE023492	University of Florida	93.UNK	31,504
HHSF223201000090C	University of Florida	93.UNK	203,113
HHSF223201010141A	University of Florida	93.UNK	112,835
HHSF223201310220C	University of Florida	93.UNK	145,307
HHSN2612010000731	University of Florida	93.UNK	29,813
HHSN261201100510P	University of Florida	93.UNK	117
HHSN263200800022C	University of South Florida	93.UNK	167,366
HHSN26620070023C	University of Florida	93.UNK	1,059,889
HHSN267200800019C	University of South Florida	93.UNK	19,087,832
HHSN267200800019C	University of Florida	93.UNK	582,609
HHSN2722001000043C	University of Florida	93.UNK	1,489,832
HHS-N-276-2011-00004-C	University of Central Florida	93.UNK	2,969
IPA - Juliet Pulliam	University of Florida	93.UNK	26,611
K08 AR064836	University of Florida	93.UNK	89,443
LD951	Florida State University	93.UNK	1,398
MED136	Florida State University	93.UNK	66,159
MED143	Florida State University	93.UNK	383,203
N01 HD0303345	University of Florida	93.UNK	68,211
N62044	University of Florida	93.UNK	4,837
PR6756254	Florida State University	93.UNK	226
Prime HHSP23320095624WC / Task No. HHSP23337001T	Florida International University	93.UNK	16,287
R01 CA172310	University of Florida	93.UNK	415,267
R01 DE012236	University of Florida	93.UNK	344,338
R01 EY024280	University of Florida	93.UNK	31,026
R01 GM099871	University of Florida	93.UNK	452,394
R21 DC013751	University of Florida	93.UNK	52,655

FEDERAL AWARDING AGENCY / AWARD NUMBER	ADMINISTERING AGENCY	CFDA NUMBER	2013-2014 EXPENDITURES
R36 HS022384	University of Florida	93.UNK	34,561
Sub 46-312-0212050, Prime HHSP23320095651WC	Florida International University	93.UNK	197,111
U01 FD004950	University of Florida	93.UNK	40,976
U01 HG007269	University of Florida	93.UNK	547,149
U60957-08072013	University of South Florida	93.UNK	20,262
U60957-08172013	University of South Florida	93.UNK	462,551
UF13148	University of South Florida	93.UNK	38,294
UL1TR000457	University of Central Florida	93.UNK	12,775
WFUHS 30215	University of South Florida	93.UNK	78,925
Total - U. S. Department of Health and Human Services	Chiversity of Count Florida	30.01410	\$34,287,664
J. S. Department of Homeland Security			
114631	University of Florida	97.UNK	19,484
115957	University of Florida	97.UNK	29,530
HSCG2713PDJC407	Florida State University	97.UNK	237
HSCG37-13P-DTF436	Florida State University	97.UNK	17,312
MOU	Florida Department of Law Enforcement	97.UNK	7,635
MOU 338399 SECRET SERVICE	Florida Department of Law Enforcement	97.UNK	2,369
MOU 373182 SECRET SERVICE	Florida Department of Law Enforcement	97.UNK	18,990
MOU I3PNFP501	Florida Department of Law Enforcement	97.UNK	88,019
MOU-TA169	Florida Department of Law Enforcement	97.UNK	2,036
UCFPTS001	University of Central Florida	97.UNK	12,791
Total - U. S. Department of Homeland Security			\$198,403
J. S. Agency for International Development			
101443	University of Florida	98.UNK	50,643
108179	University of Florida	98.UNK	4,315
109275	University of Florida	98.UNK	3,122
110329	University of Florida	98.UNK	596
110392	University of Florida	98.UNK	39,860
110998	University of Florida	98.UNK	30,879
111967	University of Florida	98.UNK	11,997
112284	University of Florida	98.UNK	2,314
112799	University of Florida	98.UNK	1,852
112800	University of Florida	98.UNK	2,604
1-330-0213559	Florida State University	98.UNK	271,348
81203	University of Florida	98.UNK	53,021
81883	University of Florida	98.UNK	153,171
94890	University of Florida	98.UNK	2,506
AID-114-I-13-00001/AID-114-to-14-00002	Florida International University	98.UNK	21,631
TCCC-USAID-GETF, WADA	Florida International University	98.UNK	228,512
Total - U. S. Agency for International Development			\$878,371
Other Federal Grants			
038413	Florida State University	99.UNK	211,830
115331	University of Florida	99.UNK	10,148
2012-12062700008	Florida State University	99.UNK	100,149
74321	University of Florida	99.UNK	11,271
7603F34138	University of Florida	99.UNK	1,149
89015	University of Florida	99.UNK	9,985
PC-12-8-073 Total - Other Federal Grants	Florida State University	99.UNK	10,119
Total Onler I edetal Oranto			\$354,651
Total Other Federal Awards			\$106,338,028



FEDERAL AWARDING AGENCY / AWARD NUMBER	ADMINISTERING AGENCY	CFDA NUMBER	2013-2014 EXPENDITURES
Office of National Drug Control Policy			
101159	University of Florida	07.UNK	2,910
102142	University of Florida	07.UNK	6,179
102200	University of Florida	07.UNK	6,689
102544	University of Florida	07.UNK	137,861
102651	<u> </u>	07.UNK 07.UNK	
	University of Florida		9,993
103117	University of Florida	07.UNK	5,833
103183	University of Florida	07.UNK	6,886
104242	University of Florida	07.UNK	22,365
104788	University of Florida	07.UNK	6,603
105742	University of Florida	07.UNK	1,550
105802	University of Florida	07.UNK	47,316
105855	University of Florida	07.UNK	35,000
105939	University of Florida	07.UNK	27,588
108311	University of Florida	07.UNK	24,536
110396	University of Florida	07.UNK	11,490
112215	University of Florida	07.UNK	3,973
112946	University of Florida	07.UNK	529
78336	University of Florida	07.UNK	15,526
89715	University of Florida	07.UNK	37,307
91768	<u> </u>		
	University of Florida	07.UNK	2,923
91780	University of Florida	07.UNK	12,292
92008	University of Florida	07.UNK	55,576
93742	University of Florida	07.UNK	46,377
95944	University of Florida	07.UNK	277
96567	University of Florida	07.UNK	45,397
98038	University of Florida	07.UNK	1,950
AV14017	University of Florida	07.UNK	14,149
NNK12EA79P/420043430	University of Florida	07.UNK	741
NNM13AA07G	University of Florida	07.UNK	66,570
NNM14AA01G	University of Florida	07.UNK	159,555
NNM14AA03G	University of Florida	07.UNK	33,050
NNX07AO15A	University of Florida	07.UNK	16,295
Total - Office of National Drug Control Policy		- -	\$865,286
Peace Corps			
PC128081	University of Central Florida	08.UNK	12,368
Total - Peace Corps	Chiveletty of Contrain Ionaa	-	
·		-	\$12,368
U. S. Department of Agriculture			
105690	University of Florida	10.001	13,864
114559	University of Florida	10.001	11,221
116464	University of Florida	10.001	1,039
41510-08905-08	Florida A & M University	10.001	37
5800208000068	University of Florida	10.001	170,327
5800208000102	University of Florida	10.001	73,324
5800208030001	University of Florida	10.001	7,934
5801230030499	University of Florida	10.001	41,481
5801230080447	University of Florida	10.001	8,569
5801275000366	University of Florida	10.001	9,339
	<u> </u>		
5801275000381	University of Florida	10.001	9,011
5801275090342	University of Florida	10.001	10,144
5803607080725	University of Florida	10.001	7,543
5803611020637	University of Florida	10.001	25,408
5805354010351	University of Florida	10.001	639
5805442030029	University of Florida	10.001	35,983
5806615020099	University of Florida	10.001	29,238
5806615020104	University of Florida	10.001	38,901
5806615030019	University of Florida	10.001	41,863
5806615040002	University of Florida	10.001	30,678
5806615090201	University of Florida	10.001	11,688
5806618000128	University of Florida	10.001	42,195
5806618010042	University of Florida	10.001	22,287
	University of Florida	10.001	14,209
	University Of Florida	10.001	14,209
5806618020090 5806618020006		10 001	4 4 C E
5806618020096	University of Florida	10.001	4,165
		10.001 10.001 10.001	4,165 129,842 70,291

EDERAL AWARDING AGENCY / WARD NUMBER	ADMINISTERING AGENCY	CFDA NUMBER	2013-2014 EXPENDITURE
5806618080118	University of Florida	10.001	56,690
5806629040018	University of Florida	10.001	1,255
5806631030006	University of Florida	10.001	9,240
5806635030170	University of Florida	10.001	66,701
58-6615-2-059	Florida A & M University	10.001	26,726
58-6631-3-003	Florida International University	10.001	50,386
5906606030001	University of Florida	10.001	2,499
5906615020063	University of Florida	10.001	
	*		6,529
66180220000034051S	University of Florida	10.001	9,160
97507	University of Florida	10.001	520,686
P11AT50514/P11AC91259	University of Central Florida	10.001	21,453
102924	University of Florida	10.025	7,093
105558	University of Florida	10.025	35,753
111685	University of Florida	10.025	41,284
113232	University of Florida	10.025	24,922
115580	University of Florida	10.025	1,188
11-8130-1503-CA	Florida A & M University	10.025	6,777
1208100015520CA	University of Florida	10.025	33,117
1208130000250CA	University of Florida	10.025	268
1208130001030CA	University of Florida	10.025	93,136
12081300010300A 1208130001040CA	University of Florida	10.025	20,135
1208130001040CA 1208130001480CA	University of Florida	10.025	70,099
	•		
1208130001580CA	University of Florida	10.025	12,207
1208130001590CA	University of Florida	10.025	29,901
1208130001800CA	University of Florida	10.025	47,973
12-8100-1539-CA	Florida A & M University	10.025	72,639
12-9612-1200CA	Florida A & M University	10.025	21,911
1307412009900CA	University of Florida	10.025	6,850
1308130001480CA	University of Florida	10.025	1,030
1308130001590CA	University of Florida	10.025	71,785
1308130001800CA	University of Florida	10.025	70,210
1308130003270CA	University of Florida	10.025	52,518
1308212009900CA	University of Florida	10.025	182,305
13-1001-0457-CA			
	Florida A & M University	10.025	323,419
13-1001-0785.CA	Florida A & M University	10.025	27,689
13-8130-0755-CA	Florida A & M University	10.025	63,160
13-8130-201-CA	Florida A & M University	10.025	19,878
13-9612-1200CA	Florida A & M University	10.025	55,846
99211	University of Florida	10.025	991
1207412008960CA	University of Florida	10.028	7,553
1208130001330CA	University of Florida	10.028	22,989
1307412009880CA	University of Florida	10.028	15,365
120250G01709	University of Florida	10.156	31,216
16848	Florida A & M University	10.169	17
100699	•		
	University of Florida	10.170	97,304
100820	University of Florida	10.170	74,726
100999	University of Florida	10.170	96,497
101059	University of Florida	10.170	92,289
103700	University of Florida	10.170	24,576
106085	University of Florida	10.170	26,974
106172	University of Florida	10.170	53,258
106173	University of Florida	10.170	5,617
106174	University of Florida	10.170	54,582
106175	University of Florida	10.170	44,079
106308	University of Florida	10.170	17,896
106337	University of Florida	10.170	27,532
	•		
106339	University of Florida	10.170	56,625
106965	University of Florida	10.170	47,997
106966	University of Florida	10.170	12,322
106967	University of Florida	10.170	19,25
106968	University of Florida	10.170	36,120
109348	University of Florida	10.170	25,87
111455	University of Florida	10.170	27,604
113019	University of Florida	10.170	40,198
113134	University of Florida	10.170	8,282
113142	University of Florida	10.170	17,009
113172	University of Florida	10.170	20,054
113173	University of Florida	10.170	340
	University of Florida	10.170	8,439

FEDERAL AWARDING AGENCY / AWARD NUMBER	ADMINISTERING AGENCY	CFDA NUMBER	2013-2014 EXPENDITURES
440400	l laiseanite of Florida	40.470	44.040
113182	University of Florida	10.170	14,819
113194	University of Florida	10.170	20,704
113195	University of Florida	10.170	3,170
113198	University of Florida	10.170	30,276
113202	University of Florida	10.170	1,582
113227	University of Florida	10.170	3,599
113246	University of Florida	10.170	45,829
113247	University of Florida	10.170	2,267
113260	University of Florida	10.170	6,399
113437	University of Florida	10.170	10,505
113438	University of Florida	10.170	2,565
114279	University of Florida	10.170	2,445
114280	University of Florida	10.170	3,285
114409	University of Florida	10.170	8,939
114411	University of Florida	10.170	1,240
	-		
1308130001560CA	University of Florida	10.170	14,924
87715	University of Florida	10.170	2,974
91263	University of Florida	10.170	45,326
93118	University of Florida	10.170	500
93218	University of Florida	10.170	86
93220	University of Florida	10.170	7,488
93913	University of Florida	10.170	4,194
93914	University of Florida	10.170	28,432
94003	University of Florida	10.170	15,813
94013	University of Florida	10.170	38,592
	,	10.170	
94062	University of Florida		16,502
94078	University of Florida	10.170	99,256
94129	University of Florida	10.170	38,265
94195	University of Florida	10.170	5,902
94249	University of Florida	10.170	22,698
96623	University of Florida	10.170	587
98800	University of Florida	10.170	5,043
98877	University of Florida	10.170	48,353
98930	University of Florida	10.170	2,549
98960	University of Florida	10.170	5,383
99082	University of Florida	10.170	56,250
99349	University of Florida	10.170	43,963
	· · · · · · · · · · · · · · · · · · ·		
99352	University of Florida	10.170	24,076
99357	University of Florida	10.170	15,888
99931	University of Florida	10.170	5,113
99932	University of Florida	10.170	1,215
FDACS Contract #020731	Florida International University	10.170	6,613
106958	University of Florida	10.200	44,897
107054	University of Florida	10.200	4,589
107106	University of Florida	10.200	28,289
113255	University of Florida	10.200	12,867
2010034135021010	University of Florida	10.200	39,714
2010034135021010	University of Florida	10.200	490
2010034135021050	University of Florida	10.200	16,671
	· · · · · · · · · · · · · · · · · · ·		
2010034135021080	University of Florida	10.200	16,779
2010034135021090	University of Florida	10.200	37,884
2010034135021100	University of Florida	10.200	113,758
2010034135021110	University of Florida	10.200	19,606
2010034135021150	University of Florida	10.200	23,843
2010034135021170	University of Florida	10.200	3,582
2010034135021250	University of Florida	10.200	4,196
2010034381021380	University of Florida	10.200	25,560
2010034425021760	University of Florida	10.200	5,471
2010034423021700	University of Florida	10.200	17,904
	•		
2010-38890-20734	Florida State University	10.200	41,499
2011034383030500	University of Florida	10.200	38,213
2011037610031170	University of Florida	10.200	4,535
2012034383019740	University of Florida	10.200	1,020,898
2013034383021090	University of Florida	10.200	984,486
33100-08905-09	Florida A & M University	10.200	461
91687	University of Florida	10.200	10,043
92929	University of Florida	10.200	774
	· · · · · · · · · · · · · · · · · · ·		
93273	University of Florida	10.200	1,485
93315	University of Florida	10.200	3,538

FEDERAL AWARDING AGENCY / AWARD NUMBER	ADMINISTERING AGENCY	CFDA NUMBER	2013-2014 EXPENDITURES
P#0087665 /SUB# UF10158	Florida Atlantic University	10.200	9,627
PO1300213233	Florida A & M University	10.200	9,062
2012-32100-08905	Florida A & M University	10.202	18,550
2013-32100-08905	Florida A & M University	10.202	45,774
McintireStennis	University of Florida	10.202	686,847
Hatch	University of Florida	10.203	3,525,289
2011-45100-08905	Florida A & M University	10.205	3,052
2012-31000-08905	Florida A & M University	10.205	8,394
2013-33100-08905	Florida A & M University	10.205 10.205	965,214 1,079,387
2014-33-100-08905 33100-08905-08	Florida A & M University Florida A & M University	10.205	1,079,367
13-PA-11080500-026	Florida State University	10.206	10,915
2008035100019240	University of Florida	10.206	19,881
2008035302004670	University of Florida	10.206	1,742
2008035319004590	University of Florida	10.206	1,125
2009055618005070	University of Florida	10.206	77,883
2009-35102-05043	University of South Florida	10.206	28,402
2009-35503-05185	Florida State University	10.206	3,929
36374	University of Florida	10.206	154
Animal	University of Florida	10.207	44,024
2011-38420-20053	Florida International University	10.210	83,359
2012038420030220	University of Florida	10.210	51,482
2013038420020530	University of Florida	10.210	43,769
2013-38420-20499	Florida International University	10.210	31,455
UF13049	Florida A & M University	10.210	19,008
105083	University of Florida	10.212	993
112929	University of Florida	10.212	13,329
102064 104370	University of Florida University of Florida	10.215 10.215	3,742 2,078
110399	University of Florida	10.215	3,105
114298	University of Florida	10.215	3,436
115422	University of Florida	10.215	719
88849	University of Florida	10.215	112,283
96759	University of Florida	10.215	3,768
97929	University of Florida	10.215	7,367
99814	University of Florida	10.215	216
11-8130-0755-CA	Florida A & M University	10.216	11,362
2008-38820-04801	Florida A & M University	10.216	3,655
2010-38820-21583	Florida A & M University	10.216	104,940
2010-38821-21473	Florida A & M University	10.216	30,309
2010-38821-21482	Florida A & M University	10.216	76,859
2010-38821-21520	Florida A & M University	10.216	38,689
2010-38821-21546	Florida A & M University	10.216	21,918
2010-38821-21559	Florida A & M University	10.216	69,208
2010-38821-21560 2010-38821-21562	Florida A & M University Florida A & M University	10.216 10.216	47,027 112,457
2010-38821-21563	Florida A & M University	10.216	30,066
2011-38821-30896	Florida A & M University	10.216	66,024
2011-38821-30897	Florida A & M University	10.216	65,591
2011-38821-30925	Florida A & M University	10.216	110,267
2012-38814-20149	Florida A & M University	10.216	37,088
2012-38821-19980	Florida A & M University	10.216	103,681
36-22091-287	Florida A & M University	10.216	11,865
2011038411030570	University of Florida	10.217	219,439
2013-67013-21108	Florida A & M University	10.217	2,294
2009-38413-05236	Florida International University	10.220	45,220
2011-38413-30118	Florida International University	10.220	19,498
2010-38422-21261	Florida International University	10.223	40,176
2011-38422-30804	Florida International University	10.223	764,109
111261	University of Florida	10.250	33,394
58030000100038 58 3000 3 0063	University of Florida	10.250	18,017
58-3000-2-0062 58-6000-2-0106	Florida A & M University Florida A & M University	10.250 10.250	16 6,580
107601	University of Florida	10.253	21,301
12-8130-0201-CA	Florida A & M University	10.290	31,645
103660	University of Florida	10.303	16,293
108802	University of Florida	10.303	12,913
108803	University of Florida	10.303	27,827
109905	University of Florida	10.303	27,639
	,		

EDERAL AWARDING AGENCY / WARD NUMBER	ADMINISTERING AGENCY	CFDA NUMBER	2013-2014 EXPENDITURES
114052	University of Florida	10.303	685
115399	University of Florida	10.303	2,109
115956	University of Florida	10.303	27
2010051100021650	University of Florida	10.303	59,778
2010051102021650	University of Florida	10.303	41,659
2010051106021860	University of Florida	10.303	216,671
20100511100021000	University of Florida	10.303	180,216
2011051110221090	University of Florida	10.303	38,978
	· · · · · · · · · · · · · · · · · · ·		
2011051130031140	University of Florida	10.303	76,177
2011051130031170	University of Florida	10.303	70,004
2013051106021230	University of Florida	10.303	16,005
2013051130021480	University of Florida	10.303	37,484
34671	University of Florida	10.303	30,280
87427	University of Florida	10.303	15,909
90033	University of Florida	10.303	30,266
90260	University of Florida	10.303	1,211
92826	University of Florida	10.303	48,899
UF10193	Florida A & M University	10.303	2,830
UF10215	Florida A & M University	10.303	30,101
2008051160004420	University of Florida	10.305	25
2010051160021030	University of Florida	10.305	24,461
05871	· · · · · · · · · · · · · · · · · · ·		
	University of Florida	10.307	6,388
98833	University of Florida	10.307	39,919
98834	University of Florida	10.307	4,588
100753	University of Florida	10.309	58,237
102930	University of Florida	10.309	53,689
10801960219846	University of Florida	10.309	8,687
112493	University of Florida	10.309	49,819
2009051181005910	University of Florida	10.309	234,430
2009051181006020	University of Florida	10.309	598,595
2010051181021110	University of Florida	10.309	800,274
2011051181030660	University of Florida	10.309	385,076
2011-51181-30635	Florida A & M University	10.309	10,326
	University of Florida	10.309	164,087
84482	· · · · · · · · · · · · · · · · · · ·		
87485	University of Florida	10.309	54,987
89721	University of Florida	10.309	11,684
89722	University of Florida	10.309	31,263
89723	University of Florida	10.309	6,011
89724	University of Florida	10.309	17,044
89725	University of Florida	10.309	34,867
90433	University of Florida	10.309	36,756
92048	University of Florida	10.309	26,471
92049	University of Florida	10.309	59,946
92446	University of Florida	10.309	56,740
97106	University of Florida	10.309	73,872
	· · · · · · · · · · · · · · · · · · ·		
97115	University of Florida	10.309	41,458
98869	University of Florida	10.309	175,620
98871	University of Florida	10.309	124,735
99322	University of Florida	10.309	19,414
9323	University of Florida	10.309	14,603
99452	University of Florida	10.309	9,780
99453	University of Florida	10.309	17,565
99454	University of Florida	10.309	99
	•		
RC2990380/3503818	University of Florida	10.309	16,098
101177	University of Florida	10.310	12,589
102915	University of Florida	10.310	27,849
102916	University of Florida	10.310	29,094
104538	University of Florida	10.310	125,694
107481	University of Florida	10.310	59,382
107741	University of Florida	10.310	14,436
108612	University of Florida	10.310	55,459
	-		
110140	University of Florida	10.310	19,073
110141	University of Florida	10.310	3,792
12631	University of Florida	10.310	5,148
2009065107005810	University of Florida	10.310	18,630
2009065504005690	University of Florida	10.310	7,991
2009-65503-05797	Florida State University	10.310	56,711
2010065206021720	University of Florida	10.310	14,925
2010085117020550			
ZUTUU85TT/020550	University of Florida	10.310	864

EDERAL AWARDING AGENCY /	ADMINISTERING AGENCY	CFDA NUMBER	2013-2014 EXPENDITURES
WARD NUMBER	AGENCY	NUMBER	EXPENDITURES
2010085117020560	University of Florida	10.310	46,299
2010085122020620	University of Florida	10.310	128,152
2010085605020530	University of Florida	10.310	244,306
2010-65108-20582	Florida State University	10.310	20,789
2011067003030210	University of Florida	10.310	1,089,346
2011067012030670	University of Florida	10.310	6,493
2011067013030030	University of Florida	10.310	139,694
2011067013030080	University of Florida	10.310	171,890
2011067013030110	University of Florida	10.310	103,312
2011067015030680	University of Florida	10.310	599,471
2011067017030120	University of Florida	10.310	151,142
2011067019021110	University of Florida	10.310	105,268
2011067023030080	University of Florida	10.310	84,266
2011068002030180	University of Florida	10.310	3,341,006
2011-67003-30210	Florida State University	10.310	287,171
2011-67017-20079	Florida State University	10.310	93,103
2012004027	University of Florida	10.310	160,450
2012067009019590	University of Florida	10.310	38,502
2012067009020090	University of Florida	10.310	91,541
2013067009021200	University of Florida	10.310	58,791
2013067013021100	University of Florida	10.310	12,614
2013067013021150	University of Florida	10.310	31,866
2013067015021180	University of Florida	10.310	188,012
2013067021021070	University of Florida	10.310	70,379
20136702120934	University of Central Florida	10.310	44,709
2014067021021590	University of Florida	10.310	43,640
2014-67004-21777	Florida International University	10.310	14,497
2014-67013-21579	Florida State University	10.310	39,891
3077	Florida A & M University	10.310	848
88496	University of Florida	10.310	3,126
89626	University of Florida	10.310	120,283
92605	University of Florida	10.310	44,284
95869	University of Florida	10.310	32,761
99021	University of Florida	10.310	7,421
UF11111	Florida State University	10.310	43,761
UF11113	Florida A & M University	10.310	8,178
2011010006030350	University of Florida	10.312	1,075,632
104130	University of Florida	10.320	39,379
113210	University of Florida	10.326	842
00IE0531001009	University of Florida	10.456	64,953
112502	University of Florida	10.500	19,114
2008-45200-04421	Florida A & M University	10.500	89,325
2009-41520-05565	Florida A & M University	10.500	132,743
2010034135021170	University of Florida		,
	University of Florida	10.500	3,499
2010041480021240	,	10.500	19,131
2010-41534-21780	Florida A & M University	10.500	19,997
2011041480030550	University of Florida	10.500	49,661
2011-45100-08905	Florida A & M University	10.500	1,453
2012041480020110	University of Florida	10.500	102,132
2012-45100-08905	Florida A & M University	10.500	4,580
2012-46000-08905	Florida A & M University	10.500	5,015
2013038420020970	University of Florida	10.500	35,268
2013041480021000	University of Florida	10.500	73,528
2013-41534-21505	Florida A & M University	10.500	38,526
2013-45100-08905	Florida A & M University	10.500	506,600
2013-46401-21476	Florida A & M University	10.500	18,145
2014-45100-08905	Florida A & M University	10.500	1,117,278
97311	University of Florida	10.500	61
090CA0113301340151	University of Florida	10.652	4,523
100CA0113301500126	University of Florida	10.652	24,425
110CA0113301500056	University of Florida	10.652	15,644
110DG0113301230147	University of Florida	10.652	2,577
11-DG-11330140-146	Florida A & M University	10.652	69,045
12-DG-11330140-094	Florida A & M University	10.652	98,129
130CA0113301440041	University of Florida	10.652	3,316
13-CA-11330140-124	Florida A & M University	10.652	18,722
13-DG-11330140-118	Florida A & M University	10.652	75,611
018438	Florida State University	10.664	55,119
			,

	AGENCY	NUMBER	EXPENDITURES
09104	University of Florida	10.664	47,779
12373	University of Florida	10.664	28,286
MOA FDACS Contract#020360	Florida International University	10.664	7,883
02659	University of Florida	10.675	36,612
10DG0110831500012	University of Florida	10.680	63
10DG0110831500022	University of Florida	10.680	173
20CA0114200040042	University of Florida	10.680	18,243
30DG0110831500004	University of Florida	10.680	253
	•		
40DG0110831500018	University of Florida	10.680	2,443
000130596002052	University of Florida	10.769	32,700
04258	University of Florida	10.777	11,565
58-3148-2-219	Florida International University	10.777	7,139
88074820110532	University of Florida	10.903	119,393
00780	University of Florida	10.912	9,465
903A75013083	University of Florida	10.912	22,853
5803AEU010008	University of Florida	10.950	6,953
07680 PO L12-4500062819	Florida International University	10.961	39,647
AGR#58-3148-0-168 CFDA 10.961	Florida Atlantic University	10.961	13,329
9-PA-11080500-001	Florida State University	10.999	1,289
0-PA-11080500-031	Florida State University	10.999	100,910
1-JV-11242309-093	Florida State University	10.999	35,400
	•		
080CS0110805000006	University of Florida	10.UNK	2,141
00CA0113301500092	University of Florida	10.UNK	32,045
00CA0113301500101	University of Florida	10.UNK	6,860
03702	University of Florida	10.UNK	41,611
03708	University of Florida	10.UNK	3,409
05215	University of Florida	10.UNK	44,091
05472	University of Florida	10.UNK	99,782
06319	University of Florida	10.UNK	26,716
06434	University of Florida	10.UNK	53,726
07713	University of Florida	10.UNK	29,051
08245	University of Florida	10.UNK	57,790
08907	University of Florida	10.UNK	19,500
	•		
09848	University of Florida	10.UNK	47,619
10039	University of Florida	10.UNK	4,187
10CA0113301260120	University of Florida	10.UNK	40,471
10CA0113301290092	University of Florida	10.UNK	42,256
10JV0112423060059	University of Florida	10.UNK	153,152
11040	University of Florida	10.UNK	2,783
11199	University of Florida	10.UNK	7,723
13735	University of Florida	10.UNK	22,426
13856	University of Florida	10.UNK	16,404
14028	University of Florida	10.UNK	10,650
15102	University of Florida	10.UNK	390
2 8130 0156 CA	University of Florida	10.UNK	9,241
	•		
204-001	University of North Florida	10.UNK	4,241
208130000340CA	University of Florida	10.UNK	74,676
208130000480CA	University of Florida	10.UNK	5,896
208130001210CA	University of Florida	10.UNK	22,926
208130002200CA	University of Florida	10.UNK	12,470
208130012460CA	University of Florida	10.UNK	30,949
307412008960CA	University of Florida	10.UNK	47,734
308130001130CA	University of Florida	10.UNK	21,828
308130001210CA	University of Florida	10.UNK	11,717
	•		,
308130012460CA	University of Florida	10.UNK	53,262
30CA0113301340091	University of Florida	10.UNK	6,386
30CA0113301440063	University of Florida	10.UNK	6,119
30CA0113301440070	University of Florida	10.UNK	79,729
30CS0110805000025	University of Florida	10.UNK	45,172
30CS0113301340024	University of Florida	10.UNK	7,393
4DG11083150002	University of Florida	10.UNK	12,834
2010027/E10RXYEAR1	University of Florida	10.UNK	108,631
2012051102020180	University of Florida	10.UNK	119,333
2012067012019700	University of Florida	10.UNK	43,409
2013067011021100	University of Florida	10.UNK	4,039
5801275020369	University of Florida	10.UNK	1,090
5801275020370	University of Florida	10.UNK	8,565
8803607030990	University of Florida	10.UNK	7,709
8806607030007	University of Florida	10.UNK	16,468

FEDERAL AWARDING AGENCY / AWARD NUMBER	ADMINISTERING AGENCY	CFDA NUMBER	2013-2014 EXPENDITURES
5806618030031	University of Florida	10.UNK	22,273
5806618040021	University of Florida	10.UNK	20,000
5906618030001	University of Florida	10.UNK	8,731
5906618030004	University of Florida	10.UNK	8,134
5906659020004	University of Florida	10.UNK	39,834
7242090704P	University of Florida	10.UNK	25
94262	University of Florida	10.UNK	35,777
95320	University of Florida	10.UNK	2,886
98982	University of Florida	10.UNK	12,757
Award Letter/Grad Assitanceship to E Warschefsky	Florida International University	10.UNK	24,973
Total - U. S. Department of Agriculture			\$34,754,560
U. S. Department of Commerce	University of Courth Florida	11.010	10.164
01200006	University of South Florida	11.012 11.012	18,164
100455	University of Florida		14,194
100S.11(033)USF.ML.O	University of South Florida	11.012	19,709
100S.11(033)USF-HFR	University of South Florida	11.012	100,276
100S.11(033)USF-MOOR	University of South Florida	11.012	162,129
110769 IOOS.11(033)USF.BW.O	University of Florida University of South Florida	11.012 11.012	102,736
,	University of South Florida	11.012	2,521
IOOS.11(033)USF.CM.O PO 4045 (CA 12-08)	University of South Florida	11.012	10,084 72,806
S120011	Florida State University	11.012	36,099
04-06-06659	Florida State University	11.303	92,821
4066006670	University of Florida	11.303	128,542
04-79-06583	University of Central Florida	11.307	330,993
04-79-06703	University of South Florida	11.307	630,311
99245	University of Florida	11.307	48,130
USM-GR04905-01	Florida Atlantic University	11.400	4,951
00113890 / UFDSP00010152 / R/C-S-56	Florida International University	11.417	2,160
115785	University of Florida	11.417	2,606
99061	University of Florida	11.417	43,186
FSG# PD/12-20-FIU; UF# 00086845; UF Subk # UF	Florida International University	11.417	518
FSG#PD/12-21-FIU; UF#00086845; UF Sub #UF123	Florida International University	11.417	2,000
NA10OAR4170079	New College of Florida	11.417	5,497
NA10OAR4170079	University of Florida	11.417	457,696
NA10OAR4170079/UCF #16207082	University of North Florida	11.417	1,591
NA14OAR4170108	University of Florida	11.417	3,390
PD-03-8	Florida Atlantic University	11.417	7,798
Proj: 00113890/Sub:UFDSP00010154;FSG:R/LR-B-	Florida International University	11.417	11,965
R/L4-B-66-H	University of South Florida	11.417	35,083
R/LR-A51-FAU:00110866:UF13252	Florida Atlantic University	11.417	10,295
S140020	Florida State University	11.417	11,393
SUB UFDSP00010177 / PD14-15	Florida Atlantic University	11.417	9,544
SUBCONTRACT NO: UF 10211	Florida Atlantic University	11.417	32,376
SUBCONTRACT UFDSP00010156	Florida Atlantic University	11.417	3,770
SUBCONTRACT: UF13256/PD-12-26	Florida Atlantic University	11.417	9,991
UCF# 16207082-2	University of North Florida	11.417	11,781
UF12045	University of Central Florida	11.417	106,324
UF12046	University of Central Florida	11.417	32,999
UF12047-R/C-E-56	University of South Florida	11.417	46,497
UF12301	Florida State University	11.417	2,271
UF13110: FSG E/ST-53: 00109530	Florida Atlantic University	11.417	39,400
100042	University of Florida	11.419	46,393
100044	University of Florida	11.419	35,780
103649	University of Florida	11.419	11,190
108170	University of Florida	11.419	9,187
98087	University of Florida	11.419	78,466
Agreement No. 3-2011	Florida International University	11.419	24,448
C0613	Florida State University	11.419	28,578
RM093	Florida Gulf Coast University	11.419	40,980
NA10NOS4200021	Florida State University	11.420	36
NA11NOS4200083	Florida State University	11.420	60
NA12NOS4200087	University of Florida	11.420	17,223
Prime: NA10NOS4260221 / NSU Acct # 331247	Florida International University	11.426	216
S100078	University of North Florida	11.427	4,010
S100079	Florida State University	11.427	814
RR100-521/4785126	Florida State University	11.430	3,219
NA09OAR4310067	University of South Florida	11.431	88,904

EDERAL AWARDING AGENCY / WARD NUMBER	ADMINISTERING AGENCY	CFDA NUMBER	2013-2014 EXPENDITURE
NA10OAR4310168	Florida State University	11.431	91,116
NA10OAR4310171	University of Florida	11.431	241
IA100AR4310173	Florida International University	11.431	57,698
IA100AR4310215	University of Florida	11.431	704,638
IA11OAR4310105	University of Florida	11.431	206,883
IA11OAR4310110	University of Florida	11.431	37,772
	•		
IA11OAR4310169	Florida State University	11.431	73,869
IA11OAR4310193	Florida International University	11.431	40,064
IA11OAR4310198	Florida State University	11.431	44,635
IA12OAR4310056	Florida Atlantic University	11.431	55,274
IA12OAR4310078	Florida State University	11.431	58,964
IA12OAR4310130	University of Florida	11.431	63,404
ubAward NoS12-0028	Florida International University	11.431	44,230
ubAward#S130013	Florida International University	11.431	9,488
JF10291	Florida State University	11.431	314,319
JF11181	Florida State University	11.431	45,98
IF-EIES-1100032-FSU	Florida State University	11.431	155,473
09111	University of Florida	11.432	23,214
91001-363405-03	Florida State University	11.432	736,659
	<u> </u>	11.432	
00001235-01	University of Central Florida		22,46
A090AR4320073	Florida Atlantic University	11.432	468,870
A09OAR4320073 AMEND #12	Florida Atlantic University	11.432	47,26
12-0002 / PO# P167918, Prime NA10OAR4320143	Florida International University	11.432	44
12-004; PO#P168133	Florida International University	11.432	13,31
13-0002 PO # AB82800	Florida International University	11.432	32,79
13-0003; PO#AB82809	Florida International University	11.432	36
13-0006/P.O.AB82924	University of South Florida	11.432	285,686
13-0007	University of South Florida	11.432	111,17
13-0008/PO AB83110	University of South Florida	11.432	50,15
13-0017/PO# AB95273	Florida International University	11.432	946,89
14-0007	University of South Florida	11.432	76,20
14-0008	•	11.432	
	University of South Florida		3,31
Sub Award No. S12-0005	Florida International University	11.432	92,86
SM-GR04445-002	University of South Florida	11.432	50,46
4-03	University of South Florida	11.433	1,78
9997	University of Florida	11.433	20,63
IA09NMF4330147	University of Florida	11.433	65
A10NMF4330106	University of Florida	11.433	85,22
A10NMF4330113	University of South Florida	11.433	22,17
A10NMF4330123	Florida State University	11.433	7,57
A11NMF4330123	Florida State University	11.433	80,04
A12NMF4330086	University of Florida	11.433	97,31
A12NMF4330089	University of Florida	11.433	65,53
A12NMF4330099	•	11.433	
	University of Florida		36,74
A13NMF4330170	University of Florida	11.433	50,70
01512	University of South Florida	11.433	13,24
140021	Florida State University	11.433	10,37
9563	University of Florida	11.435	178,14
7R48719/NA08NMF4390474	University of North Florida	11.439	1
A12NMF4390156	University of Florida	11.439	85,70
A10NES4400001	Florida State University	11.440	40,59
A10NES4400008	Florida State University	11.440	70,77
592	Florida State University	11.452	23,31
I-10-120000/0	University of South Florida	11.452	8,62
OMA 121130-00	University of Central Florida	11.454	70
A12NMF4540080	University of North Florida		
	•	11.454	71,26
A12NMF4540081	University of South Florida	11.454	159,37
A11NMF4720284	University of South Florida	11.455	146,10
A13OAR4590185	Florida State University	11.459	70,06
06057	University of Florida	11.463	56,17
3766	University of Florida	11.463	27,44
E-133F-12-SE-2143	University of North Florida	11.463	6,14
A12NMF4630051	University of South Florida	11.463	36,25
A12NMF4630070	University of Florida	11.463	42,81
	•		
A13NMF4630049	Florida A & M University	11.463	25
12-98098	University of South Florida	11.467	52
NA09NWS4680018	Florida International University	11.468	30,18
A12NWS4680006	Florida State University	11.468	142,76
		11.468	86,01

FEDERAL AWARDING AGENCY / AWARD NUMBER	ADMINISTERING AGENCY	CFDA NUMBER	2013-2014 EXPENDITURES
10088	Florida State University	11.472	118,811
13006	University of Central Florida	11.472	11,591
Contract 13-85-04	Florida International University	11.472	34,559
FWC 11009	University of South Florida	11.472	62,518
NA11NMF4720151	University of South Florida	11.472	5,822
NPRB Project 1229	Florida International University	11.472	51,130
Project #596, subcontract VAQF 596-SC-04	Florida International University	11.472	5,646
102944	University of Florida	11.473	10,413
92088	University of Florida	11.473	5,975
99-S120305	University of South Florida	11.473	1,495
RM115	Florida State University	11.473	66
16206031-2	Florida State University	11.478	43,324
84485	University of Florida	11.478	728
91140	University of Florida	11.478	25,302
96951	University of Florida	11.478	11,441
NA09NOS4780186	Florida State University	11.478	13,903
NA09NOS4780228	Florida International University	11.478	25,321
NA10NOS4780146	University of Central Florida	11.478	352,347
NA11NOS4780028	Florida Gulf Coast University	11.478	152,442
NA11NOS4780031	Florida Atlantic University	11.478	62,905
S120010	Florida State University	11.478	45,821
SUBAWARD # S120012	Florida Atlantic University	11.478	47,914
RM 147	Florida Gulf Coast University	11.482	262,667
110901	University of Florida	11.609	76,699
60NANB12H016N	University of Central Florida	11.609	125,932
70NANB12H022	University of Florida	11.609	26,433
70NANB12H218	University of Florida	11.609	20,479
70NANB13H094	Florida A & M University	11.609	2,836
70NANB14H165	University of Florida	11.609	5,500
069000524033793	Florida State University	11.UNK	67,225
104062	University of Florida	11.UNK	230
107440	University of Florida	11.UNK	15,866
89592	University of Florida	11.UNK	30,327
AB133F07SE4107	University of Florida	11.UNK	30
Agreement# 5700-FIU; NOAA # AB133C-11-CQ-005	Florida International University	11.UNK	214,448
EA0133F0130SE00892	University of Florida	11.UNK	83,045
GA133F09SE2328	University of Florida	11.UNK	7
GF133F09SE3276	University of Florida	11.UNK	9
WC133-10-CN-0100	Florida International University	11.UNK	261,939
WC133F0110SE03008	University of Florida	11.UNK	11,540
WC133F04SE1183	University of Florida	11.UNK	14
WC133F07SE2280	University of Florida	11.UNK	78
WC-133F-12-SE-2310	Florida State University	11.UNK	453
WC-133F-13-SE-1547	Florida State University	11.UNK	5,477
WC-133F-13-SE-1696	Florida State University	11.UNK	51,339
WC133F13SE1889	University of Central Florida	11.UNK	67,150
Total - U. S. Department of Commerce		-	\$12,214,762
U. S. Department of Defense SP4800-12-2-1207	University of West Florida	12.002	17,735
SP4800-13-2-1307 SP4800-13-2-1307	University of West Florida	12.002	159,957
W912HZ-11-C-0031	University of West Horida	12.101	67,656
09-92 2007-140	University of South Florida	12.300	22,421
100315	University of Florida	12.300	53,001
101387	University of Florida	12.300	110,741
10-237	University of Central Florida	12.300	28,850
10-267	University of South Florida	12.300	38,556
102860	University of Florida	12.300	14,403
104971	University of Florida	12.300	64,318
108755	University of Florida	12.300	40,677
111537	•	12.300	
	University of Florida		265,178
110NR1067 217000524031078	University of Central Florida	12.300	120,664
217000524031978	Florida State University	12.300	225,887
3002912500 6038303447050A	Florida State University	12.300	72,005 44,403
6028293447059A	University of Central Florida	12.300	44,403
66575 73468	University of Florida	12.300	3
73468	University of Florida	12.300	288
80432 90477	University of Florida	12.300 12.300	18,896
3U+1 /	University of Florida	12.300	18,813

EDERAL AWARDING AGENCY / WARD NUMBER	ADMINISTERING AGENCY	CFDA NUMBER	2013-2014 EXPENDITURES
AGR-13-60	Florida Atlantic University	12.300	14,840
DAAD19-03-D-003	Florida A & M University	12.300	179,439
FA87500110100245	University of Florida	12.300	43,012
FA8750-11-2-0089	Florida Atlantic University	12.300	166,793
N000014141248	University of Central Florida	12.300	75,426
N00014141248 N000140100100165	University of Florida	12.300	28,902
	· · · · · · · · · · · · · · · · · · ·		
N000140100100375	University of Florida	12.300	74,325
N000140100100579	University of Florida	12.300	5,585
N000140100100749	University of Florida	12.300	41,247
N000140100100805	University of Florida	12.300	50,389
N000140100100832	University of Florida	12.300	10,537
N000140100100909	University of Florida	12.300	5,414
N000140110100068	University of Florida	12.300	114,574
N000140110100245	University of Florida	12.300	344,670
N000140110100269	University of Florida	12.300	1,062
N000140110100279	University of Florida	12.300	106,230
N000140110100544	University of Florida	12.300	6,852
N000140110100633	University of Florida	12.300	118,741
N000140110100717	University of Florida	12.300	72,969
N000140120100381	University of Florida	12.300	107,573
N000140120100540	University of Florida	12.300	67,385
N000140120100862	University of Florida	12.300	2,719
N000140120100002	University of Florida	12.300	38,415
	University of Florida		
N000140130100012	,	12.300	91,137
N000140130100036	University of Florida	12.300	185,702
N000140130100066	University of Florida	12.300	280,775
N000140130100151	University of Florida	12.300	73,195
N000140130100325	University of Florida	12.300	82,953
N000140130100443	University of Florida	12.300	239,855
N000140130100583	University of Florida	12.300	46,782
N000140130100620	University of Florida	12.300	31,008
N000140130100659	University of Florida	12.300	328,356
N000140140100283	University of Florida	12.300	14,438
N000140140100445	University of Florida	12.300	14,343
N00014-04-1-0405	University of South Florida	12.300	823
N000140610446	University of Central Florida	12.300	4,846
N00014-07-1-0890	University of South Florida	12.300	1,798
N00014-08-1-0080	Florida State University	12.300	4,438,490
N00014-08-1-0177	Florida State University	12.300	52,499
N00014-08-1-0477	Florida International University	12.300	26
	•		
N000140811246	University of Central Florida	12.300	4,255
N00014-09-1-0159	Florida Atlantic University	12.300	15,047
100014-09-1-0192	Florida State University	12.300	152,775
100014-09-1-0549	Florida Atlantic University	12.300	868
N00014-09-1-0587	Florida State University	12.300	424,172
100014-09-1-1008	University of South Florida	12.300	29,721
100014-09-1-1097	Florida State University	12.300	549,964
100014-10-1-0272	Florida International University	12.300	190,726
N00014-10-1-0472	Florida Atlantic University	12.300	256,007
100014-10-1-0668	University of South Florida	12.300	618
N000141010835	University of Central Florida	12.300	8,293
100014-10-1-0854	University of South Florida	12.300	66,116
N00014-10-1-0910	Florida Atlantic University	12.300	97,528
N00014-10-1-0927	Florida Gulf Coast University	12.300	152,337
N00014-10-1-0939	Florida Atlantic University	12.300	40,899
N00014-10-1-0939	•		336,198
	Florida State University	12.300	
100014-10-1-0984	Florida State University	12.300	273,588
N00014-11-1-0274	Florida State University	12.300	48,596
V00014-11-1-0423	Florida Atlantic University	12.300	10,988
N000141110706	University of Central Florida	12.300	42,908
100014-11-1-0926	Florida Atlantic University	12.300	270,184
N00014-11-1-0926 MOD 3	Florida Atlantic University	12.300	1,910
N000141110934	University of Central Florida	12.300	73,428
N00014-11-1-0944	Florida International University	12.300	160,390
N0001417170344 N000141210052	University of Central Florida	12.300	528,308
N00014-12-1-0083	Florida Atlantic University	12.300	92,417
	•		
N00014-12-1-0127	University of North Florida	12.300	88,919
N000141210162	University of Central Florida	12.300	93,848
N00014-12-1-0332	Florida International University	12.300	118,957

EDERAL AWARDING AGENCY / WARD NUMBER	ADMINISTERING AGENCY	CFDA NUMBER	2013-2014 EXPENDITURES
WARD NOMBER	AGENCI	NOMBER	EXPENDITORES
N00014-12-1-0373	Florida Atlantic University	12.300	49,690
N00014-12-1-0501	Florida State University	12.300	86,952
N00014-12-1-0502	Florida Atlantic University	12.300	116,687
N00014-12-1-0544	Florida State University	12.300	96,965
N00014-12-1-0615	Florida State University	12.300	24,447
N00014-12-1-0801	University of South Florida	12.300	106,517
N000141210816	University of Central Florida	12.300	99,124
N00014-12-1-0843	Florida State University	12.300	160,354
N00014-12-1-0921	Florida Atlantic University	12.300	65,430
N000141211003	University of Central Florida	12.300	117,898
N0001412C0216	University of Central Florida	12.300	336,416
N00014-13-01-0513	Florida Atlantic University	12.300	44,395
N00014-13-1-0062	University of South Florida	12.300	309,786
N000141310096	University of Central Florida	12.300	278,277
N00014-13-1-021	New College of Florida	12.300	23,621
N00014-13-1-0221	Florida State University	12.300	158,325
N00014-13-1-0405	University of South Florida	12.300	370,247
N000141310422	University of Central Florida	12.300	144,874
N00014-13-1-0533	Florida Atlantic University	12.300	46,357
N000141310538	University of Central Florida	12.300	115,955
N000141310542	University of Central Florida	12.300	185,403
N000141310594	University of Central Florida	12.300	86,234
N00014-13-1-0737	Florida Keys Community College	12.300	38,621
N00014-13-1-0861	Florida State University	12.300	12,852
N000141310892	University of Central Florida	12.300	206,650
N00014-14-1-0089	Florida State University	12.300	3,790
N00014-14-1-0155	Florida State University	12.300	22,878
N00014-14-1-0186	Florida State University	12.300	27,549
N00014-14-1-0198	Florida State University	12.300	649,705
N00014-14-1-0130 N00014-14-1-0274	Florida Atlantic University	12.300	4,075
N00024-12-C-4220	Florida State University	12.300	273,898
N00173013010G012	University of Florida	12.300	72,298
N00173013010G012 N001730130W08821	University of Florida	12.300	1,510
	•		
N00173-09-2-C013	University of South Florida	12.300	32,897
N00173-11-2-C901	Florida State University	12.300	436,869
N00173-13-1-G016	Florida International University	12.300	31,257
N00178-13-C-3009	University of South Florida	12.300	70,908
N002441110039	University of Central Florida	12.300	91,993
N002441310040	University of Central Florida	12.300	65,652
N6660412P0054	University of Central Florida	12.300	122
PERCEPTS2726	University of Central Florida	12.300	93,598
SP00011356-04	University of Central Florida	12.300	34,938
SU AWARD 527767-02	Florida Atlantic University	12.300	11,440
SUBAWARD 450196-19030	Florida Atlantic University	12.300	11,261
UF-EIES-1202042-FSU	Florida State University	12.300	79,655
W5J9CQ11C0019	University of Central Florida	12.300	54,001
W911NF-08-2-0008	Florida A & M University	12.300	25,003
W9126G0130200023	University of Florida	12.300	15,461
W9126G-12-2-0055	Florida State University	12.300	57,822
Z874901	University of Central Florida	12.300	371,966
N6600114C4005	University of Central Florida	12.335	162,799
433453-87CS	University of South Florida	12.351	47,849
89763	University of Florida	12.351	130,625
DTRA-NIDEL-001	Florida A & M University	12.351	57,651
HDTRA010100100050	University of Florida	12.351	188,198
HDTRA0140100022	University of Florida	12.351	90,813
HDTRA10090100056	University of Florida	12.351	40,280
HDTRA10090100061	University of Florida	12.351	85,237
HDTRA10110100020	, and the second se		
	University of Florida	12.351	502,565
HDTRA1-12-1-0023	University of South Florida	12.351	403,170
SubGrnt:DTRA-LIF-001	University of South Florida	12.351	58,352
TTSES-FAM001	Florida A & M University	12.351	317
105564	University of Florida	12.360	16,699
W912HZ-11-2-0033	University of West Florida	12.360	105,987
012	Florida State University	12.420	11,714
100652	University of Florida	12.420	65,661
100783	University of Florida	12.420	10,957
102171	University of Florida	12.420	12,676
	University of Florida		

FEDERAL AWARDING AGENCY / AWARD NUMBER	ADMINISTERING AGENCY	CFDA NUMBER	2013-2014 EXPENDITURES
	AGENCI	NOWIDER	LAI LINDITORLO
102742	University of Florida	12.420	138,515
103316	University of Florida	12.420	245,066
103417	University of Florida	12.420	1,602
104772 106459	University of Florida University of Florida	12.420 12.420	12,360 14,834
107153	University of Florida	12.420	460
109660	University of Florida	12.420	30,000
111403	University of Florida	12.420	149,244
111724	University of Florida	12.420	62,166
114158	University of Florida	12.420	8,614
1176601	University of Central Florida	12.420	1,630
120057	University of South Florida	12.420	23,288
222851	Florida State University	12.420	23,594
341952-017	University of South Florida	12.420	75
3KF05	Florida State University	12.420	96,477
6/10/11 AMA/USF	University of South Florida	12.420	1,321
7108	University of South Florida	12.420	32,381
81095 95731	University of Florida University of Florida	12.420 12.420	32,105 77,442
C000329912	University of Central Florida	12.420	176,666
M162298	University of Central Florida	12.420	28,799
MML-107-546	University of South Florida	12.420	8,189
MSRC-FY13-Diss01	Florida State University	12.420	1,133
SC001-0000000701	University of South Florida	12.420	65,825
Subaward 66936N	Florida International University	12.420	8,000
UF12064	Florida A & M University	12.420	4,957
W81XHW-11-1-0634	University of South Florida	12.420	383,795
W81XWH0090100299	University of Florida	12.420	435,349
W81XWH0100100089	University of Florida	12.420	106,260
W81XWH0100100382	University of Florida	12.420	35,397
W81XWH0100100957	University of Florida	12.420	46,997
W81XWH0110100145	University of Florida	12.420	239,853
W81XWH0110100453	University of Florida	12.420	64,658
W81XWH0110100454	University of Florida	12.420	684,895
W81XWH0110200042 W81XWH0120100083	University of Florida University of Florida	12.420 12.420	294,795 5,955
W81XWH0120100063 W81XWH0120100277	University of Florida	12.420	106,831
W81XWH0120100277 W81XWH0120100368	University of Florida	12.420	99,565
W81XWH0120100387	University of Florida	12.420	257,669
W81XWH0120200011	University of Florida	12.420	308,888
W81XWH0130100256	University of Florida	12.420	182,852
W81XWH0130100283	University of Florida	12.420	107,043
W81XWH0130100355	University of Florida	12.420	323,505
W81XWH0130100473	University of Florida	12.420	226,990
W81XWH-07-1-0708	University of South Florida	12.420	305,209
W81XWH-09-1-0737	Florida State University	12.420	118,025
W81XWH-09-2-0175	University of South Florida	12.420	961,483
W81XWH-09-2-0194	University of South Florida	12.420	5,415
W81XWH-10-1-0177	University of South Florida	12.420	117,633
W81XWH1010542	University of Central Florida	12.420	26,055
W81XWH-10-1-0719	University of South Florida	12.420	61,695 184,748
W81XWh-10-1-0732 W81XWH-10-2-0181	Florida International University Florida State University	12.420 12.420	2,802,535
W81XWH-11-1-0211	Florida A & M University	12.420	142,985
W81XWH1110563	University of Central Florida	12.420	147,647
W81XWH-11-1-0748	University of South Florida	12.420	115,499
W81XWH1120038	University of Central Florida	12.420	794,540
W81XWH-11-2-0121	Florida State University	12.420	92,921
W81XWH-11-2-0170	University of South Florida	12.420	222,410
W81XWH121043	University of Central Florida	12.420	139,361
W81XWH1310058	University of Central Florida	12.420	640,513
W81XWH-14-0122	Florida International University	12.420	33,898
102015	University of Florida	12.431	51,704
103675	University of Florida	12.431	24,967
108146	University of Florida	12.431	49,906
1209	University of Central Florida	12.431	381
1255	University of Central Florida	12.431	81
1301	University of Central Florida	12.431	2,298
1303	University of Central Florida	12.431	1,727

W911NF-11-1-0431	EDERAL AWARDING AGENCY / WARD NUMBER	ADMINISTERING AGENCY	CFDA NUMBER	2013-2014 EXPENDITURES
ARO Grant No. W911NF-11-1-0131 Plonda International University 12.431 C-3936 Plonda State University 12.431 Plonda Atlantic University 12.431 Plonda Atlantic University 12.431 Plonda State University 12.431 Plonda Sta	26-0203-72-61	University of South Florida	12.431	21,962
C.3873 Florida State University 12.431 PO D167863 Florida State University 12.431 PO D167863 Florida State University 12.431 PO D167863 Florida Altanic University 12.431 PO D167863 PO D16786	92978	University of Florida	12.431	148,537
C-3984 PO D167863 Fiorida Altanie University PO 1176861 Po	ARO Grant No. W911NF-11-1-0131	Florida International University	12.431	82,489
C-3984 P. D167863 P. D167863 P. Florida State University P. L. 431 P. PC 116861 P. Florida Manic University P. L. 431 P. Florida Manic University P. L. 431 P. Florida State University P. L. 431 P. Florida State University P. South Florida P. SAS3-10-813-605 P. University of South Florida P. L. 431 P. P	C-3873	•		13,531
PO D167883 Florida Adantic University 12,431 PO PM T168261 Florida Adantic University 12,431 RT7422 Florida State University 12,431 RT7422 Florida State University 12,431 M911N10000100010 University of Florida 12,431 W911N10000100036 University of Florida 12,431 W911N10000100035 University of Florida 12,431 W911N10000100011 University of Florida 12,431 W911N10000100011 University of Florida 12,431 W911N10000100011 University of Florida 12,431 W911N100100074 University of Florida 12,431 W911N100100074 University of Florida 12,431 W911N10010000005 University of Florida 12,431 W911N1001000005 University of Florida 12,431 W911N10010000005 University of Florida 12,431 W911N1001000005 University of Florida 12,431 W911N1001000005 University of Florida 12,431 W911N1001000000 University of Florida 12,431 W911N100100000 University of Florida 12,431 W911N100100000 University of Florida 12,431 W911N10010000 University of Central Florida 12,431 W911N10100000 University of Central Florida 12,431 W911N101000000 University of Central Florida 12,431 W911N10100000 University of Central Florida 12,431 W911N101000000 University of Central Florida 12,431 W911N101000000 University of Central Florida 12,431 W911N101000000 University of Central		Florida State University		13,590
POPT 168621 Florida Altantic University 12.431 R17422 Florida State University 12.431 SAS31-9405 University of South Florida 12.431 University of Florida 12.431 University		•		17,540
RITY22 Florida State University 12.431 W311NF0000100410 University of Florida 12.431 W311NF000010036 University of Florida 12.431 W311NF000010036 University of Florida 12.431 W311NF000010035 University of Florida 12.431 W311NF000010035 University of Florida 12.431 W311NF0000100035 University of Florida 12.431 W311NF0000100011 University of Florida 12.431 W311NF0000100011 University of Florida 12.431 W311NF0100100076 University of Florida 12.431 W311NF0100100076 University of Florida 12.431 W311NF0100100014 University of Florida 12.431 W311NF012000071 University of Florida 12.431 W311NF0130000035 University of Florida 12.431 W311NF0130000035 University of Florida 12.431 W311NF0130100035 University of Florida 12.431 W311NF0130100035 University of Florida 12.431 W311NF0140100035 University of Florida 12.431 W311NF0140100035 University of Florida 12.431 W311NF0140100035 University of Florida 12.431 W311NF0140100036 University of Florida 12.431 W311NF0140100036 University of Florida 12.431 W311NF0140100036 University of Central Florida 12.431 W311NF01401044 University of Central Florida 12.431 W311NF1014044 University of Central Florida 12.431 W311NF104044 University of Central Florid		•		49,999
SAS51-0815-08-05 Worl1NPC000100140 University of Florida 12.431 W911NPC000100290 University of Florida 12.431 W911NPC000100290 University of Florida 12.431 W911NPC000100355 University of Florida 12.431 W911NPC000100489 University of Florida 12.431 W911NPC000100489 University of Florida 12.431 W911NPC000100276 University of Florida 12.431 W911NPC000100276 University of Florida 12.431 W911NPC010100014 University of Florida 12.431 W911NPC010100015 University of Florida 12.431 W911NPC010100035 University of Florida 12.431 W911NPC0100036 University of Florida 12.431 W911NPC10004 University Of Florida 12.431 W911NPC10004 University Of Florida 12.431 W911NPC10004 University of Central Florida 12.431 W911NPC10006 University of		•		171,263
W911NP0080100140 University of Florida 12.431 W911NP0080100250 University of Florida 12.431 W911NP0080100455 University of Florida 12.431 W911NP0080100459 University of Florida 12.431 W911NP0080100511 University of Florida 12.431 W911NP0080100511 University of Florida 12.431 W911NP0100100276 University of Florida 12.431 W911NP0100100276 University of Florida 12.431 W911NP0100100143 University of Florida 12.431 W911NP0120100143 University of Florida 12.431 W911NP0120100015 University of Florida 12.431 W911NP0130100035 University of Florida 12.431 W911NP0140100035 University of Florida 12.431 W911NP0140100035 University of Central Florida 12.431 W911NP0140100035 University of Central Florida 12.431 W911NP010500 University of Central Florida 12.431 W911NP010500 University of Central Florida 12.431 W911NP-10-1-0146 Florida International University 12.431 W911NP-10-1-0146 Florida International University 12.431 W911NP-10-1-0146 Florida International University 12.431 W911NP-10-1-0146 University of Central Florida 12.431 W911NP-10-1-0146 Florida International University 12.431 W911NP-10-1-0146 University of Central Florida 12.431 W911NP-10-1-0146 University of Central Florida 12.431 W911NP-11-0142 Florida A & M University 12.431 W911NP-11-01431 University of Central Florida 12.431 W911NP-11-0149 University of Central Flo				
Wall 1NP0090100136		· · · · · · · · · · · · · · · · · · ·		64,895
W9911NF00090100495		· · · · · · · · · · · · · · · · · · ·		161,600
W911NF0000100495 University of Florida University of Florida W911NF0000100511 University of Florida University of Florida W911NF0000100561 University of Florida W911NF0100100104 University of Florida University of Florida W911NF0120100014 University of Florida University of Florida W911NF0120100014 University of Florida W911NF0120100015 University of Florida University of Florida W911NF0130100035 University of Florida W911NF0130100035 University of Florida W911NF0130100035 University of Florida W911NF091-00255 University of Central Florida W911NF091-00255 University of Central Florida W911NF091-01046 W911NF091-01046 W911NF092-004 W911NF092-004 W91NF092-004 W91NF092-004 W91NF092-004 W91NF092-004 W91NF092-004 W91NF0101095 University of Central Florida W91NF0101095 University of Central Florida W91NF0101095 University of Central Florida W91NF1010195 University of Central Florida W91NF1010441 W91NF110097 University of Central Florida W91NF120046 University of Central Florida W9		•		5,866
W911NF0090100499		•		13,613
W911NP10090100276		•		41,644
W311NP10100100276		•		114,622
M911NP102010014	V911NF0090100511	University of Florida	12.431	235,948
W311NF0120100143	V911NF0100100276	University of Florida	12.431	80,198
W911NP-10120200071	V911NF0120100014	University of Florida	12.431	155,496
W911NP101020200071	V911NF0120100143	University of Florida	12.431	135,820
W311NF0130100035	V911NF0120200071	•		92,281
W911NP-10130100362		•		176,455
W3911NF0140100035		•		136,608
W311NF-09-1-0255		•		
W311NF-09-10500		•		28,792
New College of Florida 12.431		•		6,987
M911NF-10-10-1046				20,942
W911NF-10-1-0366	V911NF-09-2-004	New College of Florida	12.431	246,967
W911NF-10-1-0366	V911NF-10-1-0146	Florida A & M University	12.431	65,758
W911NF1010441	V911NF1010159	University of Central Florida	12.431	52,344
W911NF1010441	V911NF-10-1-0366	Florida International University	12.431	101,298
W911NF-11-1-0142		•		339,033
W911NF-11-1-0431		•		168,944
W911NF-11-1-0431		The state of the s		1,080,346
W911NF1110489		•		
W911NF120072		· · · · · · · · · · · · · · · · · · ·		15,964
M911NF-12-1-0047		•		143,143
W911NF-12-1-0047	V911NF1120072	•		1,426
W911NF-12-1-0090	V911NF1210046	University of Central Florida	12.431	200,887
W911NF1210439	V911NF-12-1-0047	Florida A & M University	12.431	158,398
W911NF1210446 University of Central Florida 12.431 W911NF1210450 University of Central Florida 12.431 W911NF1210456 University of Central Florida 12.431 W911NF1210484 University of Central Florida 12.431 W911NF1210485 University of Central Florida 12.431 W911NF1220050 Florida State University 12.431 W911NF-13-1-0062 Florida State University 12.431 W911NF-13-1-0149 Florida International University 12.431 W911NF1310283 University of Central Florida 12.431 W911NF1310334 University of Central Florida 12.431 W911NF-13-1-0382 Florida A & M University 12.431 W911NF-13-0383 University of Central Florida 12.431 W911NF-14-1-0224 Florida A & M University 12.431 W911NF-14-2-0012 University of Central Florida 12.431 W911NF-14-2-0012 University of Central Florida 12.431 W911NF-14-2-0026 University of Central Florida 12.431 W911NF-14-2-0028 University of Central Florida 1	V911NF-12-1-0090	University of South Florida	12.431	77,571
W911NF1210446 University of Central Florida 12.431 W911NF1210450 University of Central Florida 12.431 W911NF1210456 University of Central Florida 12.431 W911NF1210484 University of Central Florida 12.431 W911NF1210485 University of Central Florida 12.431 W911NF1220050 Florida State University 12.431 W911NF-13-1-0062 Florida State University 12.431 W911NF-13-1-0149 Florida International University 12.431 W911NF1310283 University of Central Florida 12.431 W911NF1310334 University of Central Florida 12.431 W911NF-13-1-0382 Florida A & M University 12.431 W911NF-13-0383 University of Central Florida 12.431 W911NF-14-1-0224 Florida A & M University 12.431 W911NF-14-2-0012 University of Central Florida 12.431 W911NF-14-2-0012 University of Central Florida 12.431 W911NF-14-2-0026 University of Central Florida 12.431 W911NF-14-2-0028 University of Central Florida 1	V911NF1210439	University of Central Florida	12.431	41,000
W911NF1210450 University of Central Florida 12.431 W911NF1210456 University of Central Florida 12.431 W911NF1210484 University of Central Florida 12.431 W911NF1210485 University of Central Florida 12.431 W911NF-12-2-0030 Florida State University 12.431 W911NF-13-1-0062 University of Central Florida 12.431 W911NF-13-1-0149 Florida International University 12.431 W911NF-13-1-0149 Florida International University 12.431 W911NF1310283 University of Central Florida 12.431 W911NF131-0382 Florida A & M University 12.431 W911NF1320006 University of Central Florida 12.431 W911NF-14-1-0224 Florida State University 12.431 W911NF-14-2-0012 University of Central Florida 12.431 W911NF-14-2-0012 University of Central Florida 12.431 W911NF-14-2-0026 University of Central Florida 12.431 W911NF-14-2-0028 University of Central Florida 12.431 W911NF-14-2-0012 Florida A & M University		University of Central Florida	12.431	200,554
W911NF1210456 University of Central Florida 12.431 W911NF1210484 University of Central Florida 12.431 W911NF1210485 University of Central Florida 12.431 W911NF122-0030 Florida State University 12.431 W911NF-132-0065 University of Central Florida 12.431 W911NF-13-1-0062 Florida State University 12.431 W911NF-13-1-0149 Florida International University 12.431 W911NF1310283 University of Central Florida 12.431 W911NF1310334 University of Central Florida 12.431 W911NF-13-0382 Florida A & M University 12.431 W911NF-13-2006 University of Central Florida 12.431 W911NF-14-1-0224 Florida State University 12.431 W911NF-14-2-0012 University of Central Florida 12.431 W911NF-14-2-0012 University of Central Florida 12.431 W911NF-14-2-0026 University of Central Florida 12.431 W911NF-14-2-0028 University of Central Florida 12.431 W911NF-14-2-0012 Florida A & M University 12		•		205,544
W911NF1210484 University of Central Florida 12.431 W911NF-1210485 University of Central Florida 12.431 W911NF-122-0030 Florida State University 12.431 W911NF-1220055 University of Central Florida 12.431 W911NF-13-1-0062 Florida State University 12.431 W911NF-13-1-0149 Florida International University 12.431 W911NF1310283 University of Central Florida 12.431 W911NF-13-1-0382 Florida A & M University 12.431 W911NF-13-1-0382 Florida A & M University 12.431 W911NF-14-1-0224 Florida State University 12.431 W911NF-14-2-0026 University of Central Florida 12.431 W911NF-14-2-0021 University of Central Florida 12.431 W911NF-14-2-0026 University of Central Florida 12.431 W911NF-14-2-0028 University of Central Florida 12.431 W911NF-14-2-0012 Florida A & M University 12.598 HHM02-12-0012 Florida A & M University 12.598 HHM02-12-1-0011 Florida State University 12.630 <td></td> <td></td> <td></td> <td>68,408</td>				68,408
W911NF1210485 University of Central Florida 12.431 W911NF-12-2-0030 Florida State University 12.431 W911NF-120055 University of Central Florida 12.431 W911NF-13-1-0062 Florida International University 12.431 W911NF-13-1-0149 Florida International University 12.431 W911NF1310283 University of Central Florida 12.431 W911NF13034 University of Central Florida 12.431 W911NF-13-1-0382 Florida A & M University 12.431 W911NF-13-1006 University of Central Florida 12.431 W911NF-14-1-0224 Florida State University 12.431 W911NF-14-2-0012 University of Central Florida 12.431 W911NF-14-2-0021 University of Central Florida 12.431 W911NF-14-2-0026 University of Central Florida 12.431 W911NF-14-2-0028 University of Central Florida 12.431 W911NF-14-2-0012 Florida A & M University 12.598 HHM02-12-0012 Florida A & M University 12.598 HHM02-12-0011 Florida A & M University 12.6		,		149,773
W911NF-12-2-0030		•		
W911NF1220055 University of Central Florida 12.431 W911NF-13-1-0062 Florida State University 12.431 W911NF-13-1-0149 Florida International University 12.431 W911NF1310283 University of Central Florida 12.431 W911NF1310334 University of Central Florida 12.431 W911NF-13-1-0382 Florida A & M University 12.431 W911NF-1320006 University of Central Florida 12.431 W911NF-14-1-0224 Florida State University 12.431 W911NF-14-2-0012 University of Central Florida 12.431 W911NF-14-2-0024 University of Central Florida 12.431 W911NF-14-2-0025 University of Central Florida 12.431 W911NF-14-2-0026 University of Central Florida 12.431 W911NF-14-2-0028 University of Central Florida 12.431 W911NF-14-2-0012 Florida A & M University 12.598 HHM402-12-0012 Florida A & M University 12.598 HHM402-12-00101 Florida A & M University 12.630 C-3872 Florida State University 12.630		•		18,995
W911NF-13-1-0062 Florida State University 12.431 W911NF-13-1-0149 Florida International University 12.431 W911NF1310283 University of Central Florida 12.431 W911NF130334 University of Central Florida 12.431 W911NF-130382 Florida A & M University 12.431 W911NF-13-20006 University of Central Florida 12.431 W911NF-14-1-0224 Florida State University 12.431 W911NF-14-2-0012 University of Central Florida 12.431 W911NF-14-2-0020 University of Central Florida 12.431 W911NF-14-2-0028 University of Central Florida 12.431 W911NF-14-2-0028 University of Central Florida 12.431 W911NF-14-2-0012 Florida A & M University 12.598 HHM02-12-0012 Florida A & M University 12.598 HHM02-12-0013 Florida A & M University 12.598 334A67 University of North Florida 12.630 C-3872 Florida State University 12.630 C-3874 Florida State University 12.630 <th< td=""><td></td><td></td><td></td><td>24,880</td></th<>				24,880
Florida International University 12.431	V911NF1220055	University of Central Florida		131,133
W911NF1310283 University of Central Florida 12.431 W911NF1310334 University of Central Florida 12.431 W911NF-13-1-0382 Florida A & M University 12.431 W911NF1320006 University of Central Florida 12.431 W911NF-14-1-0224 Florida State University 12.431 W911NF-14-2-0012 University of Central Florida 12.431 W911NF-14-2-0021 University of Central Florida 12.431 W911NF-14-2-0026 University of Central Florida 12.431 W911NF-14-2-0028 University of Central Florida 12.431 W911NF-14-2-0028 University of Central Florida 12.431 W911NF-14-2-0012 Florida A & M University 12.598 HHM402-12-0012 Florida A & M University 12.598 HHM402-12-1-0011 Florida State University 12.630 C-3872 Florida State University 12.630 C-0-3874 Florida State University 12.630 Contract #: W911NF-13-0167 Florida International University 12.630 FA95500120100433 University of Florida 12.630 HHM402-12-1-0004 Florida International University <td>V911NF-13-1-0062</td> <td>Florida State University</td> <td>12.431</td> <td>40,826</td>	V911NF-13-1-0062	Florida State University	12.431	40,826
W911NF1310334 University of Central Florida 12.431 W911NF-13-1-0382 Florida A & M University 12.431 W911NF1320006 University of Central Florida 12.431 W911NF-14-1-0224 Florida State University 12.431 W911NF-14-2-0012 University of Central Florida 12.431 W911NF-14-2-0021 University of Central Florida 12.431 W911NF-14-2-0026 University of Central Florida 12.431 W911NF-14-2-0028 University of Central Florida 12.431 Z885903 University of Central Florida 12.431 HHM402-12-0012 Florida A & M University 12.598 HHM402-12-0011 Florida A & M University 12.598 334A67 University of North Florida 12.630 C-3872 Florida State University 12.630 C-3874 Florida State University 12.630 Contract #: W911NF-13-0167 Florida International University 12.630 FA95500080100264 University of Florida 12.630 HM402-12-1-0004 Florida International University 12.630	V911NF-13-1-0149	Florida International University	12.431	305,101
W911NF-13-1-0382 Florida A & M University 12.431 W911NF1320006 University of Central Florida 12.431 W911NF-14-1-0224 Florida State University 12.431 W911NF-14-2-0012 University of Central Florida 12.431 W911NF-14-2-0021 University of Central Florida 12.431 W911NF-14-2-0026 University of Central Florida 12.431 W911NF-14-2-0028 University of Central Florida 12.431 Z885903 University of Central Florida 12.431 HHM402-12-0012 Florida A & M University 12.598 HHM402-12-1-0011 Florida A & M University 12.598 334A67 University of North Florida 12.630 C-3872 Florida State University 12.630 C-3874 Florida State University 12.630 Contract #: W911NF-13-0167 Florida International University 12.630 FA95500120100433 University of Florida 12.630 HHM402-12-1-0004 Florida International University 12.630	V911NF1310283	University of Central Florida	12.431	120,000
W911NF1320006 University of Central Florida 12.431 W911NF-14-1-0224 Florida State University 12.431 W911NF-14-2-0012 University of Central Florida 12.431 W911NF-14-2-0021 University of Central Florida 12.431 W911NF-14-2-0026 University of Central Florida 12.431 W911NF-14-2-0028 University of Central Florida 12.431 Z885903 University of Central Florida 12.431 HHM402-12-0012 Florida A & M University 12.598 HHM402-12-1-0011 Florida A & M University 12.598 334A67 University of North Florida 12.630 C-3872 Florida State University 12.630 C-3874 Florida State University 12.630 Contract #: W911NF-13-0167 Florida International University 12.630 FA95500080100264 University of Florida 12.630 HM402-12-1-0004 Florida International University 12.630	V911NF1310334	University of Central Florida	12.431	10,435
W911NF1320006 University of Central Florida 12.431 W911NF-14-1-0224 Florida State University 12.431 W911NF-14-2-0012 University of Central Florida 12.431 W911NF-14-2-0021 University of Central Florida 12.431 W911NF-14-2-0026 University of Central Florida 12.431 W911NF-14-2-0028 University of Central Florida 12.431 Z885903 University of Central Florida 12.431 HHM402-12-0012 Florida A & M University 12.598 HHM402-12-1-0011 Florida A & M University 12.598 334A67 University of North Florida 12.630 C-3872 Florida State University 12.630 C-3874 Florida State University 12.630 C-01tract #: W911NF-13-0167 Florida International University 12.630 FA95500080100264 University of Florida 12.630 FA95500120100433 University of Florida 12.630 HHM402-12-1-0004 Florida International University 12.630	V911NF-13-1-0382	Florida A & M University	12.431	26,505
Florida State University 12.431 N911NF-14-2-0012 University of Central Florida 12.431 N911NF-14-2-0021 University of Central Florida 12.431 N911NF-14-2-0026 University of Central Florida 12.431 N911NF-14-2-0026 University of Central Florida 12.431 N911NF-14-2-0028 University of Central Florida 12.431 N911NF-14-2-0028 University of Central Florida 12.431 N911NF-14-2-0028 University of Central Florida 12.431 N911NF-12-0012 Florida A & M University 12.598 N911NF-12-0012 Florida A & M University 12.598 N911NF-12-0011 Florida A & M University 12.630 N911NF-13-0167 Florida State University 12.630 N911NF-13-0167 Florida State University 12.630 N911NF-13-0167 Florida International University 12.630 N911NF-13-0167 N911NF-13-0167 Florida International University 12.630 N911NF-13-0167 N911NF-				223,723
W911NF-14-2-0012 University of Central Florida 12.431 W911NF-14-2-0021 University of Central Florida 12.431 W911NF-14-2-0026 University of Central Florida 12.431 W911NF-14-2-0028 University of Central Florida 12.431 Z885903 University of Central Florida 12.431 HHM402-12-0012 Florida A & M University 12.598 HHM402-12-1-0011 Florida A & M University 12.598 34A67 University of North Florida 12.630 C-3872 Florida State University 12.630 C-3874 Florida State University 12.630 Contract #: W911NF-13-0167 Florida International University 12.630 FA95500080100264 University of Florida 12.630 FA95500120100433 University of Florida 12.630 HHM402-12-1-0004 Florida International University 12.630		,		3,894
W911NF-14-2-0021 University of Central Florida 12.431 W911NF-14-2-0026 University of Central Florida 12.431 W911NF-14-2-0028 University of Central Florida 12.431 Z885903 University of Central Florida 12.431 HHM402-12-0012 Florida A & M University 12.598 HHM402-12-1-0011 Florida A & M University 12.598 334A67 University of North Florida 12.630 C-3872 Florida State University 12.630 C-3874 Florida State University 12.630 Contract #: W911NF-13-0167 Florida International University 12.630 FA95500080100264 University of Florida 12.630 FA95500120100433 University of Florida 12.630 HHM402-12-1-0004 Florida International University 12.630		,		
W911NF-14-2-0026 University of Central Florida 12.431 W911NF-14-2-0028 University of Central Florida 12.431 Z885903 University of Central Florida 12.431 HHM402-12-0012 Florida A & M University 12.598 HHM402-12-1-0011 Florida A & M University 12.598 634A67 University of North Florida 12.630 C-3872 Florida State University 12.630 C-3874 Florida State University 12.630 Contract #: W911NF-13-0167 Florida International University 12.630 FA95500080100264 University of Florida 12.630 FA95500120100433 University of Florida 12.630 HHM402-12-1-0004 Florida International University 12.630		•		261,450
W911NF-14-2-0028 University of Central Florida 12.431 Z885903 University of Central Florida 12.431 HHM402-12-0012 Florida A & M University 12.598 HHM402-12-1-0011 Florida A & M University 12.598 534A67 University of North Florida 12.630 C-3872 Florida State University 12.630 C-3874 Florida State University 12.630 Contract #: W911NF-13-0167 Florida International University 12.630 FA95500080100264 University of Florida 12.630 FA95500120100433 University of Florida 12.630 HHM402-12-1-0004 Florida International University 12.630		•		51,555
Z885903 University of Central Florida 12.431 HHM402-12-0012 Florida A & M University 12.598 HHM402-12-1-0011 Florida A & M University 12.598 334A67 University of North Florida 12.630 C-3872 Florida State University 12.630 C-3874 Florida State University 12.630 Contract #: W911NF-13-0167 Florida International University 12.630 FA95500080100264 University of Florida 12.630 FA95500120100433 University of Florida 12.630 HHM402-12-1-0004 Florida International University 12.630		•		45,630
HHM402-12-0012 Florida A & M University 12.598 HHM402-12-1-0011 Florida A & M University 12.598 334A67 University of North Florida 12.630 C-3872 Florida State University 12.630 C-0-3874 Florida State University 12.630 Contract #: W911NF-13-0167 Florida International University 12.630 FA95500120100433 University of Florida 12.630 HHM402-12-1-0004 Florida International University 12.630	V911NF-14-2-0028	University of Central Florida	12.431	249,769
HHM402-12-1-0011 Florida A & M University 12.598 634A67 University of North Florida 12.630 C-3872 Florida State University 12.630 C-3874 Florida State University 12.630 Contract #: W911NF-13-0167 Florida International University 12.630 FA95500080100264 University of Florida 12.630 FA95500120100433 University of Florida 12.630 HHM402-12-1-0004 Florida International University 12.630	' 885903	University of Central Florida	12.431	220,727
634A67 University of North Florida 12.630 C-3872 Florida State University 12.630 C-3874 Florida State University 12.630 Contract #: W911NF-13-0167 Florida International University 12.630 FA95500080100264 University of Florida 12.630 FA95500120100433 University of Florida 12.630 HHM402-12-1-0004 Florida International University 12.630	HM402-12-0012	Florida A & M University	12.598	259,320
634A67 University of North Florida 12.630 C-3872 Florida State University 12.630 C-3874 Florida State University 12.630 Contract #: W911NF-13-0167 Florida International University 12.630 FA95500080100264 University of Florida 12.630 FA95500120100433 University of Florida 12.630 HHM402-12-1-0004 Florida International University 12.630	HM402-12-1-0011	Florida A & M University	12.598	154,774
C-3872 Florida State University 12.630 C-3874 Florida State University 12.630 Contract #: W911NF-13-0167 Florida International University 12.630 FA95500080100264 University of Florida 12.630 FA95500120100433 University of Florida 12.630 HHM402-12-1-0004 Florida International University 12.630		•		53,596
C-3874 Florida State University 12.630 Contract #: W911NF-13-0167 Florida International University 12.630 FA95500080100264 University of Florida 12.630 FA95500120100433 University of Florida 12.630 HHM402-12-1-0004 Florida International University 12.630		•		16,795
Contract #: W911NF-13-0167 Florida International University 12.630 FA95500080100264 University of Florida 12.630 FA95500120100433 University of Florida 12.630 HHM402-12-1-0004 Florida International University 12.630				
FA95500080100264 University of Florida 12.630 FA95500120100433 University of Florida 12.630 HHM402-12-1-0004 Florida International University 12.630		•		35,216
FA95500120100433 University of Florida 12.630 HHM402-12-1-0004 Florida International University 12.630		•		166,844
HHM402-12-1-0004 Florida International University 12.630		•		527,000
•	A95500120100433	University of Florida	12.630	364,979
11.1 11.5 15.1	HM402-12-1-0004	Florida International University	12.630	109,880
HM01//0120100006 University of Florida 12.630	HM01770120100006	University of Florida	12.630	68,276
HM01771210005 University of Florida 12.630		•		126,533
HM01771310005 University of Central Florida 12.630		•		119,494

EDERAL AWARDING AGENCY / WARD NUMBER	ADMINISTERING AGENCY	CFDA NUMBER	2013-2014 EXPENDITURE
HM1582-09-1-0028	Florida A & M University	12.630	114
NGA4355DA	University of Central Florida	12.630	24,033
Subaward Agreement# 10028801	Florida International University	12.630	57,319
W911NF-12-1-0071	Florida International University	12.630	117,523
W911NF-13-1-0115	Florida A & M University	12.630	239,353
W911NF-13-1-0122	Florida A & M University	12.630	33,843
W911NF-13-1-0132	Florida A & M University	12.630	63,501
W911NF-13-1-0142	Florida International University	12.630	60,976
W911NF-13-1-0146	Florida A & M University	12.630	106,148
W911NF-13-1-0157	Florida International University	12.630	54,025
W911NF-14-1-0018	Florida State University	12.630	66,414
W912HZ-09-2-0018	Florida International University	12.630	92,044
W912HZ-09-2-0019	Florida International University	12.630	103,982
W912HZ-09-2-0022	Florida Atlantic University	12.630	95,422
W912HZ-10-2-0024	Florida Atlantic University	12.630	12,107
W912HZ-10-2-0030	Florida International University	12.630	46,619
W912HZ-10-2-0033	Florida International University	12.630	24,172
W912HZ-11-2-0048	Florida International University	12.630	280,297
W912HZ-12-2-0015	Florida International University	12.630	75,995
W9132T0120200042	University of Florida	12.630	28,235
Y561920	University of Central Florida	12.630	47,034
008581	University of Central Florida	12.800	46,431
101485	University of Florida	12.800	1,100
102727	University of Florida	12.800	110,211
103000	University of Florida	12.800	79,578
107502	University of Florida	12.800	18,899
110748	University of Florida	12.800	12,696
115234	University of Florida	12.800	3,740
14S590-0004-02-C23	Florida A & M University	12.800	21,639
2010066901UCF	University of Central Florida	12.800	67,835
5004-S001	Florida State University	12.800	20,852
66670	University of Florida	12.800	99
95751	University of Florida	12.800	37,056
98142	University of Florida	12.800	39,475
C1441	Florida State University	12.800	79,900
FA2386-12-1-3015	Florida State University	12.800	255,365
FA23861313019	University of Central Florida	12.800	261,000
FA2386-13-1-4031	Florida State University	12.800	20,351
FA8650-11-2-5218	Florida State University	12.800	34,442
FA865012C1464	University of Central Florida	12.800	1,640
FA8650-12-M-1389	University of South Florida	12.800	9,423
FA86510080100009	University of Florida	12.800	159,457
FA86510080D00108 043	University of Florida	12.800	680,524
FA86510080D00108/037	University of Florida	12.800	135,365
FA86510080D00108/038	University of Florida	12.800	32,245
FA86510080D00108/041	University of Florida	12.800	9,994
FA86510080D00108/042	University of Florida	12.800	798,170
FA86510080D001080039	University of Florida University of Florida	12.800	53,613 47,600
FA86510080D001080044	,	12.800	,
FA8651-10-2-0005	Florida State University	12.800	34,574
FA8651-11-2-0003	Florida State University	12.800	147,749
FA865111410004	University of Central Florida	12.800	3,509
FA8651-12-20002	Florida International University	12.800	9,530
FA94530120100246	University of Florida	12.800	63,984
FA95500070100547	University of Florida	12.800	1,122
FA95500090100186	University of Florida	12.800	207,411
FA95500090100257	University of Florida	12.800	149,865
FA95500100100429	University of Florida	12.800	14,820
FA95500110100065	University of Florida	12.800	179,855
FA95500110100066	University of Florida	12.800	249,711
FA95500110100256	University of Florida	12.800	13,048
FA95500110100258	University of Florida	12.800	151,945
FA95500120100132	University of Florida	12.800	42,958
FA95500120100304	University of Florida	12.800	67,672
FA95500120100353	University of Florida	12.800	46,132
FA95500120100427	University of Florida	12.800	131,734
FA95500130100090	University of Florida	12.800	160,697
FA95500130100091	University of Florida	12.800	74,758
FA95500130100142	University of Florida	12.800	146,367

EDERAL AWARDING AGENCY / WARD NUMBER	ADMINISTERING AGENCY	CFDA NUMBER	2013-2014 EXPENDITURE
FA95500130100202	University of Florida	12.800	29,952
FA95500910170	University of Central Florida	12.800	115,495
FA9550-09-1-0301	Florida State University	12.800	79,098
FA95500910450	University of Central Florida	12.800	173,256
FA95501010190	University of Central Florida	12.800	145,870
FA95501110001	University of Central Florida	12.800	630,894
FA9550-11-1-0084	Florida State University	12.800	109,241
FA9550-11-1-0131	Florida State University	12.800	106,186
FA9550-11-1-0135	Florida International University	12.800	148,691
FA9550-11-1-0149	Florida State University	12.800	211,181
FA9550-12-1-0096	University of South Florida	12.800	467,163
FA95501210148	University of Central Florida	12.800	117,491
FA9550-12-1-0263	Florida International University	12.800	105,312
FA9550-12-1-0281	Florida A & M University	12.800	67,041
FA9550-12-1-0440	Florida International University	12.800	181,901
FA9550-12-C-0033	University of Central Florida	12.800	81,515
FA9550-13-1-0107	Florida Atlantic University	12.800	82,004
FA95501310150	University of Central Florida	12.800	176,716
FA9550-13-1-0183	Florida State University	12.800	134,232
FA95501310206	Florida State University	12.800	89,099
FA95501410037	University of Central Florida	12.800	299,441
FL ATL 13-S7700-01-C2	Florida Atlantic University	12.800	14,397
FOA-12-15-PKM	Florida International University	12.800	8,530
PO10022012	University of Central Florida	12.800	8,751
RB250G2	University of Central Florida	12.800	191,303
JF Subward Agreement 421-20-31A	Florida International University	12.800	99,451
UF-EIES-1302007-FSU	Florida State University	12.800	86,382
H982300120100207	University of Florida	12.901	1,145
H98230-12-1-0245	University of Florida	12.901	11,102
H98230-12-1-0290	Florida Atlantic University	12.901	12,996
H98230-14-1-0135	Florida State University	12.901	27,052
1015 G PA092	Florida State University	12.910	60,835
103274	University of Florida	12.910	93,824
104685	University of Florida	12.910	26,807
107117	· ·		
	University of Florida	12.910	204,268
109559 109560	University of Florida	12.910	186,933
	University of Florida	12.910	178,193
1202-002	University of North Florida	12.910	11,068
167980	Florida State University	12.910	99,309
206-000084	University of South Florida	12.910	85,673
787302	University of North Florida	12.910	98,178
901	University of Florida	12.910	412
D13AP00002	University of Central Florida	12.910	110,366
E2025231	University of South Florida	12.910	249,077
FPLOE 73013	University of North Florida	12.910	59,809
HR00110100100061	University of Florida	12.910	1,994,813
HR00110120C00011	University of Florida	12.910	258,163
HR00111410003	University of Central Florida	12.910	32,426
PA	University of Central Florida	12.910	86,225
N652360130101000	University of Florida	12.910	147,497
N660010100104018	University of Florida	12.910	33,647
N660010110104009	University of Florida	12.910	462,634
N660010110104198	University of Florida	12.910	272,007
N66001-11-1-4174	University of South Florida	12.910	130,937
PO 1010-103-4	Florida State University	12.910	31,022
RE314-G1 (Prime#HR0011-14-1-0002)	Florida International University	12.910	12,369
V31P4Q0120100005	University of Florida	12.910	160,009
V31P4Q1310017	University of Central Florida	12.910	939,993
N00024-12-P-4053	Florida State University	12.UNK	25,745
0092	University of Central Florida	12.UNK	20,299
02S130275	University of Central Florida	12.UNK	15,006
75000520033812	Florida State University	12.UNK	154,304
089009524032106	Florida State University	12.UNK	40
00083.0.008.001.02	University of Central Florida	12.UNK	2,124
100083.0.008.001.03	University of Central Florida	12.UNK	3,155
000830006	University of Central Florida	12.UNK	25,084
100206	University of Florida	12.UNK	104,209
1003513	University of Central Florida	12.UNK	51,282
-			01,202

EDERAL AWARDING AGENCY / WARD NUMBER	ADMINISTERING AGENCY	CFDA NUMBER	2013-2014 EXPENDITURES
101035	University of Florida	12.UNK	270
1010465	University of Central Florida	12.UNK	1,744
101069	University of Florida		
	•	12.UNK	13,722
101071	University of Florida	12.UNK	9,261
101359	University of Florida	12.UNK	107
102066	University of Florida	12.UNK	3,999
102940	University of Florida	12.UNK	162,905
103130	University of Florida	12.UNK	84,389
104166	University of Florida	12.UNK	88,319
104199	University of Florida	12.UNK	69,773
105062	University of Florida	12.UNK	111,547
10-558-FIU, W911NF-10-2-0074	Florida International University	12.UNK	283
106729	University of Florida	12.UNK	23,641
107218	University of Florida	12.UNK	211,622
107739	University of Florida	12.UNK	15,940
107756	University of Florida	12.UNK	626,995
107870	University of Florida	12.UNK	44,907
	•		
108502	University of Florida	12.UNK	23,249
108827	University of Florida	12.UNK	7,540
109019	University of Florida	12.UNK	20,929
109195	University of Florida	12.UNK	127,856
109455	University of Florida	12.UNK	74,923
109582	University of Florida	12.UNK	19,135
109622	University of Florida	12.UNK	110,269
109623	University of Florida	12.UNK	4,291
109624	University of Florida	12.UNK	8,482
109638	University of Florida	12.UNK	124,260
109953	University of Florida	12.UNK	31,104
	•		
110248	University of Florida	12.UNK	21,899
13039	University of Florida	12.UNK	32,499
113098	University of Florida	12.UNK	53,115
113121	University of Florida	12.UNK	208,667
113609	University of Florida	12.UNK	22,987
115050	University of Florida	12.UNK	574
115829	University of Florida	12.UNK	5,510
116489	University of Florida	12.UNK	42,645
1320010052	University of Central Florida	12.UNK	25,000
132154510300	University of Central Florida	12.UNK	14,702
139713C1313005	University of Central Florida	12.UNK	84,015
	•		
13-S7700-01-C1 (Prime#FA8650-13-C-5800)	Florida International University	12.UNK	24,857
14-01	University of Central Florida	12.UNK	591
14068	University of Central Florida	12.UNK	10
14-33/Prime W911NF-10-2-0076	University of Central Florida	12.UNK	93
14918	Florida State University	12.UNK	33,519
l4S0262	University of Central Florida	12.UNK	10,000
14-S2604-04-C26	University of Central Florida	12.UNK	33,446
8401	Florida State University	12.UNK	22,494
201200683	University of Central Florida	12.UNK	8,356
20121217	University of South Florida	12.UNK	7,274
201301027	University of Central Florida	12.UNK	743,422
201307027	University of Central Florida		
	,	12.UNK	59,995
280652A	University of Central Florida	12.UNK	103,676
283000524033874	Florida State University	12.UNK	30,879
3002531103	Florida State University	12.UNK	53,037
1200615663	University of Central Florida	12.UNK	12,917
1200870023	University of Central Florida	12.UNK	10,903
1228-7051	Florida State University	12.UNK	2,291
1440151362	University of Central Florida	12.UNK	154,081
1440335493	University of Central Florida	12.UNK	99,129
1440490215	University of Central Florida	12.UNK	95,504
	•		
1970-UCF-AFRL-7225	University of Central Florida	12.UNK	43,603
60549	University of Florida	12.UNK	4,767
66875C	University of Central Florida	12.UNK	76,917
57310	University of Florida	12.UNK	4,195
70719	University of Florida	12.UNK	49,913
30520	University of Florida	12.UNK	60,432
31919	University of Florida	12.UNK	3
8200158143	Florida State University	12.UNK	35,228
82062	University of Florida	12.UNK	35

EDERAL AWARDING AGENCY / WARD NUMBER	ADMINISTERING AGENCY	CFDA NUMBER	2013-2014 EXPENDITURES
82109	University of Florida	12.UNK	90
86908	University of Florida	12.UNK	6,108
87355	University of Florida	12.UNK	9,831
88117	University of Florida	12.UNK	3,250
88118	University of Florida	12.UNK	3,422
88353	University of Florida	12.UNK	6,300
88354	University of Florida	12.UNK	20,260
90381	University of Florida	12.UNK	445,271
90757	University of Florida	12.UNK	83,918
93006	University of Florida	12.UNK	4,384
94361	University of Florida	12.UNK	107,212
96314	University of Florida	12.UNK	44,228
96402	•	12.UNK	47,595
	University of Florida		
96918	University of Florida	12.UNK	30,836
97553	University of Florida	12.UNK	10,689
97582	University of Florida	12.UNK	152,088
97703	University of Florida	12.UNK	16,936
98946	University of Florida	12.UNK	60,462
99314	University of Florida	12.UNK	15,995
AR0003B	University of Central Florida	12.UNK	37,074
B3531	University of Central Florida	12.UNK	65,331
CA0116UCF2013	University of Central Florida	12.UNK	9,952
Contract No. N4 1756-12-C-4798	Florida International University	12.UNK	204,582
DOL-YES	University of Central Florida	12.UNK	4,053
EGO6389UCF	University of Central Florida	12.UNK	22,981
FA252110P0001	University of Central Florida	12.UNK	5,724
FA2521-11-P-0091	Florida State University	12.UNK	157
FA252111P0193	University of Central Florida	12.UNK	140
FA252112P0092	University of Central Florida	12.UNK	6,049
FA2521-12-P-0098	Florida State University	12.UNK	43,513
FA252113P0061	University of Central Florida	12.UNK	33,537
FA28230050M0S020	University of Florida	12.UNK	1,924
	•		
FA28230100M0S040	University of Florida	12.UNK	163,580
FA7022-12-C-0004	Florida State University	12.UNK	412
FA8650-13-C-1523	University of Central Florida	12.UNK	197,997
FA865013C1528	University of Central Florida	12.UNK	103,506
FA8650-13-C2427	University of Central Florida	12.UNK	52,846
FA8650-13-M-2329	University of Central Florida	12.UNK	9,757
FA86510080D00108/ 40	University of Florida	12.UNK	64,360
FA86510080D00108/025	University of Florida	12.UNK	23,552
FA86510080D00108/035	University of Florida	12.UNK	963
FA86510080D00108/036	University of Florida	12.UNK	12,504
FA86510120M00287	University of Florida	12.UNK	4,217
FA8651-13-M-0170	University of Central Florida	12.UNK	29,766
FA9550-14-C-0012	University of Central Florida	12.UNK	12,710
FSU-030414-1	Florida State University	12.UNK	12,891
GTS-S-13-024	Florida State University	12.UNK	167,326
GTS-S-14-167	Florida State University	12.UNK	5,630
HM15820100C00012	University of Florida	12.UNK	59,859
HT9404012010TS04	University of Florida	12.UNK	251
	University of Central Florida		
IPA	,	12.UNK	290,110
JHT12S0003	University of Central Florida	12.UNK	14,206
JHT13S0002	University of Central Florida	12.UNK	40,122
MATREX0036UCF01	University of Central Florida	12.UNK	212,408
MATSYSSA1212	University of Central Florida	12.UNK	36,971
MIT/Lincoln Lab	University of Florida	12.UNK	65,112
N/A	Florida State University	12.UNK	2,885
N0001412C0308	University of Central Florida	12.UNK	94,883
N00014-13-C-0157	Florida State University	12.UNK	1,312,880
N0014-11-C-0442	Florida State University	12.UNK	96,880
N001730130P00884	University of Florida	12.UNK	1,729
N0042114P0144P00001	University of Central Florida	12.UNK	24,149
N41756-13-C-3007	Florida International University	12.UNK	401,333
N41736-13-C-3007 N62271-12-M-1256	Florida International University	12.UNK 12.UNK	40,000
	•		
N66001-12-C-4195	Florida International University	12.UNK	212,494
N6833514C0072	University of Central Florida	12.UNK	11,699
NAFBA10130M00174	University of Florida	12.UNK	30,563
P010099181	Florida State University	12.UNK	15,039
P010156183	University of Central Florida	12.UNK	51,746

FEDERAL AWARDING AGENCY / AWARD NUMBER	ADMINISTERING AGENCY	CFDA NUMBER	2013-2014 EXPENDITURES
PO # 72190	University of Central Florida	12.UNK	58,807
PO # 9500011316	University of Central Florida	12.UNK	33,933
PO 35DK4001-P13-0003, Prime W9113M-12-C-004	Florida International University	12.UNK	5,250
PO#10070 (Prime# FA8650-12-1376 0001)	Florida International University	12.UNK	7,406
PO#2013-01027	University of Central Florida	12.UNK	87,900
PO16007900006 PO16546	University of Central Florida	12.UNK 12.UNK	57,831 121,018
PO 10040 POJN42856	University of Central Florida University of Central Florida	12.UNK 12.UNK	121,918 29,090
PRIMEN0001411M0190JOB9227	University of Central Florida	12.UNK	252
S00006600012U	University of Central Florida	12.UNK	17,846
S500411	University of Central Florida	12.UNK	27,027
S925001004	University of Central Florida	12.UNK	1,102
S95317MR008	University of Central Florida	12.UNK	37,874
S96000019/SRAS000901, Prime FA7014-12-C-1008	Florida International University	12.UNK	28,086
SCR1127711	University of Central Florida	12.UNK	129,202
SCR1127755 SI-2013-001	University of Central Florida Florida State University	12.UNK 12.UNK	148 17,930
SUB1113617MDT	University of Central Florida	12.UNK	9,827
SUB1126956	University of Central Florida	12.UNK	26,211
U380909012010	University of South Florida	12.UNK	76,227
UCF01NOV12	University of Central Florida	12.UNK	169,476
UCFPTS002	University of Central Florida	12.UNK	13,706
UF12261/Prime W912HZ10-2-0032	Florida International University	12.UNK	930
US DEPT OF DEFENSE/A	University of Florida	12.UNK	198,070
W15P7T-09-D-P013/TESS Task Order 0028 - S14-1	Florida International University	12.UNK	70,250
W18XWH0120P00268 W31P4Q-13-C-0030	University of Florida University of Central Florida	12.UNK 12.UNK	11,000 1,789
W5J9CQ11C0026	University of Central Florida	12.UNK	24,151
W81XWH0120P00550	University of Florida	12.UNK	148,347
W909MY-11-C-0062	University of Central Florida	12.UNK	157,286
W911NF-04-2-0016	Florida State University	12.UNK	1,144
W911NF1120020	University of Central Florida	12.UNK	66,447
W911NF-13P-0024	University of Central Florida	12.UNK	25,000
W911QX12C0035	University of Central Florida	12.UNK	29,000
W911QX12C0155	University of Central Florida	12.UNK 12.UNK	111,456
W911QX12C0180 W911QX13	University of Central Florida University of Central Florida	12.UNK 12.UNK	1,218 66,175
W911QX13C0052	University of Central Florida	12.UNK	746,419
W911QY0120P00268	University of Florida	12.UNK	17,848
W911QY-12-2-0004	Florida State University	12.UNK	65,408
W911SR-10-C-0017	University of South Florida	12.UNK	558,022
W911SR-10-C-0020	University of South Florida	12.UNK	17,980
W911SR-11-C-0017	University of South Florida	12.UNK	963,737
W912EP-10-D-0011 W912EP-14-P-0007	University of North Florida	12.UNK	21,172
W912HQ0080C00012	University of Central Florida University of Florida	12.UNK 12.UNK	25,496 14,433
W912HQ0080C00049	University of Florida	12.UNK	213,706
W912HQ0110C00008	University of Florida	12.UNK	124,603
W912HQ0110C00015	University of Florida	12.UNK	613,221
W912HQ0130C00046	University of Florida	12.UNK	24,668
W912HQ0140C00024	University of Florida	12.UNK	288
W912HZ0100200013	University of Florida	12.UNK	261,691
W912HZ0100200028	University of Florida	12.UNK	481,764
W912HZ0100200032 W912HZ0120200010	University of Florida University of Florida	12.UNK 12.UNK	2,655 80,832
W912HZ0120200011	University of Florida	12.UNK	89,466
W91CRB0100D00001	University of Florida	12.UNK	172,860
W91CRB08D0015	University of Central Florida	12.UNK	4,957,653
XGB-0-40646-01	University of South Florida	12.UNK	1,925
Total - U. S. Department of Defense		_	\$80,281,786
U. S. Department of Housing and Urban Development		_	
RP0130FL0002	University of Florida	14.506	45,438
106703	University of Florida	14.703	83,000
110346	University of Florida	14.703	28,883
96278	University of Florida	14.703	40,124
96956 Total - U. S. Department of Housing and Urban Development	University of Florida	14.UNK	4,380
		_	\$201,825

FEDERAL AWARDING AGENCY / AWARD NUMBER	ADMINISTERING AGENCY	CFDA NUMBER	2013-2014 EXPENDITURES
U. S. Department of the Interior			
L08AC13131	University of North Florida	15.224	272
L11AC20267	Florida Atlantic University	15.232	10,241
P06AC00047/H5000065040/P12AC11125/R529812	Florida International University	15.232	60,537
271220A	Florida State University	15.423	80,032
M12AC00019	Florida State University	15.423	54,735
M13AC00012	University of Florida	15.424	642,795
105341	University of Florida	15.605	131,004
86220	University of Florida	15.605	217,064
95448	University of Florida	15.605	32,535
F12AP01104	University of Florida	15.608	4,482
401817G016	University of Florida	15.615	9,613
86160	University of Florida	15.615	8
F13AC00765	University of Florida	15.615	5,442
STURGEON EDNA 15-615	University of West Florida	15.615	23,129
F12AP01052	University of Florida	15.621	7,359
074012524032403	Florida State University	15.634	54
10064	Florida State University	15.634	35
101430	University of Florida	15.634	48,233
106192	University of Florida	15.634	4,018
110424	University of Florida	15.634	32,377
13058	University of West Florida	15.634	25,053
13061	University of Central Florida	15.634	5,517
13063	University of Central Florida	15.634	9,494
13065	Florida State University	15.634	40,738
63484	University of Florida	15.634	1,446
82615	University of Florida	15.634	381
89639	University of Florida	15.634	35,963
93213	University of Florida	15.634	48,900
95213 96520	University of Florida	15.634	28,926
FWC13062	University of North Florida	15.634	22,702
UF11059	<u> </u>		
	University of Central Florida	15.634	1,420
F12AP000875	Florida Gulf Coast University	15.645	84
F10AP00212	University of Central Florida	15.650	38,198
F11AC00615	University of Florida	15.650	86,974
F11AC01121	University of Central Florida	15.650	50,353
F12AC01244	Florida Atlantic University	15.650	14,681
F12AC01245	University of Florida	15.650	27,817
F12AC01508	Florida International University	15.650	18,445
F13AC00020	University of Florida	15.650	45,546
F13AC00837	University of Florida	15.650	9,684
113101	University of Florida	15.657	503
40181AG022	University of Central Florida	15.657	481
F10AP00141	University of Florida	15.657	11,135
F11AC001254	Florida State University	15.657	985
F11AP00120	University of Florida	15.657	20,169
F11AP00168	Florida Gulf Coast University	15.657	4,140
F11AP00174	University of Florida	15.657	2,629
F11AP00178	University of Florida	15.657	6,457
F11AP00624	Florida Gulf Coast University	15.657	12,702
F12AC00085	University of Florida	15.657	15,525
F12AC00941	Florida State University	15.657	28,800
F12AP00505	University of Central Florida	15.657	26,878
F12AC00682	University of Florida	15.669	40,545
F12AC01370	Florida State University	15.669	15,925
F12AC01371	University of Florida	15.669	35,060
F13AC00756	Florida State University	15.669	28,411
F13AC00758	University of Florida	15.669	34,912
FL3AC00926	University of Florida	15.669	10,247
G11AP20072	University of Florida	15.805	46,694
UF-EIES-1104014-FAU;P#00092918	Florida Atlantic University	15.805	4,964
USM-GR05064-001	University of West Florida	15.805	696
05ERAG0026/G05AC0007	University of Central Florida	15.808	501,039
06WRSA0388	University of Florida	15.808	12,995
G07AC0010	University of South Florida	15.808	31,441
G09AC00073000010PP00	University of Florida	15.808	46,953
		10.000	70,000
G10AC00011	Florida Atlantic University	15.808	22,036

EDERAL AWARDING AGENCY / WARD NUMBER	ADMINISTERING AGENCY	CFDA NUMBER	2013-2014 EXPENDITURE
G11AC20337	Florida Atlantic University	15.808	78,244
G11AC20357	Florida International University	15.808	21,344
G11AC20428	University of Florida	15.808	1
G11AC20488	University of Florida	15.808	58,254
G11AC20491	Florida Atlantic University	15.808	187,053
G11AC20539	University of Florida	15.808	88,699
G12AC20122	University of Florida	15.808	98,007
G12AC20195	University of Florida	15.808	147,128
G12AC20223	University of South Florida	15.808	1,077,872
G12AC20345	University of Florida	15.808	1,789
G12AC20350	University of Florida	15.808	16,042
G12AC20479	University of Florida	15.808	15,663
G12PA00026	University of Florida	15.808	7,270
	University of Florida	15.808	6,505
G13AC00190			
G13AC00328	Florida State University	15.808	11,842
G13AC00329	University of Florida	15.808	14,907
G13AC00331	University of Florida	15.808	27,098
G13AC00334	University of Florida	15.808	9,212
G12AC20240	Florida State University	15.810	2,460
G13AC00202	Florida State University	15.810	15,103
115929	University of Florida	15.812	5,144
115934	University of Florida	15.812	924
G10AC004330000101400	University of Florida	15.812	123,908
G10AC00619000010F800	University of Florida	15.812	74,232
G11AC20399	University of Florida	15.812	14,764
G11AC20401	University of Florida	15.812	14,923
G11AC20402	University of Florida	15.812	12,775
G11AC20403	University of Florida	15.812	4,693
G12AC0164	University of Florida	15.812	16,779
G12AC20092	University of Florida	15.812	36,092
G12AC20196	University of Florida	15.812	2,485
G12AC20267	University of Florida	15.812	77,428
G12AC20321	University of Florida	15.812	44,844
G12AC20321	University of Florida	15.812	16,175
	•		
G12AC20324	University of Florida	15.812	11,171
G12AC20358	University of Florida	15.812	17,610
G13AC00225	University of Florida	15.812	18,627
G13AC00286	University of Florida	15.812	6,626
2012-2599-01	Florida State University	15.820	16,355
2014-0322-01	Florida State University	15.820	58,770
P13AC00928	University of Florida	15.916	9,240
P13AC00929/H5000-06-0103	Florida Atlantic University	15.916	9,242
26275 Florida	Florida International University	15.945	13,437
P06AC00051/H5000065040 / P12AC50201 / R5298	Florida International University	15.945	9,474
P11AT51041	Florida State University	15.945	83
P11AT51099	Florida State University	15.945	10,655
P12AT50917/P12AC71328	University of Central Florida	15.945	17,242
P13AC00707	Florida International University	15.945	107,348
P13AC01337	University of Florida	15.945	9,977
P14AC00383	University of Central Florida	15.945	363
AGREEMENT P13AC01311	Florida Atlantic University	15.954	1,629
P06AC00025/J5299100008	Florida International University	15.954	7,515
P06AC00026/P11AT10022	Florida International University	15.954	159,244
P06AC00031/P11AT50508	Florida International University	15.954	84,034
P06AC00032/P11AT50508	Florida International University	15.954	40,538
	•		
P06AC00033/P11AT50562	Florida International University	15.954	104,329
P06AC00034/P11AT50647	Florida International University	15.954	614,809
P06AC00036	University of Florida	15.954	74,038
P06AC00041/P11AT51029	Florida International University	15.954	9,400
P06AC00043/P12AC10563	Florida International University	15.954	160,346
P07AC00052J2117072885/H5000060104	Florida International University	15.954	30,988
P07AC00061/J2117072808	Florida International University	15.954	53,166
P09AC00314/J5284090001	Florida International University	15.954	11,800
P09AC00319/J2117094426	Florida International University	15.954	3,525
P10AC00556/J5298100008	Florida International University	15.954	106,972
P10AC00587/J5298100011	Florida International University	15.954	517
P11AT50919/P06AC00039	Florida International University	15.954	50,566
P13AC001128	Florida International University	15.954	79,404
	i ionaa intornational Oniversity	10.00	10,707

FEDERAL AWARDING AGENCY / AWARD NUMBER	ADMINISTERING AGENCY	CFDA NUMBER	2013-2014 EXPENDITURES
P13AC01271	Florida International University	15.954	32,145
069000520034967	Florida State University	15.UNK	25,740
111042	University of Florida	15.UNK	33,785
206000028	University of Central Florida	15.UNK	466,257
9500010738	University of Central Florida	15.UNK	192,072
CESUH500007040	University of Central Florida	15.UNK	11,844
F10PX79464	University of Florida	15.UNK	3,884
F11PX04150 F12PX03144	University of Florida	15.UNK	921
F13AP00570	University of Central Florida University of Florida	15.UNK 15.UNK	43,038 7,912
G09PA00002	University of Florida	15.UNK	4
G13PX00366	University of Florida	15.UNK	36,510
G13PX01669	University of South Florida	15.UNK	23,153
H5000070400	University of Central Florida	15.UNK	2,891
H5281050136	University of Florida	15.UNK	2,603
J2117 07 298	University of Florida	15.UNK	8
M12PC00003	Florida State University	15.UNK	294,971
Master / TA 2013-2	Florida State University	15.UNK	32,873
Master Agreement	Florida State University	15.UNK	7,824
NPS George M Wright Climate Change Fellowship	Florida International University	15.UNK	4,789
P06AC00048	University of Florida	15.UNK	21,752
P10AC00588	University of Florida	15.UNK	39,846
P10AC00602	University of Florida	15.UNK	13,098
P10AC00608 P11AC90492	University of Florida University of Florida	15.UNK 15.UNK	9,963 32,975
P11AC91148	University of Florida	15.UNK	32,923
P11AC91273	University of Florida	15.UNK	4,853
P11AC91277	University of Florida	15.UNK	2,212
P12AC10565	University of Florida	15.UNK	21,700
P13AC01273	Florida State University	15.UNK	2,498
P5363080062	University of Florida	15.UNK	202
Prime Award No: J5296-10-0001	Florida International University	15.UNK	3,106
R01569	University of South Florida	15.UNK	63,302
Total - U. S. Department of the Interior U. S. Department of Justice		-	\$8,680,671
Reference: 14732	Florida International University	16.300	2,229
101045	University of Florida	16.560	740
2006IJCXK007	Florida Department of Corrections	16.560	57,640
2008-04381-15-00-DT	University of South Florida	16.560	19,932
2008DNBXK007	University of Central Florida	16.560	854
2009DNBXK179	University of Central Florida	16.560	36,627
2009DNBXK227	University of Central Florida	16.560	114,501
2009DNBXK255	University of Central Florida	16.560	22,407
2010DNBXK139 2010-DN-BX-K179	University of Central Florida Florida International University	16.560 16.560	82,055 96,830
2010-DN-BX-K204	Florida International University	16.560	32,020
2010-DN-BX-K264	Florida International University	16.560	26,362
2010DNBXK273	University of Central Florida	16.560	26,127
2011-DN-BX-K531	Florida International University	16.560	75,023
2011DNBXK539	University of Central Florida	16.560	124,571
2011DNBXK553	University of Central Florida	16.560	73,163
2011-DN-BX-K559	Florida International University	16.560	10,120
2011-MU-BX-0006	Florida Department of Corrections	16.560	198,154
2011-NE-BX-K550	Florida International University	16.560	94,867
2012-DN-BX-K018	Florida International University	16.560	66,285
2012DNBXK021	University of Central Florida	16.560	4,899
2012DNBXK027	University of Central Florida	16.560	41,519
2012-DN-BX-K048 2012R2CK005	Florida International University University of Central Florida	16.560 16.560	83,832 81,270
2012R2CK005 2012R2CX0006	University of Central Florida University of Central Florida	16.560	81,270 89,163
2012-SJ-BX-K001	University of South Florida	16.560	110,775
2013-001	University of Central Florida	16.560	21,025
2013-DN-BX-K002	University of South Florida	16.560	285,375
2013DNBXK006	University of Central Florida	16.560	16,149
2013-DN-BX-K025	University of Central Florida	16.560	42,375
2013-DN-BX-K032	Florida International University	16.560	48,391
2013-R2-CX-0009	Florida State University	16.560	33,927
2013R2CXK008	University of Central Florida	16.560	8,847

FEDERAL AWARDING AGENCY / AWARD NUMBER	ADMINISTERING AGENCY	CFDA NUMBER	2013-2014 EXPENDITURES
43210213168	University of Central Florida	16.560	28,674
C2724	Florida State University	16.560	109,396
Contract ID#PH-14-112-001	Florida International University	16.560	14,065
2012-IJ-CX-007	Florida International University	16.562	14,624
V12162	University of Central Florida	16.575	10,351
142001524031158	Florida State University	16.580	16,497
142001524031289	Florida State University	16.580	17,078
R20130393	Florida State University	16.585	4,569
141010524032436	Florida State University	16.590	58,734
998312	Florida State University	16.609	425
UF13109	University of West Florida	16.726	59,900
CONTRACT 11-331	Florida Atlantic University	16.738	32,613
41183	University of Central Florida	16.UNK	4,111
79151	University of Florida	16.UNK	1,872
PO348666	Florida State University	16.UNK	49,666
Subaward No. 2014054558 / Prime No. J-FBI-10-00	Florida International University	16.UNK	98,366
Subaward No. 26-3002-4131 / Prime No. J-FBI-10-0	Florida International University	16.UNK	41,913
Total - U. S. Department of Justice			\$2,590,908
U. S. Department of Labor			
UCF 19108002/UCF01-0000214803	University of West Florida	17.261	2,726
HG-22727-12-60-A	University of West Florida	17.268	373,964
HG227291260A12	University of Central Florida	17.268	1,164,213
IF-23244-12-60-A-12	Florida International University	17.283	2,653
HG277031260A12	University of Central Florida	17.UNK	48,335
Total - U. S. Department of Labor	•		\$1,591,891
U. S. Department of State			
FY14-YALI-FIU-01	Florida International University	19.009	25,724
SECAAS12GR123JM	University of Central Florida	19.014	42,504
S-ECAAS-12-GR-146 (JM)	Florida International University	19.014	12,922
PGAP210877	University of Central Florida	19.017	13,213
FY13TEAUCF01 PRIME: SECA	University of Central Florida	19.408	182,802
S-LMAQM-10-GR-040	Florida International University	19.430	91,169
SINLEC10GR0047, A001	Florida International University	19.703	975,131
SFSP / NSLA (42 USC 1751-69h)	Florida International University	19.750	205,565
S-LMAQM-13-GR-1271	Florida International University	19.750	93,708
2010P043406000	University of Central Florida	19.UNK	5,883
91459	University of Florida	19.UNK	36,104
96541	University of Florida	19.UNK	10,989
S0571500100GR046	University of Florida	19.UNK	33,301
SC 53783-6271-46	University of South Florida	19.UNK	1,242
Total - U. S. Department of State	Silversity of South Florida	10.01110	\$1,730,257
U. S. Department of Transportation			
13G007	University of Central Florida	20.108	00.072
13G007 100C0CST0UFL 0002	University of Central Florida University of Florida		90,072
100C0CST0UFL 0002 100C0CST0UFL 0003	University of Florida	20.109 20.109	6,260 20,590
10-C-CST-FSU			
10CCSTUCF002	Florida State University	20.109 20.109	93,187 387
	University of Central Florida University of Central Florida		
10CCSTUCF08 12-C-AM-FIU	,	20.109	47,025
283000540030588	Florida International University	20.109	92,048
	Florida State University	20.109	36,217
DTFH6109H00012	University of Central Florida	20.200	442,754
LTRC Project #12-2PF, SIO #30000540	Florida International University	20.200	3,544
SHRP L-38(C), Prime DTFH61-06-H-00009	Florida International University	20.200	227,414
101306	University of Florida	20.205	4,162
102039	University of Florida	20.205	42,772
102139	University of Florida	20.205	153,899
102146	University of Florida	20.205	140
102513	University of Florida	20.205	43,105
102730	University of Florida	20.205	20,527
103662	University of Florida	20.205	19,516
104311	University of Florida	20.205	101,093
104744	University of Florida	20.205	109,599
104746	University of Florida	20.205	2,610
105400	University of Florida	20.205	5,712

FEDERAL AWARDING AGENCY / AWARD NUMBER	ADMINISTERING AGENCY	CFDA NUMBER	2013-2014 EXPENDITURES
105593	University of Florida	20.205	66,986
105642	University of Florida	20.205	67,165
105769	University of Florida	20.205	41,515
105770	University of Florida	20.205	53,362
106180	University of Florida	20.205	139
106182	University of Florida	20.205	240
107359	University of Florida	20.205	849
107652	University of Florida	20.205	77,604
109713	University of Florida	20.205	27,358
110686	University of Florida	20.205	38,160
112484	University of Florida	20.205	14,485
113276	University of Florida	20.205	9,373
113277	University of Florida	20.205	35,450
113885	University of Florida	20.205	69,221
	-		
114038	University of Florida	20.205	14,422
114275	University of Florida	20.205	40,450
114669	University of Florida	20.205	10,241
59020	University of Florida	20.205	105
87294	University of Florida	20.205	89,368
92791	University of Florida	20.205	4,103
Agreement 12-0041	University of South Florida	20.205	32,190
BDK84 977-16	University of South Florida	20.205	74,548
BDK84 977-17	University of South Florida	20.205	11,530
BDK84 977-22	University of South Florida	20.205	113,966
BDK84 977-23	<u> </u>		
	University of South Florida	20.205	116,712
BDV 34 TWO 977-01	University of North Florida	20.205	44,260
BDV24	University of Central Florida	20.205	59,020
BDV24TWO97702	University of Central Florida	20.205	23,049
BDV30 977-06	Florida State University	20.205	12,908
BDV30 977-09	Florida State University	20.205	8,812
BDV30 TWO #03	Florida State University	20.205	7,748
BDV30 TWO 307-01	Florida State University	20.205	23,325
BDV30 TWO 931-18	Florida State University	20.205	45,517
BDV30 TWO 977-02	Florida State University	20.205	258
	•		
BDV30 TWO 977-07	Florida State University	20.205	21,286
GCB 1374	University of South Florida	20.205	78,727
HR 15-43	University of South Florida	20.205	64,851
Signed Agreement	University of South Florida	20.205	12,061
UF-EIES-1304021-UNF / 00094523	University of North Florida	20.205	2,131
UFOER00010155	University of North Florida	20.205	7,251
DTFH64-13-G00057	Florida State University	20.215	5,010
DTFH64-13-G-00174	Florida International University	20.215	10,000
DTFH64-13-G-00175	Florida International University	20.215	7,500
DTFH64-13-G-00176	Florida International University	20.215	5,000
DTFH64-13-G00177	Florida International University	20.215	5,000
	,		
DTFH64-13-G-00179	Florida International University	20.215	3,000
DTFH-64-13-H-00178	Florida International University	20.215	3,000
Task Order 111	University of South Florida	20.215	1,786
BDV30 TWO 943-05	Florida State University	20.509	177,216
CFDA #20.509	Florida International University	20.509	38,154
FL-26-7012-00	University of South Florida	20.514	6,211
FL-26-7111-01	University of South Florida	20.514	95,725
FL-26-7113-00	University of South Florida	20.514	377,967
FL-26-7114-00	University of South Florida	20.514	38,503
FL-26-7117	University of South Florida	20.514	383,561
			102,567
FL-26-7121	University of South Florida	20.514	,
FL-79-7117-00	University of South Florida	20.514	261,536
Subcontract 216691	University of South Florida	20.514	51,137
G186-11-W3432	University of South Florida	20.520	156,821
104720	University of Florida	20.600	57,391
104745	University of Florida	20.600	293,974
104797	University of Florida	20.600	29,548
107826	University of Florida	20.600	95,501
107837	University of Florida	20.600	80,654
	· · · · · · · · · · · · · · · · · · ·		
111878	University of Florida	20.600	39,714
AQS16	Florida State University	20.600	97,895
AR674	Florida State University	20.600	78,358
xzcvAQS40	Florida State University	20.600	84,220

EDERAL AWARDING AGENCY / WARD NUMBER	ADMINISTERING AGENCY	CFDA NUMBER	2013-2014 EXPENDITURE
104282	University of Florida	20.610	29,189
105364	University of Florida	20.610	34,014
AR661	Florida State University	20.610	293,967
DTRT070G00055	University of Florida	20.701	5,692
DTRT120G0UTC04	University of Florida	20.701	1,668,305
DTRT12-G-UTC22	ž .		
	University of South Florida	20.701	873,252
DTRT12-G-UTC22 Mod 1	University of South Florida	20.701	994,231
DTRT13-G-UTC41	Florida International University	20.701	86,995
DTRT13-G-UTC42	Florida State University	20.701	219,132
DTRT13GUTC51	University of Central Florida	20.701	502,766
DTRT13-G-UTC56	University of South Florida	20.701	129,655
R01714	Florida A & M University	20.701	21,653
R01715	University of North Florida	20.701	15,803
RC614-G2	Florida International University	20.701	367,349
RC614G3	University of Central Florida	20.701	205,524
Subagreement #2117-9050-02-B	Florida International University	20.701	110,275
JF-EIES-1200011-FIU	Florida International University	20.701	17,153
JF-EIES-1200011-FIU Task Order # 007	Florida International University	20.701	7,426
JF-EIES-1200011-FIU Task Order #001	Florida International University	20.701	30,758
JF-EIES-1200011-110 Task Order #001	Florida International University	20.701	25,235
JF-EIES-1200011-110 Task Order #002	Florida International University	20.701	6,944
JF-EIES-1200011-FIU Task Order #004	Florida International University	20.701	27,349
JF-EIES-1200011-FIU Task Order #008	Florida International University	20.701	40,168
VD00546058	University of Central Florida	20.701	2,040
100219	University of Florida	20.UNK	12,346
100841	University of Florida	20.UNK	47,057
100992	University of Florida	20.UNK	114,150
104124	University of Florida	20.UNK	5,637
106201	University of Florida	20.UNK	171,886
106717	University of Florida	20.UNK	18,911
107595	University of Florida	20.UNK	24,748
107596	University of Florida	20.UNK	1,024
108015	University of Florida	20.UNK	93,560
108141	University of Florida	20.UNK	20,609
108204	University of Florida	20.UNK	76,874
	ž .		
108333	University of Florida	20.UNK	41,515
08334	University of Florida	20.UNK	756
108336	University of Florida	20.UNK	35,781
108890	University of Florida	20.UNK	37,945
109700	University of Florida	20.UNK	940
10349	University of Florida	20.UNK	22,505
12677	University of Florida	20.UNK	9,861
13180	University of Florida	20.UNK	13,508
14223	University of Florida	20.UNK	4,656
14986	University of Florida	20.UNK	2,460
15816	University of Florida	20.UNK	3,559
15827	University of Florida	20.UNK	2,585
4404	University of Central Florida	20.UNK	13,977
4432	University of Florida	20.UNK	1,483
743-01	University of South Florida	20.UNK	385,273
	•		,
7576	University of Florida	20.UNK	116
2953	University of Florida	20.UNK	40,011
500037536	University of Central Florida	20.UNK	161
7322	University of Florida	20.UNK	4,263
7888	University of Florida	20.UNK	448
8115	University of Florida	20.UNK	27,183
8488	University of Florida	20.UNK	23,415
8592	University of Florida	20.UNK	42,432
0669	University of Florida	20.UNK	28,145
2335	University of Florida	20.UNK	20,548
2440	University of Florida	20.UNK	42,085
	ž .		
2441	University of Florida	20.UNK	82,894
2545	University of Florida	20.UNK	16,156
2728	University of Florida	20.UNK	14,056
3021	University of Florida	20.UNK	24,322
3498	University of Florida	20.UNK	26,504
3661	University of Florida	20.UNK	26,776
93714	University of Florida	20.UNK	9,540
13/ 1 4			

FEDERAL AWARDING AGENCY / AWARD NUMBER	ADMINISTERING AGENCY	CFDA NUMBER	2013-2014 EXPENDITURES
93817	University of Florida	20.UNK	13,469
93879	University of Florida	20.UNK	15,216
94522	University of Florida	20.UNK	2,149
94523	University of Florida	20.UNK	5,834
94759	University of Florida	20.UNK	70,825
95437	University of Florida	20.UNK	4,022
96537	University of Florida	20.UNK	13,417
96841	University of Florida	20.UNK	99,924
97662	University of Florida	20.UNK	22,418
97701	University of Central Florida	20.UNK	10,842
97964	University of Florida	20.UNK	25,833
97965	University of Florida	20.UNK	26,069
98039	University of Florida	20.UNK	114,389
98299	University of Florida	20.UNK	25,910
98600	University of Florida	20.UNK	5,597
98802	University of Florida	20.UNK	37,372
98974	University of Florida	20.UNK	20,938
BDV24	University of Central Florida	20.UNK	9,114
BDV30 TWO 977-02	Florida State University	20.UNK	44,465
DTFH61-12-D-00020 (STOL)	Florida International University	20.UNK	8,111
UF-EIES-1300011-FIU Proj #00108204	Florida International University	20.UNK	23,459
Work Order 1	University of South Florida	20.UNK	850
Total - U. S. Department of Transportation	•	-	\$13,557,250
U. S. Office of Personnel Management		-	\$13,337,230
· ·		07.004	
TVAREF Total - U. S. Office of Personnel Management	University of South Florida	27.001	3,289 \$3,289
U. S. General Services Administration			
GSA Surplus	University of Florida	39.003	5,159
Total - U. S. General Services Administration	,	-	\$5,159
Library of Congress			
GA10C0011	University of Central Florida	42.UNK	137,312
Total - Library of Congress		-	\$137,312
National Aeronautics and Space Administration			
•	University of Florida	43 001	27 350
103940	University of Florida University of Florida	43.001 43.001	27,350 73.056
103940 105893	University of Florida	43.001	73,056
103940 105893 107952	University of Florida University of Florida	43.001 43.001	73,056 7,103
103940 105893 107952 110382	University of Florida University of Florida University of Florida	43.001 43.001 43.001	73,056 7,103 79,419
103940 105893 107952 110382 112831	University of Florida University of Florida University of Florida University of Florida	43.001 43.001 43.001 43.001	73,056 7,103 79,419 2,797
103940 105893 107952 110382 112831 113954	University of Florida University of Florida University of Florida University of Florida Florida State University	43.001 43.001 43.001 43.001 43.001	73,056 7,103 79,419 2,797 21,493
103940 105893 107952 110382 112831	University of Florida University of Florida University of Florida University of Florida	43.001 43.001 43.001 43.001 43.001 43.001	73,056 7,103 79,419 2,797 21,493 188,246
103940 105893 107952 110382 112831 113954 6027986744768A 6134601	University of Florida University of Florida University of Florida University of Florida Florida State University University of Central Florida University of Central Florida	43.001 43.001 43.001 43.001 43.001 43.001 43.001	73,056 7,103 79,419 2,797 21,493 188,246 12,855
103940 105893 107952 110382 112831 113954 6027986744768A	University of Florida University of Florida University of Florida University of Florida Florida State University University of Central Florida	43.001 43.001 43.001 43.001 43.001 43.001	73,056 7,103 79,419 2,797 21,493 188,246
103940 105893 107952 110382 112831 113954 6027986744768A 6134601 GO3014009A	University of Florida University of Florida University of Florida University of Florida Florida State University University of Central Florida University of Central Florida University of Florida	43.001 43.001 43.001 43.001 43.001 43.001 43.001 43.001 43.001	73,056 7,103 79,419 2,797 21,493 188,246 12,855 4,664 111,244
103940 105893 107952 110382 112831 113954 6027986744768A 6134601 GO3014009A NNA14AB05A	University of Florida University of Florida University of Florida University of Florida Florida State University University of Central Florida University of Central Florida University of Florida University of Florida University of Florida	43.001 43.001 43.001 43.001 43.001 43.001 43.001 43.001	73,056 7,103 79,419 2,797 21,493 188,246 12,855 4,664
103940 105893 107952 110382 112831 113954 6027986744768A 6134601 GO3014009A NNA14AB05A NNX09AB35G	University of Florida Florida State University University of Central Florida University of Florida	43.001 43.001 43.001 43.001 43.001 43.001 43.001 43.001 43.001 43.001	73,056 7,103 79,419 2,797 21,493 188,246 12,855 4,664 111,244 37,025
103940 105893 107952 110382 112831 113954 6027986744768A 6134601 GO3014009A NNA14AB05A NNX09AB35G NNX09AB79G	University of Florida Florida State University University of Central Florida University of Florida	43.001 43.001 43.001 43.001 43.001 43.001 43.001 43.001 43.001 43.001	73,056 7,103 79,419 2,797 21,493 188,246 12,855 4,664 111,244 37,025 39,267
103940 105893 107952 110382 112831 113954 6027986744768A 6134601 GO3014009A NNA14AB05A NNX09AB35G NNX09AB79G NNX09AC43G	University of Florida Florida State University University of Central Florida University of Florida University of Florida University of Central Florida University of Florida University of Florida University of Florida Florida State University	43.001 43.001 43.001 43.001 43.001 43.001 43.001 43.001 43.001 43.001 43.001	73,056 7,103 79,419 2,797 21,493 188,246 12,855 4,664 111,244 37,025 39,267 10,038
103940 105893 107952 110382 112831 113954 6027986744768A 6134601 GO3014009A NNA14AB05A NNX09AB35G NNX09AB79G NNX09AC43G NNX09AC43G	University of Florida Florida State University University of Central Florida University of Florida University of Florida University of Central Florida University of Florida Florida State University University of Florida	43.001 43.001 43.001 43.001 43.001 43.001 43.001 43.001 43.001 43.001 43.001 43.001 43.001	73,056 7,103 79,419 2,797 21,493 188,246 12,855 4,664 111,244 37,025 39,267 10,038 98,643
103940 105893 107952 110382 112831 113954 6027986744768A 6134601 GO3014009A NNA14AB05A NNX09AB35G NNX09AB79G NNX09AB79G NNX09AC43G NNX09AK29G NNX09AM41G	University of Florida University of Florida University of Florida University of Florida Florida State University University of Central Florida University of Central Florida University of Central Florida Florida State University University of Florida University of Florida	43.001 43.001 43.001 43.001 43.001 43.001 43.001 43.001 43.001 43.001 43.001 43.001 43.001 43.001	73,056 7,103 79,419 2,797 21,493 188,246 12,855 4,664 111,244 37,025 39,267 10,038 98,643 86,505
103940 105893 107952 110382 112831 113954 6027986744768A 6134601 GO3014009A NNA14AB05A NNX09AB35G NNX09AB79G NNX09AC43G NNX09AC43G NNX09AK29G NNX09AM41G NNX09AP06G	University of Florida University of Florida University of Florida University of Florida Florida State University University of Central Florida University of Central Florida University of Central Florida Florida State University University of Florida University of Florida University of Florida	43.001 43.001 43.001 43.001 43.001 43.001 43.001 43.001 43.001 43.001 43.001 43.001 43.001 43.001 43.001	73,056 7,103 79,419 2,797 21,493 188,246 12,855 4,664 111,244 37,025 39,267 10,038 98,643 86,505 46,724
103940 105893 107952 110382 112831 113954 6027986744768A 6134601 GO3014009A NNA14AB05A NNX09AB35G NNX09AB79G NNX09AC43G NNX09AC43G NNX09AK29G NNX09AM41G NNX09AP06G NNX09AP06G NNX09AU67G	University of Florida University of Florida University of Florida University of Florida Florida State University University of Central Florida University of Central Florida University of Florida Florida State University University of Florida	43.001 43.001 43.001 43.001 43.001 43.001 43.001 43.001 43.001 43.001 43.001 43.001 43.001 43.001 43.001	73,056 7,103 79,419 2,797 21,493 188,246 12,855 4,664 111,244 37,025 39,267 10,038 98,643 86,505 46,724 251,685
103940 105893 107952 110382 112831 113954 6027986744768A 6134601 GO3014009A NNA14AB05A NNX09AB35G NNX09AB79G NNX09AC43G NNX09AC43G NNX09AK29G NNX09AM41G NNX09AP06G NNX09AP06G NNX09AU67G NNX09AU67G NNX10AC75G	University of Florida University of Florida University of Florida University of Florida Florida State University University of Central Florida University of Central Florida University of Florida Florida State University University of Florida	43.001 43.001 43.001 43.001 43.001 43.001 43.001 43.001 43.001 43.001 43.001 43.001 43.001 43.001 43.001 43.001 43.001	73,056 7,103 79,419 2,797 21,493 188,246 12,855 4,664 111,244 37,025 39,267 10,038 98,643 86,505 46,724 251,685 76,686
103940 105893 107952 110382 112831 113954 6027986744768A 6134601 GO3014009A NNA14AB05A NNX09AB35G NNX09AB79G NNX09AC43G NNX09AK29G NNX09AW41G	University of Florida University of Florida University of Florida University of Florida Florida State University University of Central Florida University of Central Florida University of Florida Florida State University University of Florida Florida University of Florida University of Florida University of Florida	43.001 43.001 43.001 43.001 43.001 43.001 43.001 43.001 43.001 43.001 43.001 43.001 43.001 43.001 43.001 43.001 43.001 43.001 43.001	73,056 7,103 79,419 2,797 21,493 188,246 12,855 4,664 111,244 37,025 39,267 10,038 98,643 86,505 46,724 251,685 76,686 15,363
103940 105893 107952 110382 112831 113954 6027986744768A 6134601 GO3014009A NNA14AB05A NNX09AB35G NNX09AB79G NNX09AC43G NNX09AC43G NNX09AM41G NNX09AM41G NNX09AW41G NNX09AU67G NNX09AU67G NNX10AC75G NNX10AG34G NNX10AG76G	University of Florida University of Florida University of Florida University of Florida Florida State University University of Central Florida University of Central Florida University of Florida Florida State University University of Florida University of Florida University of Florida University of Central Florida University of Central Florida Florida International University Florida State University	43.001 43.001 43.001 43.001 43.001 43.001 43.001 43.001 43.001 43.001 43.001 43.001 43.001 43.001 43.001 43.001 43.001 43.001 43.001 43.001	73,056 7,103 79,419 2,797 21,493 188,246 12,855 4,664 111,244 37,025 39,267 10,038 98,643 86,505 46,724 251,685 76,686 15,363 72,037
103940 105893 107952 110382 112831 113954 6027986744768A 6134601 GO3014009A NNA14AB05A NNX09AB35G NNX09AB79G NNX09AC43G NNX09AC43G NNX09AK29G NNX09AM41G NNX09AM41G NNX09AU67G NNX09AU67G NNX10AC75G NNX10AC75G NNX10AG34G NNX10AG34G NNX10AG76G NNX10AG76G NNX10AG86G	University of Florida University of Florida University of Florida University of Florida Florida State University University of Central Florida University of Florida Florida International University Florida State University	43.001 43.001	73,056 7,103 79,419 2,797 21,493 188,246 12,855 4,664 111,244 37,025 39,267 10,038 98,643 86,505 46,724 251,685 76,686 15,363 72,037 2,650
103940 105893 107952 110382 112831 113954 6027986744768A 6134601 GO3014009A NNA14AB05A NNX09AB35G NNX09AB79G NNX09AC43G NNX09AK29G NNX09AM41G NNX09AM41G NNX09AU67G NNX09AU67G NNX10AC75G NNX10AG34G NNX10AG36G NNX10AG36G NNX10AG36G NNX10AG36G NNX10AG36G NNX10AG37G	University of Florida University of Florida University of Florida University of Florida Florida State University University of Central Florida University of Florida Florida International University Florida State University Florida State University	43.001 43.001	73,056 7,103 79,419 2,797 21,493 188,246 12,855 4,664 111,244 37,025 39,267 10,038 98,643 86,505 46,724 251,685 76,686 15,363 72,037 2,650 15,986
103940 105893 107952 110382 112831 113954 6027986744768A 6134601 GO3014009A NNA14AB05A NNX09AB35G NNX09AB35G NNX09AB79G NNX09AC43G NNX09AK29G NNX09AM41G NNX09AM41G NNX09AP06G NNX09AP06G NNX09AU67G NNX10AC75G NNX10AC75G NNX10AG34G NNX10AG36G NNX10AG37G NNX10AG37G NNX10AM01H	University of Florida University of Florida University of Florida University of Florida Florida State University University of Central Florida University of Florida Florida University of Florida University of Florida University of Florida Florida International University Florida State University Florida State University Florida State University Florida State University Daytona State College	43.001 43.001	73,056 7,103 79,419 2,797 21,493 188,246 12,855 4,664 111,244 37,025 39,267 10,038 98,643 86,505 46,724 251,685 76,686 15,363 72,037 2,650 15,986 1,000
103940 105893 107952 110382 112831 113954 6027986744768A 6134601 GO3014009A NNA14AB05A NNX09AB35G NNX09AB35G NNX09AB79G NNX09AC43G NNX09AK29G NNX09AM41G NNX09AM41G NNX09AP06G NNX09AP06G NNX09AP06G NNX10AG76G NNX10AG76G NNX10AG34G NNX10AG36G NNX10AG37G NNX10AG37G NNX10AG37G NNX10AG37G NNX10AG37G NNX10AG37G NNX10AM01H NNX10AM01H	University of Florida University of Florida University of Florida University of Florida Florida State University University of Central Florida University of Central Florida University of Florida Florida State University University of Florida Florida University of Florida University of Florida University of Florida University of Florida Florida State University Florida State University Florida State University Daytona State College University of Central Florida	43.001 43.001	73,056 7,103 79,419 2,797 21,493 188,246 12,855 4,664 111,244 37,025 39,267 10,038 98,643 86,505 46,724 251,685 76,686 15,363 72,037 2,650 15,986 1,000 3,406
103940 105893 107952 110382 112831 113954 6027986744768A 6134601 GO3014009A NNA14AB05A NNX09AB35G NNX09AB79G NNX09AC43G NNX09AK29G NNX09AM41G NNX09AM41G NNX09AP06G NNX09AU67G NNX10AC75G NNX10AC75G NNX10AG34G NNX10AG34G NNX10AG37G NNX10AG37G NNX10AG37G NNX10AG37G NNX10AG37G NNX10AG37G NNX10AM01H NNX10AM01H NNX10AM01H	University of Florida University of Florida University of Florida University of Florida Florida State University University of Central Florida University of Central Florida University of Florida Florida State University University of Florida University of Florida University of Florida University of Florida Florida University of Florida University of Florida University of Florida University of Sentral Florida Florida International University Florida State University Florida State University Daytona State College University of Central Florida Florida State University	43.001 43.001	73,056 7,103 79,419 2,797 21,493 188,246 12,855 4,664 111,244 37,025 39,267 10,038 98,643 86,505 46,724 251,685 76,686 15,363 72,037 2,650 15,986 1,000 3,406 52,004
103940 105893 107952 110382 112831 113954 6027986744768A 6134601 GO3014009A NNA14AB05A NNX09AB35G NNX09AB79G NNX09AC43G NNX09AM41G NNX09AM41G NNX09AM6G NNX09AM6G NNX10AG76G NNX10AG34G NNX10AG34G NNX10AG37G NNX10AG37G NNX10AG37G NNX10AG37G NNX10AG37G NNX10AG37G NNX10AG37G NNX10AM01H NNX10AM001H NNX10AM30G NNX10AM30G NNX10AM30G	University of Florida University of Florida University of Florida University of Florida Florida State University University of Central Florida University of Central Florida University of Florida Florida University of Florida Florida University of Florida Florida State University Daytona State College University of Central Florida Florida State University University of Florida	43.001 43.001	73,056 7,103 79,419 2,797 21,493 188,246 12,855 4,664 111,244 37,025 39,267 10,038 98,643 86,505 46,724 251,685 76,686 15,363 72,037 2,650 15,986 1,000 3,406 52,004 5,352
103940 105893 107952 110382 112831 113954 6027986744768A 6134601 GO3014009A NNA14AB05A NNX09AB35G NNX09AB79G NNX09AC43G NNX09AC43G NNX09AC43G NNX09AV29G NNX09AV67G NNX09AV67G NNX10AC75G NNX10AG76G NNX10AG34G NNX10AG34G NNX10AG36G NNX10AG37G NNX10AM01H NNX10AM30G NNX10AM30G NNX10AM30G NNX10AM01H NNX10AM30G NNX10AM01H NNX10AM01H NNX10AM01H NNX10AM01H NNX10AM01H NNX10AM01H NNX10AM01H NNX10AM01H NNX10AM01H	University of Florida University of Florida University of Florida University of Florida Florida State University University of Central Florida University of Central Florida University of Florida Florida University Florida State University Daytona State College University of Central Florida Florida State University Daytona State University University of Florida Florida State University	43.001 43.001	73,056 7,103 79,419 2,797 21,493 188,246 12,855 4,664 111,244 37,025 39,267 10,038 98,643 86,505 46,724 251,685 76,686 15,363 72,037 2,650 15,986 1,000 3,406 52,004 5,352 41,462

EDERAL AWARDING AGENCY / AWARD NUMBER	ADMINISTERING AGENCY	CFDA NUMBER	2013-2014 EXPENDITURES
NNX11AD10G	University of Florida	43.001	12,829
NNX11AD87G	University of Central Florida	43.001	87,803
NNX11AF02G	University of Central Florida	43.001	116,824
NNX11AF70G	University of Central Florida	43.001	17,281
NNX11AL16H	University of Florida	43.001	28,329
	Florida International University	43.001	25,807
NNX11AL66H	•		
NNX11AP84H	Florida International University	43.001	2,000
NNX11CA87C	University of Central Florida	43.001	33,182
NNX12AB15G	University of Central Florida	43.001	29,988
NNX12AB60G	University of South Florida	43.001	92,447
NNX12AC07G	Florida State University	43.001	128,649
NNX12AD64G	University of Florida	43.001	130,536
NNX12AD77A	Florida State University	43.001	45,098
NNX12AE15G	University of Florida	43.001	100,031
NNX12AE97G	University of Florida	43.001	181,523
NNX12AF73G	University of Florida	43.001	10,854
NNX12AH76G	Florida State University	43.001	14,223
NNX12AH93G	University of Central Florida	43.001	74,355
NNX12AI69G	University of Central Florida	43.001	78,610
	,		
NNX12AJ77G	Florida State University	43.001	130,008
NNX12AJ84G	University of Florida	43.001	134,902
NNX12AJ86G	University of Florida	43.001	41,265
NNX12AK43G	University of Central Florida	43.001	55,431
NNX12AK50G	University of Central Florida	43.001	74,894
NNX12AK80G	University of Florida	43.001	80,282
NNX12AL28G	University of South Florida	43.001	87,105
NNX12AL41G	University of Florida	43.001	102,951
NNX12AL83H	University of Central Florida	43.001	30,029
NNX12AN88H	University of Central Florida	43.001	28,031
NNX12AN94H	University of South Florida	43.001	30,946
NNX12AO50G	University of Central Florida	43.001	49,138
NNX12AQ42G	University of Florida	43.001	151,277
NNX12AR64G	University of Central Florida	43.001	36,239
NNX13AC68A	Florida State University	43.001	35,127
NNX13AD04G	University of Florida	43.001	82,263
NNX13AD08G	University of South Florida	43.001	206,727
NNX13AD11G	Florida State University	43.001	116,919
NNX13ADI06G	Florida State University	43.001	197,697
NNX13AE18G	University of South Florida	43.001	120,905
NNX13AE85G	University of South Florida	43.001	23,173
NNX13AF38G	University of Central Florida	43.001	84,669
	•		
NNX13AF75G	Florida State University	43.001	115,726
NNX13AG34G	Florida State University	43.001	87,543
NNX13AG98G	University of South Florida	43.001	89,616
NNX13AH48G	University of Central Florida	43.001	209,361
NNX13AH82G	University of Florida	43.001	62,072
NNX13AM64G	University of South Florida	43.001	32,747
NNX13AM79G	University of South Florida	43.001	31,009
NNX13AM90H	Florida State University	43.001	28,938
NNX13AN56H	University of Florida	43.001	24,916
NNX13AO18G	University of Central Florida	43.001	20,395
NNX13AO53G	University of South Florida	43.001	56,056
NNX13AP54G	Florida State University	43.001	68,578
NNX13AP74H	University of Florida	43.001	28,667
NNX13AQ39G	Florida State University	43.001	35,719
NNX13AQ40G	Florida State University	43.001	13,811
NNX13AQ91G	University of Central Florida	43.001	57,039
NNX13AR97H	Florida A & M University	43.001	31,738
NNX14AE64G	University of Central Florida	43.001	6,009
NNX14AG70G	University of Florida	43.001	60,974
NNX14AH43G	Florida State University	43.001	4,500
PO # 4488a STTR	University of Central Florida	43.001	179,834
	<u> </u>		
PO UCF01-0000259146	Florida International University	43.001	247
Sub Award No. 00000518, Prime NNX12ASJ62A	Florida International University	43.001	31,952
UAF 12-0034	Florida State University	43.001	41,790
Z671801	Florida State University	43.001	15,990
000069040	University of South Florida	43.002	50,821
1492773	Florida State University	43.002	9,013

EDERAL AWARDING AGENCY / WARD NUMBER	ADMINISTERING AGENCY	CFDA NUMBER	2013-2014 EXPENDITURES
1548679	University of South Florida	43.002	197,593
NNX08AV34G	University of South Florida	43.002	106,179
NNX09AK48G	University of Central Florida	43.002	232,223
NNX11AI30A	University of Florida	43.002	33,722
NNX11AI30A NNX12AP71A	University of Florida	43.002	9,939
	ž .		
NNX13AR53A	University of Florida	43.002	36,415
JF-EIES-1202038-FSU	Florida State University	43.002	9,924
NBPF03402	University of Central Florida	43.003	320,820
NNX13AB95G	Florida State University	43.003	7,837
NNX13AO51G	University of Central Florida	43.003	79,445
NNX14AD13G	University of Florida	43.003	16,645
JCF102011	University of Central Florida	43.003	32,184
106750	University of Florida	43.007	36,419
NNJ13HE70P	University of Central Florida	43.007	19,571
NNX12AN69G	University of Florida	43.007	179,426
NNX12AN70G	University of Florida	43.007	83,198
NNX13AM03G	University of Florida	43.007	60,684
NNX13AM09G	University of Florida	43.007	121,433
	ž .		
NNX13AM44G	University of Florida	43.007	48,649
NNX13AM46G	University of Florida	43.007	126,085
93280	University of Florida	43.008	2,039
NNX11AN67H	University of Central Florida	43.008	35,321
NNX11AO49H	University of Central Florida	43.008	30,390
NNX13AR56G	University of Central Florida	43.008	15,795
JCF01-0000257650	Florida State University	43.008	357
283000524032775	Florida State University	43.009	11,769
MA02501	Florida State University	43.009	18,577
NNX11AQ41G	University of Florida	43.009	235,852
	,		
NNX13AN18G	University of Central Florida	43.009	40,791
NNX13AR49A	University of Florida	43.009	39,847
NNX14AB07G	University of Florida	43.009	92,434
SR00002488	University of Central Florida	43.009	37,635
HASA12021	University of Central Florida	43.010	23,445
\$ 1479519	University of South Florida	43.UNK	27,923
0000271292	Florida State University	43.UNK	11,979
00512UCF	University of Central Florida	43.UNK	95,186
081003524033558	Florida State University	43.UNK	114,491
100000831	University of Central Florida	43.UNK	2,897
100003217	University of Central Florida	43.UNK	12,249
1000004615	University of Central Florida	43.UNK	6,282
1000006456	University of Central Florida	43.UNK	188,284
	<u> </u>		
102201	University of Florida	43.UNK	8,758
102208	University of Florida	43.UNK	14,947
1028-1013-00-A	Florida State University	43.UNK	3,610
104194	University of Florida	43.UNK	5,000
06508	University of Florida	43.UNK	267
108550	University of Florida	43.UNK	19,256
09849	University of Florida	43.UNK	2,736
111068	University of Florida	43.UNK	21,438
11122	University of Florida	43.UNK	6,527
111415	University of Florida	43.UNK	4,958
111687	University of Florida	43.UNK	2,294
	University of Florida		
12102	,	43.UNK	820
112787	University of Florida	43.UNK	3,000
1392415	University of South Florida	43.UNK	11,956
1397224	University of South Florida	43.UNK	10,842
1419699	Florida State University	43.UNK	367,596
1433605	University of Central Florida	43.UNK	286
2012-00703	Florida State University	43.UNK	2,610
2012ESMD10	University of Central Florida	43.UNK	2,075
2013-01020	Florida State University	43.UNK	337,399
2013HESS01	University of Central Florida	43.UNK	30,324
2014HESS02	University of Central Florida	43.UNK	5,708
66016015-Y4	University of North Florida	43.UNK	11,787
304663	Florida State University	43.UNK	65,065
37434	University of Florida	43.UNK	750
37595	University of Florida	43.UNK	376
91239	University of Florida	43.UNK	822

FEDERAL AWARDING AGENCY / AWARD NUMBER	ADMINISTERING AGENCY	CFDA NUMBER	2013-2014 EXPENDITURES
98217	University of Florida	43.UNK	48,349
98450	University of Florida	43.UNK	6,366
ATK-62836	Florida State University	43.UNK	8,784
C12-2939-UCF	University of Central Florida	43.UNK	5,204
F63656J	University of Central Florida	43.UNK	23,793
KC00003661	University of Central Florida	43.UNK	82,106
NNG12PQ28C	University of Central Florida	43.UNK	2,775,681
NNJ13HF08P	University of Central Florida	43.UNK	28,460
NNK13EA89P	University of Central Florida	43.UNK	40,000
NNL13AE76P	Florida State University	43.UNK	17,323
NNM07AB25P	University of Florida	43.UNK	2,401
NNX09AB85G	University of Central Florida	43.UNK	75,267
NNX09AV24G	University of South Florida	43.UNK	59,859
NNX09AV56G	University of South Florida	43.UNK	130,034
NNX10AE28G	Florida International University	43.UNK	27,869
NNX10AE77G	University of Central Florida	43.UNK	8,576
NNX10AF20G	University of Central Florida	43.UNK	26,477
NNX10AG55G	Florida International University	43.UNK	33,622
NNX10AM01H	University of South Florida	43.UNK	3,620
NNX10AM01H	University of Central Florida	43.UNK	400,249
NNX10AO01G	University of South Florida	43.UNK	57,183
NNX10AO88G	University of Central Florida	43.UNK	122,773
NNX10AP23G	University of Central Florida	43.UNK	1,807
NNX10AQ13A	Florida International University	43.UNK	621,796
NNX10AT30G	University of South Florida	43.UNK	29,605
NNX11CA68C	University of Central Florida	43.UNK	55,014
NNX12AK29G	University of South Florida	43.UNK	152,784
NNX12CA90C	University of Central Florida	43.UNK	128,663
P010012005 / CORE	Florida International University	43.UNK	98,813
PO UCF01-0000260426	Florida International University	43.UNK	522
PO#NNJ13HE33P	Florida International University	43.UNK	80,000
PO#UCF01-0000278130 (NASA TG#NNX10AM01H	Florida International University	43.UNK	938
PO0001783	University of Central Florida	43.UNK	33,130
U60957-02202012	University of South Florida	43.UNK	115,017
U60957-11102011	University of South Florida	43.UNK	98,068
U60957-120611	University of South Florida	43.UNK	54,120
UCF01-0000257647/66016015-Y3	Florida Atlantic University	43.UNK	4,071
UCF01-0000257651	University of South Florida	43.UNK	3,716
UCF01-0000263431	Florida State University	43.UNK	12,942
UCF01-0000277399	Florida State University	43.UNK	146
UCF01-0000278127 / 66016015-Y4	University of West Florida	43.UNK	1,292
UCF01-0000282008	Florida State University	43.UNK	788 64 764
Y603233 Total - National Aeronautics and Space Administration	University of Central Florida	43.UNK	\$15,452,668
National Foundation on the Arts and the Humanities			
11-4400-7015	Florida International University	45.024	17,775
1255007033	University of Central Florida	45.024	17,773
PA-24068-02	Florida State University	45.149	790
PW051116012	University of Florida	45.149	11,925
PW-51124-12	University of Central Florida	45.149	103,100
FA-56765-12	Florida State University	45.160	25,200
FA-57071-13	Florida State University	45.160	25,145
2014-NEH-02	University of North Florida	45.161	17,107
RQ5039709	University of Central Florida	45.161	3,375
RQ-50555-11	University of South Florida	45.161	60,471
RQ-50724-13	University of South Florida	45.161	12,889
RZ-51497-12	Florida State University	45.161	90,932
1354	University of West Florida	45.164	180,977
HD5123511	University of Central Florida	45.169	6,758
HD-51269-11	Florida State University	45.169	9,639
HD5128311	University of Central Florida	45.169	35,040
HD-51921-14	Florida State University	45.169	5,063
PO # A83F81	University of West Florida	45.310	37,668
PO A8CF71	University of West Florida	45.310	154,944
CL-00-10-0006-10	University of Central Florida	45.312	7,449
E-MAIL NOTIFICATION - LTAI:MJ	University of West Florida	45.312	2,149
LG-55-13-0160-13	Florida State University	45.312	23,628
RE-04-09-0055-09	Florida State University	45.313	127,470
	·		

FEDERAL AWARDING AGENCY / AWARD NUMBER	ADMINISTERING AGENCY	CFDA NUMBER	2013-2014 EXPENDITURES
Total - National Foundation on the Arts and the Humanities			\$959,495
National Labor Relations Board			
75653	University of Florida	46.UNK	48
Total - National Labor Relations Board	,		\$48
National Science Foundation			
05470570ECS	University of Florida	47.041	3,940
070215Z1	University of South Florida	47.041	28,457
0708172	University of Central Florida	47.041	124,141
07448790CBET	University of Florida	47.041	11,089
0746210	University of Central Florida	47.041	887
0748091	University of Central Florida	47.041	49,846
08325170IIP	University of Florida	47.041	56,068
08465630ECCS	University of Florida	47.041	167,554
0851987	University of Central Florida	47.041	1,891
08557950CMMI	University of Florida	47.041	55,657
0900971	University of Central Florida	47.041	9
0901361	University of Central Florida	47.041	15,653
09017060ECCS	University of Florida	47.041	19,509
09017110ECCS	University of Florida	47.041	17,592
09277900CMMI	University of Florida	47.041	5,879
09278490CMMI	University of Florida	47.041	8,154
09543020CMMI	University of Florida	47.041	56,909
09550230ECCS	University of Florida	47.041	53,513
09674730CBET	University of Florida	47.041	64,902
09677030CBET	University of Florida	47.041	61,978
0968963	University of Central Florida	47.041	4,297
0969413	Florida State University	47.041	17,509
10003030CMMI	University of Florida	47.041	131,266
10003800CMMI	University of Florida	47.041	65,245
1001415	Florida State University	47.041	84,075
1002295	University of Central Florida	47.041	13,699
1005016 102870	Florida State University	47.041 47.041	89,236
1030689	University of Florida University of Central Florida	47.041	12,034 27,968
1030833	University of Central Florida	47.041	409
1039825	Florida State University	47.041	560,895
1042086	Florida State University	47.041	39,787
1054465	Florida State University	47.041	66,801
10557440CMMI	University of Florida	47.041	43,349
105961	University of Florida	47.041	51,209
1062936	Florida State University	47.041	105,138
109296	University of Florida	47.041	10,758
109772	University of Florida	47.041	18,041
1120824-246409	Florida State University	47.041	84,411
1124658	Florida State University	47.041	44,172
1125676	University of Central Florida	47.041	44,558
11279650IIP	University of Florida	47.041	7,213
1128208	University of Central Florida	47.041	93,422
1128520	University of Central Florida	47.041	16,861
1130286	Florida State University	47.041	104,077
11324130ECCS	University of Florida	47.041	9,859
1134669	University of Central Florida	47.041	10,112
1144936	University of Central Florida	47.041	25,921
1150672	University of Central Florida	47.041	52,581
1200841	University of Central Florida	47.041	92,394
1202471	University of Central Florida	47.041	15,926
1230693	Florida Atlantic University	47.041	25,604
1236225	Florida State University	47.041	120,301
1252736	Florida State University	47.041	65,801
1261956	University of Central Florida	47.041	74,713
12651390IIP	University of Florida	47.041	3,686
1266049	University of Central Florida	47.041	51,759
1300447	Florida State University	47.041	55,069
1300773	University of Central Florida	47.041	103,889
1306320	Florida State University	47.041	45,632
1313554	Florida State University	47.041	30,100

EDERAL AWARDING AGENCY / WARD NUMBER	ADMINISTERING AGENCY	CFDA NUMBER	2013-2014 EXPENDITURE
13-2317	University of South Florida	47.041	77,135
1334012	Florida State University	47.041	19,334
1342192	· · · · · · · · · · · · · · · · · · ·	47.041	
1344672	Florida State University		23,925
	Florida State University	47.041	167,000
1402248	Florida State University	47.041	44,961
2008-1015-02	Florida State University	47.041	559,294
2008101504	Florida A & M University	47.041	230,028
2012-1067-03	Florida International University	47.041	271,279
26808910-50168-A	University of South Florida	47.041	136,505
2FEHMS-USF-IIP-12562	University of South Florida	47.041	30,945
31095-01	University of South Florida	47.041	15,317
32677799	University of Central Florida	47.041	38,336
60041621	University of South Florida	47.041	28,635
72624	University of Florida	47.041	5,649
800001215-01	University of South Florida	47.041	16,668
92953	University of Florida	47.041	73,149
95776	University of Florida	47.041	87,655
96688	University of Florida	47.041	56,732
	University of Florida		
98226	•	47.041	69,524
Agreement from NSF Prime IIP-1058428	Florida International University	47.041	26,186
CBET00834075	University of Florida	47.041	11,579
CBET00854005	University of Florida	47.041	92,259
CBET00951812	University of Florida	47.041	75,761
CBET01033736	University of Florida	47.041	27,680
CBET01052754	University of Florida	47.041	2,095
CBET01054405	University of Florida	47.041	120,657
CBET01067072	University of Florida	47.041	49,554
CBET01134229	University of Florida	47.041	43,664
CBET01150790	University of Florida	47.041	38,821
CBET01159735	University of Florida	47.041	110,800
CBET01236029	University of Florida	47.041	122,801
CBET01236616	University of Florida	47.041	115,426
	•		
CBET01264104	University of Florida	47.041	27,690
CBET01346751	University of Florida	47.041	20,000
CBET01355713	University of Florida	47.041	27,931
CBET01402151	University of Florida	47.041	1,937
CBET01430838	University of Florida	47.041	20,000
CBET01439962	University of Florida	47.041	5,398
CBET01439963	University of Florida	47.041	22,842
CBET-0846342	University of South Florida	47.041	35,221
CBET-0854023	University of South Florida	47.041	79,546
CBET-0932526	University of South Florida	47.041	649
CBET-0933496	University of South Florida	47.041	49,332
CBET0966908	University of Central Florida	47.041	48,717
CBET-0967861	· · · · · · · · · · · · · · · · · · ·	47.041	120,385
	University of South Florida		,
CBET-1033000	University of South Florida	47.041	9,920
CBET-1033458	Florida International University	47.041	38,554
CBET-1033815	Florida Atlantic University	47.041	17,626
CBET1055599	University of Central Florida	47.041	1,071
CBET-1133239	University of South Florida	47.041	77,528
CBET-1135419	University of South Florida	47.041	96,113
CBET1159500	University of Central Florida	47.041	90,805
CBET1159530	University of Central Florida	47.041	107,842
CBET1160179	University of Central Florida	47.041	102,313
DBET-1234237	University of South Florida	47.041	69,589
CBET-1235803	Florida International University	47.041	3,452
CBET-1236746	University of South Florida	47.041	125,780
	· · · · · · · · · · · · · · · · · · ·		
CBET-1241582	University of South Florida	47.041	85,369
CBET1264355	University of Central Florida	47.041	38,963
CBET-1335817	University of South Florida	47.041	39,173
CBET-1336911	Florida International University	47.041	22,332
CCF1218100	University of Central Florida	47.041	98,265
CMM1-1000136	Florida International University	47.041	34,951
CMMI 1130191	University of South Florida	47.041	75,937
CMMI 1301099	University of Central Florida	47.041	120,056
	· · · · · · · · · · · · · · · · · · ·		
CMMI00855381	University of Florida	47.041	28,469
CMMI00927930	University of Florida	47.041	15,828
CMMI00928563	University of Florida	47.041	18,159
CMMI00942156	University of Florida	47.041	226,376

FEDERAL AWARDING AGENCY / AWARD NUMBER	ADMINISTERING AGENCY	CFDA NUMBER	2013-2014 EXPENDITURES
CMMI01000347	University of Florida	47.041	6,010
CMMI01000686	University of Florida	47.041	142,845
CMMI01100765	University of Florida	47.041	65,473
CMMI01129932	University of Florida	47.041	79,629
CMMI01129976	University of Florida	47.041	46,625
CMMI01131103	University of Florida	47.041	154,817
CMMI01131175	University of Florida	47.041	712
CMMI01132416	University of Florida	47.041	235,342
CMMI01150975	University of Florida	47.041	35,317
CMMI01161260	University of Florida	47.041	66,129
CMMI01161967	University of Florida	47.041	71,776
CMMI01200616	University of Florida	47.041	35,656
CMMI01200641	University of Florida	47.041	7,811
CMMI01233113	University of Florida	47.041	38,924
CMMI01234628	University of Florida	47.041	34,285
CMMI01235236	University of Florida	47.041	56,300
CMMI01254446	University of Florida	47.041	34,048
CMMI01256106	University of Florida	47.041	44,022
CMMI01266179	University of Florida	47.041	37,906
CMMI01300613	University of Florida	47.041	6,931
CMMI01300658	University of Florida	47.041	39,040
CMMI01314830	University of Florida	47.041	62,804
CMMI01314834	University of Florida	47.041	46,452
CMMI01321271	University of Florida	47.041	98,897
CMMI01333818	University of Florida	47.041	8,705
CMMI01333825	University of Florida	47.041	1,072
CMMI01339027	University of Florida	47.041	30,169
CMMI01362630	University of Florida	47.041	23,151
CMMI01404926	University of Florida	47.041	7,272
CMMI01434256	University of Florida	47.041	4,500
CMMI-0838683	Florida International University	47.041	11,275
CMMI-0846811	Florida International University	47.041	8,573
CMMI-0900219	Florida International University	47.041	8,452
CMMI-0923365	Florida International University	47.041	13,051
CMMI0927441	University of Central Florida	47.041	69,574
CMMI-0927637	University of South Florida	47.041	46,152
CMMI-0928823	University of South Florida	47.041	23,186
CMMI0968911	University of Central Florida	47.041	1,675
CMMI-1000138	University of South Florida	47.041	70,094
CMMI-1000130 CMMI-1053956	University of South Florida	47.041	68,789
CMMI1100345	University of Central Florida	47.041	61,569
CMMI-1125667	University of South Florida	47.041	57,636
CMMI1125696	University of Central Florida	47.041	33,036
CMMI-1130755	University of South Florida	47.041	61,020
CMMI1130837	University of Central Florida	47.041	170,861
CMMI-1131459	Florida International University	47.041	24,529
CMMI-1151003	Florida International University	47.041	24,778
CMMI1158845	University of Central Florida	47.041	80,997
	•	47.041	52,383
CMMI-1162438 CMMI-1234004	Florida Atlantic University Florida International University	47.041 47.041	22,234
CMMI-1235135	,		55,194
	University of South Florida	47.041	,
CMMI-1249719	University of South Florida	47.041	16,604
CMMI1250280	University of Central Florida	47.041	15,516
CMMI-1266331	University of South Florida	47.041	46,571
CMMI-1322088	Florida International University	47.041	3,337
CMMI-1334417	Florida International University	47.041	37,899
CMMI1335295	University of Central Florida	47.041	133,279
CMMI-1347183	University of South Florida	47.041	49,737
CMMI-1353195	University of South Florida	47.041	2,487
CMMI1355939	University of Central Florida	47.041	49,537
DBI1149955	University of Central Florida	47.041	101,311
DMR 1062674	University of Florida	47.041	101,993
ECCS00901491	University of Florida	47.041	7,420
ECCS01001717	University of Florida	47.041	38
ECCS01002209	University of Florida	47.041	37,673
ECCS01002214	University of Florida	47.041	232,929
ECCS01027857	University of Florida	47.041	88,806
ECCS01129061	University of Florida	47.041	36,181
ECCS01129062	University of Florida	47.041	32,814

EDERAL AWARDING AGENCY / WARD NUMBER	ADMINISTERING AGENCY	CFDA NUMBER	2013-2014 EXPENDITURES
ECCS01159682	University of Florida	47.041	74 200
ECCS01139662 ECCS01202264	University of Florida University of Florida	47.041 47.041	74,309 2,005
ECCS01232018	University of Florida	47.041	24,217
ECCS01232016 ECCS01254244	,		
	University of Florida	47.041	47,875
ECCS01259040	University of Florida	47.041	178,465
ECCS0801774	University of Central Florida	47.041	59,613
ECCS-0801929	University of South Florida	47.041	723
ECCS0901503	University of Central Florida	47.041	72,959
ECCS-0901779	University of South Florida	47.041	56,988
ECCS-0939514	Florida International University	47.041	6,541
ECCS-0955013	Florida International University	47.041	19,837
ECCS1001755	University of Central Florida	47.041	18,577
ECCS-1005277	University of South Florida	47.041	27,657
ECCS-1029067	University of South Florida	47.041	57,469
	•		
ECCS1034187	University of Central Florida	47.041	124,733
ECCS-1066643	University of South Florida	47.041	82,491
ECCS1102228	University of Central Florida	47.041	106,740
ECCS1102280	University of Central Florida	47.041	93,855
ECCS1128597	University of Central Florida	47.041	35,206
ECCS1156633	University of Central Florida	47.041	18,135
ECCS-1203001	Florida International University	47.041	62,636
ECCS1229563	University of Central Florida	47.041	44,272
ECCS-1231929	University of South Florida	47.041	104,604
	•		
ECCS1231976	University of Central Florida	47.041	55,585
ECCS-1232183	University of South Florida	47.041	78,470
ECCS1238738	University of Central Florida	47.041	23,133
ECCS1247838	University of Central Florida	47.041	47,046
ECCS-1307984	Florida International University	47.041	38,575
ECCS1342225	University of Central Florida	47.041	8,812
ECCS-1351557	University of South Florida	47.041	40,415
ECCS-1351757	University of Central Florida	47.041	6,168
ECCS1402990	University of Central Florida	47.041	6,469
ECCS1418704			
	University of Central Florida	47.041	25,575
ECCS1418710	University of Central Florida	47.041	5,051
ECCS1440163	University of Central Florida	47.041	28,441
EEC01159016	University of Florida	47.041	88,213
EEC-1037697	Florida International University	47.041	21,373
EEC1156747	University of Central Florida	47.041	104,905
EEC-1200682	University of South Florida	47.041	106,378
EEC-1300711	Florida International University	47.041	48,685
EEC-1301054	University of South Florida	47.041	95,329
EEC-1340304	Florida Atlantic University	47.041	15,952
EEC1343749	University of Central Florida	47.041	36,234
EECS-1307889	Florida Atlantic University	47.041	7,547
Federal Non0MIPR in	University of Florida	47.041	100,470
Flow Through NSF IIP-1127412	Florida International University	47.041	57,499
GF1667-3	Florida State University	47.041	638
GRT00019931 / 60026076	Florida Gulf Coast University	47.041	24,679
IP00749481	University of Florida	47.041	133,210
IP00758596	University of Florida	47.041	61,193
IP00934138	University of Florida	47.041	32,389
	University of Florida		
IP01127830	,	47.041	93,023
IP01161022	University of Florida	47.041	632,820
IP01230637	University of Florida	47.041	44,358
IP01230875	University of Florida	47.041	79,114
IP01237814	University of Florida	47.041	232,203
IP01266260	University of Florida	47.041	24,565
IP01338901	University of Florida	47.041	9,734
IP01362060	University of Florida	47.041	5,274
IIP-0829576	Florida International University	47.041	306,859
	,		
IIP-0934339	Florida Atlantic University	47.041	68,557
IIP-0934339 AMEND 008	Florida Atlantic University	47.041	10,708
IIP-11250575 FIU Subcontract	Florida International University	47.041	37,353
IIP-1217306	University of South Florida	47.041	10,963
IIP-1230661	Florida International University	47.041	50,670
IIP-1237818	Florida International University	47.041	594,241
	•	47.041	
IIP-1248334	University of South Florida		31,683
IIP-1315465	University of Central Florida	47.041	50,000
IIP1338895	University of Central Florida	47.041	10,554

FEDERAL AWARDING AGENCY / AWARD NUMBER	ADMINISTERING AGENCY	CFDA NUMBER	2013-2014 EXPENDITURES
IIP-1338922	Florida International University	47.041	16,865
IIP1343454	University of Central Florida	47.041	81,013
IIP-1345664	University of Central Florida	47.041	3,256
NSF flow through IIP-1358688	Florida International University	47.041	11,284
NSF Prime IIP-1230265 SBIR/CREST Phase lia: Effi	Florida International University	47.041	54,332
OCE01261562	University of Florida	47.041	2,467
OISE-0854306	University of South Florida	47.041	529
RD928-G1	Florida International University Florida State University	47.041 47.041	99,573
RD977-G1 RR551-511/4944606	Florida State University Florida International University	47.041 47.041	11,550 1,727
S-000460, NSF ECCS 1102074	Florida International University	47.041	122,415
Subaward #GF1585-1	Florida International University	47.041	32,194
subcontract from NSF Prime IIP-1058606	Florida International University	47.041	48,806
0603042	Florida State University	47.049	458,471
0654118	Florida State University	47.049	2,488,754
0708855	Florida State University	47.049	43,756
0747587	University of Central Florida	47.049	21,831
0806304	University of Central Florida	47.049	9,547
0832622	University of Central Florida	47.049	56,195
0846636	Florida State University	47.049	13,981
090289	University of Central Florida	47.049	9,577
0908276	University of Central Florida	47.049	12,103
0908599	Florida State University	47.049	273
0910657	Florida State University	47.049	2,386
0911080	Florida State University	47.049	2,110
0924374	Florida State University	47.049	12,573
0934331 0953002	Florida State University	47.049 47.049	7,488
0955353	Florida State University Florida State University	47.049 47.049	95,304 109,935
0955561	Florida State University	47.049	86,200
0955625	University of Central Florida	47.049	100,238
0968889	Florida State University	47.049	63,838
1004545	Florida State University	47.049	108,811
1005293	Florida State University	47.049	190,466
1005751	Florida State University	47.049	28,368
1005861	Florida State University	47.049	41,432
1006584	Florida State University	47.049	30,783
100741	University of Florida	47.049	405
1008852	Florida State University	47.049	34,929
1008962	Florida State University	47.049	77,913
1009464	Florida State University	47.049	76,805
1016381	Florida State University	47.049	73,393
1019193	Florida State University	47.049	195,516
102202 10267120CHE	University of Florida	47.049	8,259
10207 120CHE 105049	University of Florida University of Florida	47.049 47.049	202,520 347,666
		47.049 47.049	
1055215 105545	Florida State University University of Florida	47.049	121,151 120,807
105546	University of Florida	47.049	34,293
1058957	Florida State University	47.049	113,576
1064819	Florida State University	47.049	1,701,544
107128	University of Florida	47.049	821,742
107419	University of Florida	47.049	8,638
107941	University of Central Florida	47.049	7,012
108299	University of Florida	47.049	33,554
108300	University of Florida	47.049	49,269
1104829	Florida State University	47.049	114,646
1105129	Florida State University	47.049	81,569
1106150	Florida State University	47.049	71,010
1106219	University of Central Florida	47.049	63,970
1106934	University of Central Florida	47.049	48,932
1106935	Florida State University	47.049 47.040	25,891
1109113	Florida State University	47.049 47.040	127,363
110921 110922	University of Florida University of Florida	47.049 47.049	7,396 99,330
111789	University of Florida University of Florida	47.049 47.049	99,330 53,037
1122378	Florida State University	47.049 47.049	73,662
1126587	Florida State University	47.049	73,002
113691	University of Florida	47.049	25,964
	y		,

FEDERAL AWARDING AGENCY / AWARD NUMBER	ADMINISTERING AGENCY	CFDA NUMBER	2013-2014 EXPENDITURES
114463	University of Florida	47.049	23,168
114849	University of Florida	47.049	5,805
1150249	Florida State University	47.049	116,274
1152020	Florida State University	47.049	62,235
1152491	Florida State University	47.049	149,322
1157490	Florida State University	47.049	29,650,215
115775	University of Florida	47.049	3,335
1160680	Florida State University	47.049	51,721
1206192	University of Central Florida	47.049	22,814
1206267	Florida State University	47.049	87,677
1207188	Florida State University	47.049	126,382
1207252	Florida State University	47.049	109,255
1208959	Florida State University	47.049	124,724
1211164	University of Central Florida	47.049	30,724
1213259	Florida State University	47.049	129,669
1213574	Florida State University	47.049	65,720
1213578	Florida State University	47.049	87,678
1220063	Florida State University	47.049	112,682
1229170	Florida State University	47.049	481,256
1229217	Florida State University	47.049	488,741
12309290CHE	University of Florida	47.049	147,074
1249134	University of Central Florida	47.049	9,365
1257649	Florida State University	47.049	188,018
1300722	Florida State University	47.049	63,400
1306785	Florida State University	47.049	106,031
1307075	Florida State University	47.049	14,922
1308613	Florida State University	47.049	88,648
1308946	University of Central Florida	47.049	64,972
1308972	University of Florida	47.049	33,180
1309146	Florida State University	47.049	8,884
1309463	Florida State University	47.049	75,819
1312701	Florida State University	47.049	31,323
1313036	Florida State University	47.049	11,246
1315259	Florida State University	47.049	68,640
1419553	Florida State University	47.049	146,582
2001343607	University of Florida	47.049	101,767
52342	University of Florida	47.049	51
5710003115	University of Central Florida	47.049	34,569
60020742	Florida State University	47.049	12,354
700625	University of South Florida	47.049	67,071
76717	University of Florida	47.049	43,509
84285	University of Florida	47.049	43,595
89085	University of Florida	47.049	9,885
91570	University of Florida	47.049	13,024
92952	University of Florida	47.049	63,260
94524	University of Florida	47.049	158,343
96270	University of Florida	47.049	22,039
96665	University of Florida	47.049	28,205
98484	University of Florida	47.049	64,187
98486	University of Florida	47.049	24,597
98593	University of Florida	47.049	63,105
99694	University of Florida	47.049	654,020
AST00903672	University of Florida	47.049	41,986
AST00908624	University of Florida	47.049	24,602
AST01009628	University of Florida	47.049	125,269
AST01108957	University of Florida	47.049	81,175
AST01109679	University of Florida	47.049	89,018
AST0121089	University of Florida	47.049	63,853
AST01312597	University of Florida	47.049	79,841
AST-0707468	Florida International University	47.049	9,548
AST1109729	University of Central Florida	47.049	88,228
CHE00809376	University of Florida	47.049	1,814
CHE00809376 CHE00845450	University of Florida	47.049	49,390
CHE00957155	University of Florida	47.049 47.049	120,183
CHE00957135 CHE00957641		47.049 47.049	21,026
	University of Florida		
CHE01011067	University of Florida	47.049 47.040	60,278
CHE01011967	University of Florida	47.049	50,054
CHE01038015	University of Florida	47.049	130,102
CHE01057411	University of Florida	47.049	149,400

EDERAL AWARDING AGENCY / AWARD NUMBER	ADMINISTERING AGENCY	CFDA NUMBER	2013-2014 EXPENDITURES
CHE01058079	University of Florida	47.049	67,254
CHE01058638	University of Florida	47.049	137,982
CHE01111791	University of Florida	47.049	57,128
CHE01151624	University of Florida	47.049	111,867
CHE01156907	University of Florida	47.049	89,761
CHE01213333	University of Florida	47.049	112,406
CHE01213440	University of Florida	47.049	118,349
CHE01213965	University of Florida	47.049	189,971
CHE01265993	University of Florida	47.049	148,338
CHE01305794	University of Florida	47.049	120,836
CHE01308644	University of Florida	47.049	56,656
CHE-0847108	University of South Florida	47.049	80,150
CHE-1007816	University of South Florida	47.049	56,897
CHE-1111101	New College of Florida	47.049	20,396
CHE-1152362	University of South Florida	47.049	138,160
CHE-1152767	University of South Florida	47.049	134,088
CHE-1156886	Florida International University	47.049	88,076
CHE1213182	University of Central Florida	47.049	57,072
CHE1310327	University of Central Florida	47.049	58,508
DMR 1035188	University of Florida	47.049	15,536
DMR00746902	University of Florida	47.049	7,046
DMR00845868	University of Florida	47.049	72,311
DMR00856622	University of Florida	47.049 47.049	48,295
	•		
DMR00908026	University of Florida	47.049	18,205
DMR01005301	University of Florida	47.049	44,535
DMR01005581	University of Florida	47.049	35,907
DMR01005625	University of Florida	47.049	42,471
DMR01005779	University of Florida	47.049	3,071
DMR01105437	University of Florida	47.049	92,922
DMR01107814	University of Florida	47.049	83,124
DMR01126115	University of Florida	47.049	47,153
DMR01150665	University of Florida	47.049	87,168
	•		
DMR01202033	University of Florida	47.049	142,619
DMR01203136	University of Florida	47.049	166,543
DMR01205891	University of Florida	47.049	103,706
DMR01207293	University of Florida	47.049	260,985
DMR01213030	University of Florida	47.049	159,180
DMR01246173	University of Florida	47.049	42,621
DMR01265388	University of Florida	47.049	106,322
DMR01303599	University of Florida	47.049	94,799
DMR01305783	University of Florida	47.049	136,593
DMR01307665	University of Florida	47.049	89,026
	•		
DMR01307840	University of Florida	47.049	27,350
DMR01309657	University of Florida	47.049	61,873
DMR01309798	University of Florida	47.049	83,876
DMR01311849	University of Florida	47.049	7,414
DMR01355712	University of Florida	47.049	92,760
DMR01405439	University of Florida	47.049	20,892
DMR01410223	University of Florida	47.049	6,175
DMR0748364	University of Central Florida	47.049	33,195
DMR0748712	University of Central Florida	47.049	67,006
DMR-0804805	Florida A & M University	47.049	3,237
	· · · · · · · · · · · · · · · · · · ·		
DMR-0953733	University of South Florida	47.049	99,359
DMR1006230	University of Central Florida	47.049	40,278
DMR-1008676	University of South Florida	47.049	21,459
DMR-1056475	University of South Florida	47.049	125,378
DMR-1066649	University of South Florida	47.049	29,883
DMR-1204924	University of South Florida	47.049	119,397
DMR1207065	University of Central Florida	47.049	45,641
DMR-1250492	University of South Florida	47.049	57,930
DMR-1254324	University of South Florida	47.049	112,491
DMR-1263066	University of South Florida	47.049	100,737
DMR1337758	University of Central Florida	47.049	42,495
DMR-1352065	University of South Florida	47.049	42,404
DMS 1109561	Florida International University	47.049	32,820
DMS01007417	University of Florida	47.049	41,931
	•	47.049	10,454
DMS01101137	University of Florida	47.043	10.404
DMS01101137 DMS01101461	University of Florida University of Florida	47.049	28,246

EDERAL AWARDING AGENCY / WARD NUMBER	ADMINISTERING AGENCY	CFDA NUMBER	2013-2014 EXPENDITURES
DMS01106084	University of Florida	47.049	34,265
DMS01106395	University of Florida	47.049	78,901
DMS01122541	University of Florida	47.049	89,063
DMS01161078	University of Florida	47.049	42,573
DMS01220342	University of Florida	47.049	111,126
DMS01304627	University of Florida	47.049	36,031
DMS01319050	University of Florida	47.049	15,207
DMS01342467	University of Florida	47.049	7,500
DMS01359889	University of Florida	47.049	15,300
DMS01400098	University of Florida	47.049	11,697
DMS-0855597	University of South Florida	47.049	9,237
DMS-0900671	University of South Florida	47.049	106,278
DMS-0905786	Florida International University	47.049	2,886
DMS-0906918	Florida Atlantic University	47.049	9,109
DMS-0914995	Florida Atlantic University	47.049	24,635
	-		
DMS-0915110	Florida International University	47.049	79,065
DMS-0968530	University of South Florida	47.049	8,942
DMS-1001781	University of South Florida	47.049	10,136
DMS1007514	University of Central Florida	47.049	40,020
DMS1106564	University of Central Florida	47.049	70,478
DMS1108973	University of Central Florida	47.049	48,167
DMS-1109022	Florida International University	47.049	39,870
DMS1109063	University of Central Florida	47.049	48,883
DMS1115615	University of Central Florida	47.049	16,997
DMS-1136857	New College of Florida	47.049	9,940
DMS-1265375	University of South Florida	47.049	32,413
DMS1312644	University of Central Florida	47.049	15,848
DMS1312883	University of Central Florida	47.049	45,093
DMS-1414685	University of Central Florida	47.049	23,213
DNS-0846477	Florida Gulf Coast University	47.049	1,177
PHY 1205565	Florida International University	47.049	126,016
PHY00969935	University of Florida	47.049	182,143
PHY01005036	University of Florida	47.049	171,717
PHY01068138	University of Florida	47.049	139,423
PHY01205512	University of Florida	47.049	624,428
PHY01205591	University of Florida	47.049	58,291
	•		
PHY01205906	University of Florida	47.049	42,844
PHY01306069	University of Florida	47.049	103,395
PHY01306594	University of Florida	47.049	96,527
PHY01313502	University of Florida	47.049	51,366
PHY01314529	University of Florida	47.049	5,412
PHY-0802184	Florida International University	47.049	719,245
PHY-0808790	University of Central Florida	47.049	88,303
PHY-0854744	Florida International University	47.049	59,082
PHY1068604	University of Central Florida	47.049	189,811
PHY1068785	University of Central Florida	47.049	71,756
PHY-1126345	University of North Florida	47.049	445
PHY-1204334	Florida Atlantic University	47.049	29,913
PHY-1205396	Florida International University	47.049	43,342
PHY-1205968	Florida Atlantic University	47.049	19,297
PHY-1219444	Florida International University	47.049	2,500
PHY-1305387	Florida Atlantic University	47.049	2,716
PHY-1314131	Florida International University	47.049	2,014
PHY-1344247	Florida International University	47.049	19,631
RB011-G9	University of South Florida	47.049	205,705
Sub Award No. 363460 Sub 3	Florida International University	47.049	4,009
Subaward No. 00002128 Prime Number #PHY-1102	Florida International University	47.049	28,126
#4059	•	47.050	
	University of South Florida		3,183
0622670	Florida State University	47.050	1,773
0727243	Florida State University	47.050	11,094
0833001	Florida State University	47.050	35,181
0925404	Florida State University	47.050	7,198
0927583	Florida State University	47.050	102,290
0928271	Florida State University	47.050	23,816
0930429	Florida State University	47.050	81,627
0931198	Florida State University	47.050	39,585
0947784	Florida State University	47.050	269,520
0958602	Florida State University	47.050	40,485
		47.050	10,695

EDERAL AWARDING AGENCY / WARD NUMBER	ADMINISTERING AGENCY	CFDA NUMBER	2013-2014 EXPENDITURES
0960500	Florida State University	47.050	107,572
0961485	Florida State University	47.050	136,045
0961970	Florida State University	47.050	67,632
0962158	Florida State University	47.050	127,369
1032403	Florida State University	47.050	38,327
1034764	Florida State University	47.050	87,567
1037936	Florida State University	47.050	85,417
1047282	Florida State University	47.050	10,673
1049131	Florida State University	47.050	23,074
105503	University of Florida	47.050	4,173
1061110	Florida State University	47.050	101,981
113879	University of Florida	47.050	1,386
1139479	Florida State University	47.050	111,095
1155257	Florida State University	47.050	80,434
1155320	Florida State University	47.050	37,484
1155579	Florida State University	47.050	36,310
1158984	Florida State University	47.050	267,547
1226704	Florida State University	47.050	7,404
1231803	Florida State University	47.050	140,365
1234646	Florida State University	47.050	52,957
1241292	Florida State University	47.050	74,844
1260287	Florida State University	47.050	107,931
1354834	Florida State University	47.050	3,730
1357140	Florida State University	47.050	9,710
1404855	Northwest Florida State College	47.050	26,864
42187939	Florida State University	47.050	32,647
502044	Florida State University	47.050	4,559
55347	University of Florida	47.050	2,315
57418	University of Florida	47.050	1
750382	University of South Florida	47.050	15,901
AGS 1103108	University of South Florida	47.050	56,005
AGS00940248	University of Florida	47.050	75,678
AGS-0962970	Florida A & M University	47.050	57,577
AGS-0302970 AGS-1233011		47.050 47.050	
	Florida International University		73,974
ATM-0823476	University of South Florida	47.050	1,551
ATM0850396	University of Central Florida	47.050	3,674
BA-33	Florida State University	47.050	11
BA-45, Tasks 54521 & 54524/PO#T346A45	Florida International University	47.050	41,690
CBET-1318140	Florida International University	47.050	30,561
CGS DIMAC / NSF-1138814	Florida International University	47.050	37,266
EAR 1053433	University of Florida	47.050	69,448
EAR00609952	University of Florida	47.050	34,571
EAR00819769	University of Florida	47.050	55,039
EAR01014506	University of Florida	47.050	53,464
EAR01045609	University of Florida	47.050	47,562
EAR01053033	University of Florida	47.050	87,944
EAR01053465	University of Florida	47.050	49,733
EAR01119038	University of Florida	47.050	59,716
EAR01145212	University of Florida	47.050	79,415
	University of Florida	47.050	50,101
EAR01154039			
EAR01204445	University of Florida	47.050	19,994
EAR01220532	University of Florida	47.050	18,520
EAR01251814	University of Florida	47.050	29,293
EAR01338285	University of Florida	47.050	15,629
EAR01347476	University of Florida	47.050	11,145
EAR01358919	University of Florida	47.050	1,770
EAR01434950	University of Florida	47.050	8,852
EAR-1015509	Florida International University	47.050	110,987
EAR-1043323	University of South Florida	47.050	90,531
EAR-1044953	Florida Atlantic University	47.050	18,991
EAR-1053517	University of South Florida	47.050	8,357
EAR-1204079	University of South Florida	47.050	36,867
EAR-1204685	University of North Florida	47.050	55,857
EAR-1204762	Florida International University	47.050	275,646
EAR-1225998	Florida International University	47.050	7,996
EAR-1414692	Florida Atlantic University	47.050	16,250
GEO-1108223	Florida International University	47.050	103,152
ICER-1342969	University of South Florida	47.050	87,622
	Florida International University	47.050	174

EDERAL AWARDING AGENCY / WARD NUMBER	ADMINISTERING AGENCY	CFDA NUMBER	2013-2014 EXPENDITURE
OCE 1158167	University of South Florida	47.050	34,722
OCE00850413	University of Florida	47.050	22,587
OCE00960999	University of Florida	47.050	39,992
OCE01030822	University of Florida	47.050 47.050	1,782
	•		
OCE01056980	University of Florida	47.050	80,171
OCE01060844	University of Florida	47.050	27,101
OCE01061374	University of Florida	47.050	58,881
OCE01130359	University of Florida	47.050	97,010
OCE01131016	University of Florida	47.050	98,926
OCE01155495	University of Florida	47.050	68,713
OCE01325227	University of Florida	47.050	131,516
OCE-0649216	Florida Atlantic University	47.050	12,435
OCE-0927054	University of South Florida	47.050	12,652
OCE0961670	University of South Florida	47.050	15,311
OCE-1029778	University of South Florida	47.050	74
OCE-1049670	University of South Florida	47.050	30,461
	· · · · · · · · · · · · · · · · · · ·		
OCE-1050534	University of South Florida	47.050	3,786
OCE-1053190	Florida International University	47.050	3,605
DCE-1130786	Florida International University	47.050	261,862
DCE-1208784	Florida International University	47.050	150,252
DCE-1220110	University of South Florida	47.050	133,217
OCE-1235039	University of South Florida	47.050	91,925
OCE-1321500	Florida International University	47.050	25,012
OCE-1329408	Florida International University	47.050	138,214
OCE-1335207	University of South Florida	47.050	13,929
DCE-1335375	· · · · · · · · · · · · · · · · · · ·	47.050	
	Florida Gulf Coast University		11,111
OCE-1357141	Florida A & M University	47.050	198
DCE-963028-006	University of South Florida	47.050	465,191
PHY-1219444	Florida International University	47.050	4,122
PLR01246275	University of Florida	47.050	46,246
PLR01347469	University of Florida	47.050	72,095
PLR-1430002	University of South Florida	47.050	11,343
SBDC Award - SP4800-13-2-1306	Florida International University	47.050	3,370
SUBAWARD 14-058	Florida Atlantic University	47.050	4,194
00000346	University of Central Florida	47.070	28,844
00001782	Florida State University	47.070	5,404
	•		
0016927 (011208-1)	Florida State University	47.070	118,009
06437310CNS	University of Florida	47.070	26,663
08036520IIS	University of Florida	47.070	71,562
0811413	University of Central Florida	47.070	5,305
0816838	Florida State University	47.070	44,196
845672	Florida State University	47.070	58,515
8468720CCF	University of Florida	47.070	69,967
8551230CNS	University of Florida	47.070	10,761
856045	University of Central Florida	47.070	72,559
9159140IIS	•	47.070	109,831
	University of Florida		
915926	Florida State University	47.070	10,876
9163840CCF	University of Florida	47.070	88,733
9166830CCF	University of Florida	47.070	17,926
9378690CCF	University of Florida	47.070	54,401
9379730CCF	University of Florida	47.070	40,508
9534470CNS	University of Florida	47.070	114,892
964413	Florida State University	47.070	135,270
0170000CCF	University of Florida	47.070	78,568
017880	Florida State University	47.070	21,347
048171	University of Central Florida	47.070	21,041
	•		
051067	University of Central Florida	47.070	12,113
065373	Florida State University	47.070	121,781
07824	University of Florida	47.070	66,264
112046	Florida State University	47.070	57,645
116447	Florida State University	47.070	95,641
11172610CNS	University of Florida	47.070	105,343
112876	University of Florida	47.070	17,117
11397070CNS	University of Florida	47.070	8,144
	•		
1449850IIS	University of Florida	47.070	40,150
1478130CNS	University of Florida	47.070	126,963
149344	Florida State University	47.070	82,690
200566	University of Central Florida	47.070	46,325

EDERAL AWARDING AGENCY / WARD NUMBER	ADMINISTERING AGENCY	CFDA NUMBER	2013-2014 EXPENDITURE
1217515	Florida State University	47.070	33,276
1218275	University of Central Florida	47.070	46,947
1228695	<u>•</u>	47.070	
	University of Central Florida	47.070 47.070	86,955
1318784	Florida State University		112,450
1319547	Florida State University	47.070	130,414
1319658	Florida State University	47.070	25,218
1347113	Florida State University	47.070	25,245
20100715-01-FAM	Florida A & M University	47.070	19,583
20100715-03-USF	University of South Florida	47.070	25,426
26-1007-49-62	Florida International University	47.070	10
26-1008-02-62, NSF CNS-1042341	Florida International University	47.070	37,411
88291	University of Florida	47.070	14,731
ACI01331782	University of Florida	47.070	32,567
ACI01339737	University of Florida	47.070	85,201
ACI-1339768	University of South Florida	47.070	24,169
ACI-1340867	Florida International University	47.070	169,287
ACI1340919	University of Central Florida	47.070	178,011
ACI-1357928	Florida International University	47.070	48,709
CCF00903430	University of Florida	47.070	27,214
CCF01018149	University of Florida	47.070	103,744
CCF01048217	University of Florida	47.070	51,844
CCF01117012	University of Florida	47.070	62,081
CCF01117695	University of Florida	47.070	79,240
CCF01128805	University of Florida	47.070	24,897
CCF01218388	University of Florida	47.070	47,730
	· ·		
CCF01218629	University of Florida	47.070	106,107
CCF01251599	University of Florida	47.070	19,212
CCF01320086	University of Florida	47.070	42,582
CCF-0639624	University of South Florida	47.070	84,529
CCF0746600	University of Central Florida	47.070	68,086
CCF0916715	University of Central Florida	47.070	41,084
CCF-0937964	Florida International University	47.070	121,057
CCF-0938045	Florida International University	47.070	97,339
CCF0953946	University of Central Florida	47.070	18,089
CCF1017262	University of Central Florida	47.070	42,830
CCF1117205	University of Central Florida	47.070	60,589
CCF1117241	University of Central Florida	47.070	103,913
	•		
CCF-1117254	University of South Florida	47.070	37,298
CCF1319884	University of Central Florida	47.070	9,130
CCF1320547	University of Central Florida	47.070	20,161
CCF1336123	University of Central Florida	47.070	43,542
CCF1337244	University of Central Florida	47.070	243
CCF1341966	University of Central Florida	47.070	18,729
CCF-1350451	University of South Florida	47.070	12,574
CCF1439182	University of Central Florida	47.070	22,163
CNS00746261	University of Florida	47.070	78,538
CNS00905308	University of Florida	47.070	94,210
CNS00931885	University of Florida	47.070	35,339
CNS00953284	University of Florida	47.070	58,336
	•		
CNS00963812	University of Florida	47.070	147,919
CNS01115184	University of Florida	47.070	11,178
CNS01115548	University of Florida	47.070	161,371
CNS01116970	University of Florida	47.070	63,638
CNS01149285	University of Florida	47.070	73,099
CNS01205573	University of Florida	47.070	10,929
CNS01217908	University of Florida	47.070	122,487
CNS01239274	University of Florida	47.070	69,494
CNS01239364	University of Florida	47.070	17,117
CNS01240171	University of Florida	47.070	19,854
	· ·		
CNS01265341	University of Florida	47.070	19,958
CNS01320694	University of Florida	47.070	34,347
CNS01333443	University of Florida	47.070	11,902
CNS01343356	University of Florida	47.070	21,566
CNS01344977	University of Florida	47.070	19,900
CNS0703927	University of Central Florida	47.070	14,846
CNS-0742736	University of South Florida	47.070	38,293
CNS-0742730	Florida International University	47.070	
	•		73,071
CNS-0821345	Florida International University	47.070	167,920
CNS-0855078	Florida International University	47.070	13,374

EDERAL AWARDING AGENCY / WARD NUMBER	ADMINISTERING AGENCY	CFDA NUMBER	2013-2014 EXPENDITURES
CNS-0917021	Florida International University	47.070	47,865
CNS-092031	Florida Atlantic University	47.070	14,909
CNS-0939138	Florida A & M University	47.070	100,348
CNS-0952420	University of South Florida	47.070	141,057
CNS-1018108	Florida International University	47.070	73,863
CNS-1018262	Florida International University	47.070	169,613
CNS-1035594	University of South Florida	47.070	138,321
CNS-1057661	Florida International University	47.070	5,073
CNS1115665	University of Central Florida	47.070	107,128
CNS-1116318	Florida International University	47.070	133,031
CNS-1117016	Florida International University	47.070	95,467
CNS-1126619	Florida International University	47.070	213,554
CNS1156990	University of Central Florida	47.070	117,447
	Florida International University	47.070	35,305
CNS-1158701	•		
CNS-1229616	Florida Atlantic University	47.070	10,729
CNS-1253944	Florida International University	47.070	16,875
CNS-1263124	Florida International University	47.070	75,258
CNS1319105	University of Central Florida	47.070	44,216
CNS-1320426	Florida International University	47.070	10,226
CNS1321403	University of Central Florida	47.070	68,392
CNS-1352883	University of South Florida	47.070	23,077
CNS-1406968	Florida International University	47.070	9,026
Grant # CNS-1346688	Florida International University	47.070	42,281
HRD-0833093	Florida International University	47.070	57,500
IIS 1217247	University of Central Florida	47.070	34,347
IIS00845439	University of Florida	47.070	150,972
IIS00964197	University of Florida	47.070	83,152
IIS01065081	University of Florida	47.070	69,747
IIS01143963	University of Florida	47.070	14,680
IIS01161491	University of Florida	47.070	147,846
	•		
IIS01330149	University of Florida	47.070	1,627
IIS01433228	University of Florida	47.070	8,842
IIS-0713560	University of South Florida	47.070	48,286
IIS0845921	University of Central Florida	47.070	83,564
IIS0916868	University of Central Florida	47.070	35,510
IIS-0943753	Florida International University	47.070	18,181
IIS1002507	University of Central Florida	47.070	56,002
IIS1064427	University of Central Florida	47.070	75,859
IIS1116615	University of Central Florida	47.070	83,643
IIS-1117303	University of South Florida	47.070	74,231
IIS-1117699	University of South Florida	47.070	98,311
IIS-1213026	Florida International University	47.070	160,024
IIS-1217676	University of South Florida	47.070	64,701
IIS-1253980	University of South Florida	47.070	61,281
IIS-1319802	University of South Florida	47.070	96,001
IIS1417007	University of Central Florida	47.070	4,902
Subk #: R01704	Florida International University	47.070	53,512
#IOS-1257761	Indian River State College	47.074	28,726
0717221	Florida State University	47.074	2,268
0812753	,		
	University of Central Florida	47.074	5,280
0822626	Florida State University	47.074	27,017
0841158	Florida State University	47.074	89,293
0841447	Florida State University	47.074	10,752
0848337	Florida State University	47.074	52,921
0919124	Florida State University	47.074	2,498
0920117	University of South Florida	47.074	351
0934451	Florida State University	47.074	74,965
0950002	Florida State University	47.074	23,390
0952579	Florida State University	47.074	262,764
0969926	Florida State University	47.074	20,373
100432	University of Florida	47.074	84,215
1020808	Florida State University	47.074	47,059
1021632	Florida State University	47.074 47.074	62,036
	· · · · · · · · · · · · · · · · · · ·		
1025954 104141	Florida State University	47.074 47.074	26,517
104141	University of Florida	47.074	8,760
1050340	Florida International University	47.074	71,138
1050469	Florida State University	47.074	161
105148	University of Florida	47.074	77,012
10517890IOS	University of Florida	47.074	97,551

EDERAL AWARDING AGENCY / WARD NUMBER	ADMINISTERING AGENCY	CFDA NUMBER	2013-2014 EXPENDITURES
1052333	Florida State University	47.074	147,968
1052942	Florida State University	47.074	65,229
108818	University of Florida	47.074	38,979
	· ·		
111023	University of Florida	47.074	19,849
1110738	Florida State University	47.074	406
1110773	Florida State University	47.074	5,177
111575	University of Florida	47.074	9,547
11165610IOS	University of Florida	47.074	726,756
1120516	Florida State University	47.074	110,017
11213920IOS	University of Florida	47.074	165,658
1121771	Florida State University	47.074	211,451
1145978	Florida State University	47.074	297,931
1145999	Florida State University	47.074	95,353
	•		
1146607	Florida State University	47.074	99,324
1149763	Florida State University	47.074	246,672
1158284	Florida State University	47.074	141,238
12019430IOS	University of Florida	47.074	109,936
1241889	University of South Florida	47.074	73,274
1257735	Florida State University	47.074	65,803
1262351	Florida State University	47.074	53,476
1262476	Florida State University	47.074	60,694
1265431	Florida State University	47.074	223,637
12-NSF-1114	Florida International University	47.074	33,172
1311144	Florida State University	47.074	5,560
1311145	Florida State University	47.074	3,995
1311150	Florida State University	47.074	4,368
1311469	Florida State University	47.074	3,412
1354775	Florida State University	47.074	13,560
1358501	Florida State University	47.074	13,947
	•		
201302358-01	Florida International University	47.074	116,057
331539	Florida Atlantic University	47.074	14,169
300001404-03	University of South Florida	47.074	41,399
31529	University of Florida	47.074	688
82256	University of Florida	47.074	65,196
86063	University of Florida	47.074	186,447
86869	University of Florida	47.074	268,396
88102	University of Florida	47.074	187,141
	· ·		
88423	University of Florida	47.074	18,374
90228	University of Florida	47.074	500
94758	University of Florida	47.074	105,669
96782	University of Florida	47.074	37,072
CHE-1213683	Florida International University	47.074	86,146
DBI00703273	University of Florida	47.074	4,427
DBI01156528	University of Florida	47.074	58,789
DBI01203120	University of Florida	47.074	61,727
	•		
DBI01262451	University of Florida	47.074	7,520
DBI01318527	University of Florida	47.074	263,068
DBI01342582	University of Florida	47.074	105,424
DBI01353423	University of Florida	47.074	813
DBI-0620409	Florida International University	47.074	507,826
DBI-0850203	Florida International University	47.074	102,746
DBI-0850206	University of South Florida	47.074	16,592
	Ţ.		
DBI-1156900	Florida A & M University	47.074	59,619
DBI-1262545	University of South Florida	47.074	28,863
DBI-1318234	Florida Atlantic University	47.074	21,086
DBI-1319005	University of South Florida	47.074	1,352
DEB00747195	University of Florida	47.074	33,694
DEB00827609	University of Florida	47.074	4,067
DEB00841596	University of Florida	47.074	241,385
	· ·		
DEB00922003	University of Florida	47.074	22,017
DEB00953677	University of Florida	47.074	109,157
DEB00955713	University of Florida	47.074	100,577
DEB00956371	University of Florida	47.074	143,259
DEB01022720	University of Florida	47.074	171,059
DEB01025901	University of Florida	47.074	6,390
DEB01035318	University of Florida	47.074	9,707
	· ·		
DEB01114924	University of Florida	47.074	254,203
DEB01114953	University of Florida	47.074	819
DEB01118823	University of Florida	47.074	115,466

FEDERAL AWARDING AGENCY / AWARD NUMBER	ADMINISTERING AGENCY	CFDA NUMBER	2013-2014 EXPENDITURES
DEB01120682	University of Florida	47.074	229,566
DEB01146065	University of Florida	47.074	113,416
DEB01149980	University of Florida	47.074	129,397
DEB01208256	University of Florida	47.074	21,236
DEB01208428	University of Florida	47.074	280,599
DEB01210404	University of Florida	47.074	6,230
DEB01256742	University of Florida	47.074	41,513
DEB01257741	University of Florida	47.074	85,607
DEB01310760	University of Florida	47.074	18,384
DEB01310805	University of Florida	47.074	3,295
DEB01310824	University of Florida	47.074	1,988
DEB01310839	University of Florida	47.074	15,696
DEB01310863	University of Florida	47.074	13,046
DEB01342705	University of Florida	47.074	4,248
DEB01343144	University of Florida	47.074	34,282
DEB01353211	University of Florida	47.074	2,057
DEB01354585	University of Florida	47.074	1,574
DEB01354783	University of Florida	47.074	384
DEB01404895	University of Florida	47.074	298
DEB01406650	University of Florida	47.074	356
DEB01406960	University of Florida	47.074	47
DEB07-32903	Florida International University	47.074	7,997
DEB-0841777	Florida International University	47.074	9,453
DEB-0842235	Florida International University	47.074	118,507
DEB-1025915	University of South Florida	47.074	84,265
DEB-1059236	University of South Florida	47.074	244
DEB-1110620	Florida A & M University	47.074	1,305
DEB-1120330	University of South Florida	47.074	59,463
DEB-1145522	Florida International University	47.074	13,860
DEB1146374	University of Central Florida	47.074	126,709
DEB1153179	University of Central Florida	47.074	106,543
DEB-1237517	Florida International University	47.074	563,207
DEB-1239976	University of South Florida	47.074	205,480
DEB1256968	University of Florida	47.074	47,480
DEB-1257655	Florida International University	47.074	36,348
DEB-1311464	Florida International University	47.074	2,096
DEB-1419960	University of South Florida	47.074	25,603
EF01115210	University of Florida	47.074	2,208,079
EF01241860	University of Florida	47.074	121,542
IOS00746756	University of Florida	47.074	165,577
IOS00845455	University of Florida	47.074	197,315
IOS00919975	University of Florida	47.074	25,372
IOS00919973	University of Florida	47.074	136,807
	•		
IOS00923312	University of Florida University of Florida	47.074 47.074	581,634
IOS00923975	,	47.074 47.074	407,628
IOS00926802	University of Florida		28,061
IOS01021769	University of Florida	47.074	111,779
IOS01025398	University of Florida	47.074	616,505
IOS01051890	University of Florida	47.074	193,701
IOS01120130	University of Florida	47.074	178,498
IOS01121739	University of Florida	47.074	135,642
IOS01146175	University of Florida	47.074	94,951
IOS01146575	University of Florida	47.074	156,150
IOS01247362	University of Florida	47.074	84,351
IOS01257150	University of Florida	47.074	109,708
IOS01257298	University of Florida	47.074	80,618
IOS01318772	University of Florida	47.074	103,119
IOS01338420	University of Florida	47.074	3,368
IOS-0820639	Florida Atlantic University	47.074	4,134
IOS-0841502	University of South Florida	47.074	13,602
IOS-0920022	New College of Florida	47.074	5,247
IOS-0923880	New College of Florida	47.074	35,597
IOS-0956603	Florida International University	47.074	99,106
IOS-1021646	Florida Atlantic University	47.074	79,450
IOS-1146882	University of South Florida	47.074	218,506
IOS-1209747	University of South Florida	47.074	1,442
IOS1253493	University of Central Florida	47.074	168,810
IOS-1257532	University of South Florida	47.074	104,265

EDERAL AWARDING AGENCY / WARD NUMBER	ADMINISTERING AGENCY	CFDA NUMBER	2013-2014 EXPENDITURES
IOS-1350929	University of South Florida	47.074	22,438
KGK692SB003 120	University of Central Florida	47.074	67,474
MCB00746533	University of Florida	47.074	43,560
MCB01020940	University of Florida	47.074	88,065
MCB01050883	University of Florida	47.074	60,887
MCB01153413	University of Florida	47.074	392,357
	•		
MCB01158000	University of Florida	47.074	224,911
MCB01158110	University of Florida	47.074	129,860
MCB01329467	University of Florida	47.074	104,796
MCB-0939014	University of South Florida	47.074	172,518
MCB-1021831	Florida International University	47.074	151,423
OCE-0745606	Florida International University	47.074	9,608
OCE-1156659	University of North Florida	47.074	101,545
R01352	Florida A & M University	47.074	3,843
Subaward 478605-19A71	Florida International University	47.074	47,606
UF11174	Florida State University	47.074	689,073
	· · · · · · · · · · · · · · · · · · ·		
00100195 BCS01053864	University of Florida	47.075	101,830
0724686	Florida State University	47.075	1,738
0810096	Florida State University	47.075	4,251
0842620	Florida State University	47.075	22,884
0921154	Florida State University	47.075	96,963
0965700	Florida State University	47.075	108,372
1026529	University of Central Florida	47.075	32,384
1062924	Florida State University	47.075	28,051
108667	· · · · · · · · · · · · · · · · · · ·		
	University of Florida	47.075	26,050
109654	University of Florida	47.075	42,872
112035	University of Florida	47.075	3,387
112038	University of Florida	47.075	34,262
1122785	Florida State University	47.075	81,879
11237100SES	University of Florida	47.075	1,446
1127704	Florida State University	47.075	110,075
1127992	Florida State University	47.075	73,903
1142196	Florida State University	47.075	2,610
	· · · · · · · · · · · · · · · · · · ·		
11525200BCS	University of Florida	47.075	16,023
11547380BCS	University of Florida	47.075	5,650
1204609	Florida State University	47.075	49,284
1227298	Florida State University	47.075	16,951
1233352	University of South Florida	47.075	1,068
1251520	Florida State University	47.075	117,796
1349559	Florida State University	47.075	27,840
2193-016641	University of North Florida	47.075	4,862
333-1720	University of South Florida	47.075	21,319
394076-87C5	University of South Florida	47.075	22,263
	,		
BCM01323876	University of Florida	47.075	63,956
BCS00820687	University of Florida	47.075	82,980
BCS00922429	University of Florida	47.075	40,277
BCS01111397	University of Florida	47.075	29,289
BCS01118369	University of Florida	47.075	39,449
BCS01203557	University of Florida	47.075	896
BCS01216749	University of Florida	47.075	13,849
BCS01222456	University of Florida	47.075	18,047
BCS01225876	University of Florida	47.075	9,610
	•		
BCS01231264	University of Florida	47.075	109,727
BCS01240920	University of Florida	47.075	14,520
BCS01260255	University of Florida	47.075	10,287
BCS01302813	University of Florida	47.075	7,159
BCS-0948988	Florida International University	47.075	16,269
BCS-1026248	University of South Florida	47.075	25,967
BCS-1027761	Florida Atlantic University	47.075	14,305
	Florida International University		
BCS-1057898	•	47.075	130,959
BCS-1062947	University of South Florida	47.075	7,730
BCS-1111497	University of South Florida	47.075	7,245
BCS-1112642	University of South Florida	47.075	7,512
BCS1123377	University of Central Florida	47.075	2,108
BCS-1125669	University of South Florida	47.075	1,988
BCS-1241943	University of South Florida	47.075	11,249
	•		
BCS-1251653	University of South Florida	47.075	31,685
BCS-1261812	University of South Florida	47.075	56,270
BCS-1345570	University of South Florida	47.075	21,897

EDERAL AWARDING AGENCY / WARD NUMBER	ADMINISTERING AGENCY	CFDA NUMBER	2013-2014 EXPENDITURI
BCS-1357449	Florida International University	47.075	679
E2030291	Florida State University	47.075	27,030
PD050009009	University of Florida	47.075	2,930
PD050029013	University of Florida	47.075 47.075	103,84
	•		
SES - 1045624	Florida International University	47.075	30,644
SES00922370	University of Florida	47.075	16,749
SES01026165	University of Florida	47.075	71,970
SES01028329	University of Florida	47.075	21,59
SES01115618	University of Florida	47.075	112,71
SES01123758	University of Florida	47.075	34,10
SES01228419	University of Florida	47.075	1,42
ES01325107	University of Florida	47.075	28,25
ES01327359	University of Florida	47.075	5,39
ES01415467	University of Florida	47.075	121,05
SES-1155692	Florida International University	47.075	6,62
ES-1252074	Florida International University	47.075	60,94
MA-1209172	University of North Florida	47.075	17,09
ub Award 21936-S2 Prime SES-1030164	Florida International University	47.075	17,60
	•		
DUE-1304628	Indian River State College	47.076	311,22
806245	Florida State University	47.076	16
836863	University of South Florida	47.076	32,12
930164	Florida State University	47.076	82
952090	Florida State University	47.076	231,40
963146	University of Central Florida	47.076	148,86
966249	University of Central Florida	47.076	176,79
003554	University of Central Florida	47.076	36,66
027217	Florida State University	47.076	431,41
043919	University of South Florida	47.076	38,36
044315	Florida State University	47.076	364,47
07464	University of Florida	47.076	18,00
08676	•	47.076	39
	University of Florida		
08677	University of Florida	47.076	19,81
104234	Seminole State College of Florida	47.076	22,97
10500	University of Florida	47.076	437,92
13000524031564	Florida State University	47.076	4,74
161194	Florida State University	47.076	66,16
161228	University of Central Florida	47.076	316,56
2-0002NSF	University of South Florida	47.076	32,26
205208	South Florida State College	47.076	106,12
241525	Florida State University	47.076	18,97
252338	Florida State University	47.076	37,07
259462	Florida State University	47.076	58,67
263-1007-00-B	Hillsborough Community College	47.076	12,26
304382	Florida State University	47.076	133,52
305150	Florida State University	47.076	123,58
3-180-332521	University of West Florida	47.076	17,00
4-145-340681	University of South Florida	47.076	3,7
014-00987-01	University of Central Florida	47.076	167,09
94915	Florida A & M University	47.076	6,07
10125418	University of Central Florida	47.076	81,35
47026	University of West Florida	47.076	2,50
849-FSU	Florida State University	47.076	25,66
6735H	Florida International University	47.076	7,59
GREEMENT 51830	Florida Atlantic University	47.076	27,73
greement, NSF 12-69	Florida International University	47.076	33,88
<u> </u>	•		
3644	University of Central Florida	47.076	17,65
GS DIMAC	Florida International University	47.076	13,37
GE01315138	University of Florida	47.076	1,509,34
GE-1038321	Florida International University	47.076	177,88
GE1144246	University of Central Florida	47.076	102,88
RL 1338512	University of Central Florida	47.076	159,02
RL00909976	University of Florida	47.076	55,48
RL01118168	University of Florida	47.076	488,16
RL01322725	University of Florida	47.076	143,27
	•		
RL0840297	University of Central Florida	47.076	60,27
RL-0940839	University of South Florida	47.076	42
RL-1109121	Florida International University	47.076	140,16
DRL1114621	University of Central Florida	47.076	42,48
DRL1138325	University of Central Florida	47.076	14,30

EDERAL AWARDING AGENCY / WARD NUMBER	ADMINISTERING AGENCY	CFDA NUMBER	2013-2014 EXPENDITURES
DRL-1139510	University of South Florida	47.076	273,186
DRL-1316433	Florida Atlantic University	47.076	402,444
DRL-1316782	University of South Florida	47.076	90,099
DRL-1431846	Florida International University	47.076	16,701
DUE - 1129437	Florida Gulf Coast University	47.076	51,726
DUE - 1259520	Florida Gulf Coast University	47.076	33,373
DUE - 1304342	Santa Fe College	47.076	74,539
DUE - 1323354	Florida Gulf Coast University	47.076	6,165
	,		
DUE - 1347640	Florida Gulf Coast University	47.076	55,269
DUE 1304382	Chipola College	47.076	28,555
DUE00920151	University of Florida	47.076	98,235
DUE01121111	University of Florida	47.076	146,005
DUE01139906	University of Florida	47.076	16,493
DUE01240035	University of Florida	47.076	144,864
DUE01245068	University of Florida	47.076	40,919
DUE01245529	University of Florida	47.076	104,653
DUE-0411022	Valencia College	47.076	13,877
DUE-0717392	University of South Florida	47.076	2,502
DUE-0756847	University of South Florida	47.076	338,958
DUE-0802436	Hillsborough Community College		
	, ,	47.076 47.076	47,073
DUE0806931	University of Central Florida	47.076	89,843
DUE-0833300	Florida International University	47.076	155,484
DUE-0903148	Florida SouthWestern State College	47.076	33,464
DUE-0941980	University of Central Florida	47.076	51,582
DUE-0968970	Daytona State College	47.076	278,594
DUE-1002750	Daytona State College	47.076	17,263
DUE-1003199	University of Central Florida	47.076	29,768
DUE-1003554	Seminole State College of Florida	47.076	14,317
DUE-1003554	Valencia College	47.076	11,419
DUE-1003807	Florida Keys Community College	47.076	19,213
	, , ,		
DUE-1043965	Hillsborough Community College	47.076	17,591
DUE-1043999	Valencia College	47.076	29,438
DUE-1044063	University of South Florida	47.076	6,247
DUE-1044111	University of South Florida	47.076	33,072
DUE-1044257	University of South Florida	47.076	37,389
DUE-1104108	State College of Florida, Manatee-Sarasota	47.076	11,394
DUE-1104214	Hillsborough Community College	47.076	444,613
DUE-1104214	University of South Florida	47.076	503,750
DUE-1104234	Daytona State College	47.076	5,850
DUE-1122757	University of South Florida	47.076	15,991
DUE-1123068	University of Central Florida	47.076	64,766
DUE-1134963	University of South Florida	47.076	14,630
DUE-1140191	Florida Atlantic University	47.076	12,560
DUE-1140490	University of South Florida	47.076	28,294
DUE-1140706	Florida International University	47.076	15,228
DUE1144377	University of Central Florida	47.076	603,727
DUE-1202690	Florida International University	47.076	88,867
DUE-1203500	University of Central Florida	47.076	21,525
DUE-1204751	University of South Florida	47.076	71,990
DUE-1204800	Daytona State College	47.076	400,629
DUE-1204983	Seminole State College of Florida	47.076	303,251
DUE1205954	University of Central Florida	47.076	25,818
	· · · · · · · · · · · · · · · · · · ·		
DUE-1224868	University of South Florida	47.076	35,220
DUE-1225742	Florida International University	47.076	107,768
DUE-1239946	University of South Florida	47.076	177,741
DUE-1244807	Florida Atlantic University	47.076	138,412
DUE1245747	University of Central Florida	47.076	30,980
DUE1246024	University of Central Florida	47.076	53,718
DUE-1261914	Hillsborough Community College	47.076	66,924
DUE1303732	University of Central Florida	47.076	389,477
DUE-1304628	Valencia College	47.076	49,260
	<u> </u>		
DUE-1304966	Valencia College	47.076	119,594
DUE-1322586	University of South Florida	47.076	50,968
DUE-1322957	Valencia College	47.076	503
DUE-1323242	Florida International University	47.076	4,406
DUE-1323275	University of South Florida	47.076	17,992
DUE1341340	University of Central Florida	47.076	20,606
DUE1347515	University of Central Florida	47.076	10,446
			, . 10

FEDERAL AWARDING AGENCY / AWARD NUMBER	ADMINISTERING AGENCY	CFDA NUMBER	2013-2014 EXPENDITURES
DUE-1347753	University of South Florida	47.076	56,846
DUE-1416006	University of South Florida	47.076	30,979
E2027291	Florida State University	47.076	1,039
FAMU Project#004213 (Sub C-3916)	Florida International University	47.076	349,617
HRD00833439	University of Florida	47.076	140,890
HRD01246587	University of Florida	47.076 47.076	181,912
HRD-0630370 HRD-0703510	Florida A & M University Florida A & M University	47.076 47.076	1,167 58,264
HRD-0833093	Florida International University	47.076	456,091
HRD-0930187	Florida International University	47.076	2,592
HRD-0932137	Florida A & M University	47.076	115,341
HRD-1056890	Florida A & M University	47.076	312
HRD-1106992	Florida International University	47.076	169,800
HRD-1107214	University of West Florida	47.076	118,700
HRD-1238524	Florida A & M University	47.076	76,684
HRD-1301998	Florida A & M University	47.076	62
HRD1304953	University of Central Florida	47.076	210,819
HRD-1304966	Seminole State College of Florida	47.076	37,115
HRD-1304966	Lake-Sumter State College	47.076	32,881
HRD1332520	Florida A & M University	47.076	137,188
IFS-1402-001	University of North Florida	47.076	4,997
P165762 (PRIME# DUE-1022750) RR2163174943516 / PRIME D	Florida Atlantic University University of Central Florida	47.076 47.076	10,244 6,980
SUBAWARD# 4101-56008	Florida Atlantic University	47.076	4,987
Subcontract C-3649	Florida International University	47.076	54,750
USF-NSFBretz-02	University of South Florida	47.076	1,578
0922651	Florida State University	47.078	26,920
1202992	Florida State University	47.078	7,674
ANT-0944511	University of South Florida	47.078	83,515
ANT-1246378	University of South Florida	47.078	47,366
ARC00806271	University of Florida	47.078	24,265
ARC0120773	University of Florida	47.078	106,866
ARC-1220032	University of South Florida	47.078	26,699
PLR01303940	University of Florida	47.078	885
0652048	University of Central Florida	47.079	513
1032300	University of Central Florida	47.079	1,420
112858	University of Florida	47.079	4,901
1243510 48026.B, Prime OISE-1129076	University of South Florida Florida International University	47.079 47.079	670,041 329,751
71442	University of Florida	47.079	13,762
83765	University of Florida	47.079	126,650
DMR01007937	University of Florida	47.079	136,116
DMS01115297	University of Florida	47.079	43,354
DMS01115568	University of Florida	47.079	59,346
OISE00966884	University of Florida	47.079	740,979
OISE00968313	University of Florida	47.079	379,771
OISE01103598	University of Florida	47.079	11,229
OISE01129412	University of Florida	47.079	48,732
OISE01157675	University of Florida	47.079	3,275
OISE-0730065	Florida International University	47.079	225,898
OISE 1010539	University of Central Florida	47.079 47.070	23,089
OISE-1019538 OISE1157619	Florida International University University of Central Florida	47.079 47.079	1,307 6,634
SAF 12-02	University of South Florida	47.079	4,946
UF-EIES-1003030-FSU	Florida State University	47.079	136,216
UKC2-7037-KV-11	University of South Florida	47.079	1,513
0920475	University of South Florida	47.080	34,319
0963053	Florida International University	47.080	2,826,157
100648	University of Florida	47.080	114,109
100649	University of Florida	47.080	2,192
102122	University of Florida	47.080	28,635
1025767	University of Central Florida	47.080	2,156
12295760OCI	University of Florida	47.080	188,733
1245758	Florida State University	47.080	6,451
78676	University of Florida	47.080	205,431
95654 08385	University of Florida	47.080 47.080	10,273
98385 OCI 00832587	University of Florida University of Florida	47.080 47.080	12,913 1,627
OCI00832387 OCI01007115	University of Florida	47.080	143,780
-			

EDERAL AWARDING AGENCY / WARD NUMBER	ADMINISTERING AGENCY	CFDA NUMBER	2013-2014 EXPENDITURES
OCI01147910	University of Florida	47.080	34,551
OCI01245880	University of Florida	47.080	18,939
OCI-1246185	Florida International University	47.080	194,329
0838901	Florida State University	47.082	385,927
0843334	Florida State University	47.082	7,202
	•		
08528690ATM	University of Florida	47.082	98,620
0855322	University of Central Florida	47.082	42,022
0903579	Florida State University	47.082	23,402
0905387	University of Central Florida	47.082	5,031
0906562	University of Central Florida	47.082	9,877
0911074	Florida State University	47.082	6,381
0911109	Florida State University	47.082	7,899
09115530CHE	University of Florida	47.082	7,111
09144740CNS	University of Florida	47.082	33,321
09163910CNS	University of Florida	47.082	5,983
0918362	Florida State University	47.082	1,657
0919983	Florida State University	47.082	69
0920821	Florida State University	47.082	17,484
0921436	Florida State University	47.082	14,893
0923070	Florida State University	47.082	1,390,209
0924772	Florida State University	47.082	15,713
0928279	Florida State University	47.082	2,139
0930170	University of Central Florida	47.082	47,861
09319690CNS	University of Florida	47.082	27,375
0934702	Florida State University	47.082	183,005
09446390ANT	University of Florida	47.082	1,171
1016942	Florida State University	47.082	4,006,366
	•		
53-000366	University of South Florida	47.082	83
79818	University of Florida	47.082	4
A109-0555-5001	University of Florida	47.082	24,143
AA-5-31750-01	University of Florida	47.082	3,056
Agreement 1766, PO#9500010136, Prime Grant 094	Florida International University	47.082	4,179
ANT-0838776	University of South Florida	47.082	70,499
ARC - 0856710	Florida International University	47.082	283,652
AST00904421	University of Florida	47.082	205,743
ATM00852747	University of Florida	47.082	39,674
ATM-0847332	Florida International University	47.082	131,670
	•		
BCS-0958615	Florida Atlantic University	47.082	8,005
CBET 0932989	University of Florida	47.082	22,444
CBET00853707	University of Florida	47.082	7,126
CBET-0846510	University of South Florida	47.082	112,868
CCF00845721	University of Florida	47.082	49,191
CHE00848236	University of Florida	47.082	52,492
CHE-0840547	University of South Florida	47.082	46,601
CMMI-0928740	Florida International University	47.082	929
CNS00916486	University of Florida	47.082	29,678
CNS-0959985	Florida International University	47.082	301,425
DEB00845392	University of Florida	47.082	38,505
	•		
EAR00844187	University of Florida	47.082	75,127
EAR00851893	University of Florida	47.082	9,439
EAR00910794	University of Florida	47.082	13,308
EAR-0911366	University of South Florida	47.082	3,957
ECCS0846672	University of Central Florida	47.082	106,330
ECCS-0901178	University of South Florida	47.082	25,281
ECCS-0925929	University of South Florida	47.082	483
FP40184/UAF 14-0019A	University of South Florida	47.082	42,706
IIS0845159	University of Central Florida	47.082	163,896
	•		
IOS00926855	University of Florida	47.082	10,807
MCB00845162	University of Florida	47.082	214,070
OISE-0934078	Florida International University	47.082	50,460
PHY00855299	University of Florida	47.082	8,183
PHY00855503	University of Florida	47.082	2,667
PHY-0855315	Florida Atlantic University	47.082	17,732
106402	University of Florida	47.UNK	171,450
	•		
107046	University of Florida	47.UNK	20,414
1154122	University of Central Florida	47.UNK	38,959
225000524031892	Florida State University	47.UNK	38,038
48272	University of Florida	47.UNK	18
	University of Florida	47.UNK	63

FEDERAL AWARDING AGENCY / AWARD NUMBER	ADMINISTERING AGENCY	CFDA NUMBER	2013-2014 EXPENDITURES
57209	University of Florida	47.UNK	77
60977	University of Florida	47.UNK	185
7603F14133	University of Florida	47.UNK	26,134
7603F21108	University of Florida	47.UNK	3,557
ARCP2012-17NMY-Burne	Florida State University	47.UNK	22,941
ARCP2013-05CMY-Burne	•		
	Florida State University	47.UNK	8,338
BCS01329243	University of Florida	47.UNK	56,483
DMS01301692	University of Florida	47.UNK	54,232
ENG01338662	University of Florida	47.UNK	536,246
IPACHANGNIBIN	University of Central Florida	47.UNK	190,897
IPACHENRUEYHUNG	University of Central Florida	47.UNK	193,760
NEO0R001	Florida State University	47.UNK	10,402
OCE01233863	University of Florida	47.UNK	101,965
OCE01332718	University of Florida	47.UNK	92,396
PHY01260995	University of Florida	47.UNK	64,122
Total - National Science Foundation			\$140,524,492
U. S. Small Business Administration			
1-603001-Z-0116	University of West Florida	59.037	137,196
3-603001-Z-0010	University of West Florida	59.037	904,414
CARRYOVER #2-603001-Z-0010	University of West Florida	59.037	270,896
GRANT 11477363	University of West Florida	59.037	936,583
SBAHQ-14-B-0065	University of West Florida	59.037	137,783
SBDC Award - SP4800-13-2-1306	Florida International University	59.037	93,419
Total - U. S. Small Business Administration	Tionaa mamatana Giivoloky	00.007	\$2,480,291
U. S. Department of Veterans Affairs			
VA OMALLEY 0 KERRI	University of Florida	64.009	30,205
VA118-12-C0066	Florida State University	64.013	1,866,418
IPA for Kevin Fennel	University of Florida	64.018	92,335
08092013GRT11419	University of South Florida	64.022	47,448
103018	University of Florida	64.UNK	5,044
104379	University of Florida	64.UNK	4,075
104642	University of Florida	64.UNK	68,041
	•		
104726	University of Florida	64.UNK	2,438
105954	University of Florida	64.UNK	2,985
106322	University of Florida	64.UNK	29,093
106323	University of Florida	64.UNK	5,025
106324	University of Florida	64.UNK	10,403
106325	University of Florida	64.UNK	7,135
106761	University of Florida	64.UNK	4,849
106862	University of Florida	64.UNK	24,412
108872	University of Florida	64.UNK	26,687
109372	University of Florida	64.UNK	39,492
109442	University of Florida	64.UNK	67,230
109473	University of Florida	64.UNK	24,496
109598	University of Florida	64.UNK	34,834
110069	University of Florida	64.UNK	5,986
110167	University of Florida	64.UNK	47,521
110405	University of Florida	64.UNK	42,344
110419	University of Florida	64.UNK	32,933
	•		
110767	University of Florida	64.UNK	21,005
110768	University of Florida	64.UNK	8,948
110784	University of Florida	64.UNK	24,198
110876	University of Florida	64.UNK	5,742
110918	University of Florida	64.UNK	5,933
111213	University of Florida	64.UNK	37,855
111267	University of Florida	64.UNK	34,769
111550	University of Florida	64.UNK	45,071
111551	University of Florida	64.UNK	4,881
111596	University of Florida	64.UNK	51,992
112838	University of Florida	64.UNK	34,515
112921	University of Florida	64.UNK	2,061
114900	University of Florida	64.UNK	44
	•		
573D3607901	University of Florida	64.UNK	35,300
673D37052	University of Central Florida	64.UNK	27,132
Collins, Robert	University of Florida	64.UNK	1,098
Halan, Shivashankar	University of Florida	64.UNK	22,067

FEDERAL AWARDING AGENCY / AWARD NUMBER	ADMINISTERING AGENCY	CFDA NUMBER	2013-2014 EXPENDITURES
IPA	University of Central Florida	64.UNK	67,103
IPA - David Miller	University of Florida	64.UNK	4,842
IPA - Fan Ye	University of Florida	64.UNK	61,259
IPA - Irma J Matheny	University of Florida	64.UNK	52,453
IPA - KEITH WHITE	University of Florida	64.UNK	11
IPA - Rosana Resende	University of Florida	64.UNK	9,817
IPA - Sabra Pelham	University of Florida	64.UNK	3,608
IPA - Sylvain Dore	University of Florida	64.UNK	9,413
IPA - Thomas Mareci	University of Florida	64.UNK	12,825
IPA DIANE BIERNACKI	University of Florida	64.UNK	91,646
IPA for Lin Al	University of Florida	64.UNK	52,037
IPA for Philip Chase	University of Florida	64.UNK	24,240
IPA ZHIHONG YUAN	University of Florida	64.UNK	35,578
IPA-Abdullah Ahmad	University of Florida	64.UNK	7,648
IPAANDREWSANNA	University of Central Florida	64.UNK	21,403
IPA-Anthony Delisle	University of Florida	64.UNK	32,160
IPA-CYNTHIA GARVIN	University of Florida	64.UNK	54,856
IPAGOLDIEZBRIAN	University of Central Florida	64.UNK	19,439
IPAHUGHESCHARLES	University of Central Florida	64.UNK	21,920
IPA-IrawanSatriotomo	University of Florida	64.UNK	11,014
IPA-Nishanth Sunny	University of Florida	64.UNK	47,834
IPA-Song Lai	University of Florida	64.UNK	40,030
MX-M453N 20130626 095044	Florida International University	64.UNK	46,557
PO # 573D35071	University of Florida	64.UNK	10,753
PO# 6030D37008	University of Florida	64.UNK	19,480
PO# 5540D30026	University of Florida	64.UNK	31,518
USDept VA V573P06777	University of Florida University of Florida	64.UNK 64.UNK	1,117
V573P06660 V573P06707	,	64.UNK	938
V573P6923	University of Florida	64.UNK	11,953 772
V573P6930	University of Florida University of Florida	64.UNK	960
VA 0 IPA 0 HE, YONG	University of Florida	64.UNK	52,318
VA V573P06063	University of Florida	64.UNK	2,294
VA2450140C00014	University of Florida	64.UNK	20,943
VA2480120C00229	University of Florida	64.UNK	132,793
VA2480120C00331	University of Florida	64.UNK	79,835
VA2480P00076	University of Florida	64.UNK	482
VA2480P01664	University of Florida	64.UNK	33,326
VA248P1063	University of Florida	64.UNK	8,728
VA248P1335 573D05020	University of Florida	64.UNK	182
VA5730D15078	University of Florida	64.UNK	25,043
Yang "Will" Chen	University of Florida	64.UNK	13,383
Total - U. S. Department of Veterans Affairs	,	-	\$4,058,551
U. S. Environmental Protection Agency		=	φ4,030,331
101074	University of Florida	66.000	25.760
101274	University of Florida	66.202 66.410	35,768
106885	University of Florida University of Florida	66.419 66.419	9,846 23,796
90613 90619	University of Florida	66.419	118,349
X7-00D02412	Florida International University	66.436	550,085
X7-95469210	Florida International University	66.436	170,136
X7-95469410	Florida International University	66.436	8,783
105191	University of Florida	66.456	5,251
111866	University of Florida	66.456	78,902
CONTACT 27879 ENCUMB S007016	Florida Atlantic University	66.456	1,761
CONTRACT SRH34	Florida Atlantic University	66.456	5,575
107087	University of Florida	66.460	14,433
108733	University of Florida	66.460	67,911
110811	University of Florida	66.460	80,053
111390	University of Florida	66.460	35,437
112136	University of Florida	66.460	15,872
108403	University of Florida	66.474	31,054
MX-95459710	Florida A & M University	66.475	111,043
103648	University of Florida	66.509	28,621
108807	University of Florida	66.509	18,171
83518801	University of South Florida	66.509	157,975
83532601	University of Florida	66.509	328
83533401	University of Florida	66.509	82,483
RD-83383501	University of South Florida	66.509	1,553
	*		·

FEDERAL AWARDING AGENCY / AWARD NUMBER	ADMINISTERING AGENCY	CFDA NUMBER	2013-2014 EXPENDITURES
RD-83456701-0	University of Central Florida	66.509	51,287
RD-83519301	University of South Florida	66.509	304,821
UF-EIES-1200039-USF	University of South Florida	66.509	42,449
101117	University of Florida	66.511	4,425
91730901	Florida State University	66.514	17,086
FP09174520100	University of Florida	66.514	19,262
FP-91736801-0	Florida International University	66.514 66.514	9,514
FP-91737601-3 SU-83550301	University of South Florida Florida International University	66.516	18,007 10,190
EP0110C0000197	University of Florida	66.708	27,841
104981	University of Florida	66.801	50,267
HW564	Florida State University	66.801	32,618
109854	University of Florida	66.UNK	61,405
112936	University of Florida	66.UNK	41,791
114776	University of Florida	66.UNK	6,660
41061	University of Central Florida	66.UNK	10,224
83556901	University of South Florida	66.UNK	163,572
8671.03 - PO 004	University of South Florida	66.UNK	4,922
92586	University of Florida	66.UNK	18,167
93862 95199	University of Florida University of Florida	66.UNK 66.UNK	3,321 159,709
EP0C0080031	University of Florida	66.UNK	3,150
FCO 090111-001	Florida State University	66.UNK	183
UCF13001	University of Central Florida	66.UNK	7,390
Total - U. S. Environmental Protection Agency	,	-	\$2,721,447
U. S. Nuclear Regulatory Commission			
C2013-061	University of North Florida	77.006	95,466
NRC-HQ-12-G-38-0079	Florida International University	77.006	81,142
NRC-27-10-1116	Florida A & M University	77.007	62,318
NRC-HQ-12-G-27-0091	Florida A & M University	77.007	97,088
NRC0380080968	University of Florida	77.008	49,828
NRC0380100932	University of Florida	77.008	45,077
NRC-HQ-13-G-38-0017	Florida International University	77.008	17,533
NRCHQ11C040009 NRCHQ12C040058	University of Central Florida University of Central Florida	77.UNK 77.UNK	178,610 315,462
Total - U. S. Nuclear Regulatory Commission	Oniversity of Central Florida	77.UNK -	\$942,524
U. S. Department of Energy		_	·
DESC0005499	University of Central Florida	81.036	208,881
17498	University of Central Florida	81.041	71,416
ARRA 10WX7Z1200	University of Central Florida	81.042	74,500
DEEE0004296	University of Central Florida	81.042	49,720
00001730	Florida State University	81.049	13,051
100670	University of Florida	81.049	35,044
115495	University of Florida	81.049	7,998
157433	Florida State University	81.049	80,724
2010-2287-01	Florida International University	81.049	19,261
209008	Florida State University	81.049	158,758
227000520033852 247972	Florida State University University of Florida	81.049 81.049	185 59,778
4-10114-04	Florida International University	81.049	56,069
47803-00-06 A	University of Central Florida	81.049	38,920
74158	University of Florida	81.049	2,044
74159	University of Florida	81.049	2,642
76309	University of Florida	81.049	104,329
76798	University of Florida	81.049	109,229
76799	University of Florida	81.049	122,600
84087	University of Florida	81.049	334,931
84088	University of Florida	81.049	6,252
84771	University of Florida	81.049	159,347
91715	University of Florida	81.049	161,875
94138	University of Florida	81.049	14,673
94139 94146	University of Florida	81.049 81.040	20,052
94146 94904	University of Florida	81.049 81.049	42,141 65 592
94904	University of Florida University of Florida	81.049 81.049	65,592 55,415
94906	University of Florida	81.049 81.049	159,548
	Shirtered of Florida	01.040	100,040

EDERAL AWARDING AGENCY /	ADMINISTERING	CFDA NUMBER	2013-2014
WARD NUMBER	AGENCY	NUMBER	EXPENDITURES
DE0FG02002ER45995	University of Florida	81.049	160,614
DE0FG02003ER15484	University of Florida	81.049	214,942
DE0FG02005ER15650	University of Florida	81.049	212,008
DE0FG02005ER46236	University of Florida	81.049	117,000
DE0FG02007ER46464	University of Florida	81.049	60,722
DE0FG02097ER41029	University of Florida	81.049	61,164
DE0SC0002139	University of Florida	81.049	236,865
DE0SC0002565	University of Florida	81.049	25,505
DE0SC0003893	University of Florida	81.049	246,894
DE0SC0006539	University of Florida	81.049	168,479
DE0SC0006982	University of Florida	81.049	418,374
DE0SC0006995	University of Florida	81.049	96,573
DE0SC0009723	University of Florida	81.049	443,425
DE0SC0009824	University of Florida	81.049	154,197
DE0SC0010266	University of Florida	81.049	951,136
DE0SC0010280	University of Florida	81.049	53,449
DE0SC0010296	University of Florida	81.049	418,191
DE0SC0010510	University of Florida	81.049	55,823
DE0SC0011252	University of Florida	81.049	15,000
DE0SC0011737	University of Florida	81.049	27,580
DE-DC0008157	Florida A & M University	81.049	61,002
DE-FG02-01ER41172	Florida International University	81.049	89,323
DE-FG02-02ER41220	Florida State University	81.049	99,442
DEFG0203ER15478	University of Florida	81.049	179,956
DE-FG02-04ER15570	Florida International University	81.049	120,980
DE-FG02-05ER46145	University of South Florida	81.049	183,145
DE-FG02-05ER46212	Florida State University	81.049	114,659
DE-FG02-06ER46297	University of South Florida	81.049	108,444
DE-FG02-06ER54881	Florida State University	81.049	36,751
DEFG0207ER15842	University of Central Florida	81.049	724,140
DE-FG02-07ER13542 DE-FG02-07ER41451	Florida State University	81.049	508,711
DEFG0207ER46354	University of Central Florida	81.049	138,208
DE-FG02-07ER46438	University of South Florida	81.049	192,484
DE-FG02-07ER46451	Florida State University	81.049	88,276
DE-FG02-07ER46461	Florida International University	81.049	101,129
DEFG0208ER15995	University of Central Florida	81.049	137,338
DE-FG02-92ER40735	Florida State University	81.049	331,148
DE-FG02-92ER40750	Florida State University	81.049	124,901
DE-FG02-97ER41022	Florida State University	81.049	3,788
DE-FG02-97ER45639	Florida State University	81.049	78,624
DEFG0298ER14853	University of Florida	81.049	118,324
DE-FG02-98ER45707	Florida State University	81.049	62,442
DE-FG02-99ER41065	Florida International University	81.049	441,610
DEFG0299ER45748	University of Florida	81.049	52,184
DE-SC 0009883	Florida State University	81.049	144,626
DE-SC0000825	Florida International University	81.049	20,053
DE-SC0001157	Florida International University	81.049	72,334
DE-SC0001508	University of South Florida	81.049	147,428
DE-SC0002613	Florida State University	81.049	168,214
DE-SC0002615	Florida State University	81.049	94,681
DESC0004813	University of Central Florida	81.049	61,608
DE-SC0004969	Florida State University	81.049	138,470
DE-SC0004970	Florida State University	81.049	76,046
DE-SC0004974	Florida State University	81.049	47,564
DE-SC0005245	University of South Florida	81.049	139,820
DESC0007045	University of Central Florida	81.049	105,502
DE-SC0008272	Florida State University	81.049	107,380
DE-SC0008272 DE-SC0008273	Florida State University	81.049	41,608
DESC0008310	University of Central Florida	81.049	115,460
DE-SC0008823	Florida State University	81.049	100,655
DE-SC0008832	Florida State University	81.049	240,051
DE-SC0009324	Florida State University	81.049	101,690
DE-SC0009960	Florida State University	81.049	157,404
DE-SC0010102	Florida State University	81.049	670,819
DE-SC0010161	University of Central Florida	81.049	59,867
DE-SC0010421	Florida State University	81.049	487,804
DE-SC0010677	Florida State University	81.049	107,798
DE-SC0010678	Florida State University	81.049	7,181

EDERAL AWARDING AGENCY / WARD NUMBER	ADMINISTERING AGENCY	CFDA NUMBER	2013-2014 EXPENDITURES
KK1308	Florida State University	81.049	72,358
RC233-G1	Florida State University	81.049	129,909
SUB# 24036083-01 / DES0008310	Florida Atlantic University	81.049	116,819
Y561451	Florida State University	81.049	84,669
DEFE0007004	University of Central Florida	81.057	132,310
2414402556S01	University of Central Florida	81.086	83
DE0EE0001522	University of Florida	81.086	8,128
DEEE0003848	University of Central Florida	81.086	24,703
DEEE0006080	University of Central Florida	81.086	234,215
DE-FG02-03ER54725	Florida A & M University	81.086	40,868
DE-FG02-97ER54417	Florida A & M University	81.086	150,520
080003524027646	Florida State University	81.087	183
225000524033303	Florida State University	81.087	5,969
34593	University of Central Florida	81.087	30,070
400512	University of Central Florida	81.087	36,060
60212345-51077-F	University of South Florida	81.087	78,563
95512	University of Florida	81.087	176,002
95588	University of Florida	81.087	20,289
C-13-00347	University of Central Florida	81.087	15,392
DE0FG36002G912026000	University of Florida	81.087	53
DE0FG36008GO18069	University of Florida	81.087	89,418
DE0P10000031	University of Florida	81.087	801,351
DE-EE0000319	Florida Atlantic University	81.087	127,828
DEEE0003176	University of Central Florida	81.087	108,688
DE-EE0004200	Florida Atlantic University	81.087	817,297
DE-EE0004682	Florida State University	81.087	419,705
	•		
DE-EE0004947	University of Central Florida	81.087	1,038,582
DE-EE0005401	University of South Florida	81.087	130,827
DEEE0005678	University of Central Florida	81.087	333,790
DE-EE0006340	University of Central Florida	81.087	178,862
DE-EE0006386	Florida Atlantic University	81.087	67,318
DEFC3604GO14225	University of Central Florida	81.087	3,680
FL-EE002850	Florida Department of Environmental Protection	81.087	12,591
NFE99901501	University of Central Florida	81.087	4,258
NXL99925701	University of Central Florida	81.087	75
R01548	University of Central Florida	81.087	54,735
Subcontract No. D6596-G2	Florida International University	81.087	44,985
6500018465	University of Central Florida	81.089	57,790
6500020258	University of Central Florida	81.089	16,089
6500038030	University of Central Florida	81.089	111,672
DE0FE0012370	University of Florida	81.089	85,156
	•		
DEFE0001321	University of Florida	81.089	3,576
DE-FE0007260	Florida International University	81.089	60,659
Subaward S110004	University of South Florida	81.089	78,386
UFOER00010126	Florida State University	81.089	12,520
DE-EM0000598	Florida International University	81.104	3,072,742
DE-FG02-96ER40952	Florida State University	81.104	267,195
DE-FG52-10NA29659	Florida State University	81.112	26,181
DE-NA0001979	Florida State University	81.112	388,171
DE0FG52009NA29358	University of Florida	81.113	282
DE-NA0001023	University of South Florida	81.113	186,171
Q01208	University of Central Florida	81.117	2,921
100307	University of Florida	81.119	28,691
	· · · · · · · · · · · · · · · · · · ·		
MIARIPA008	University of Florida	81.119	221,350
102488	University of Florida	81.121	80,178
102489	University of Florida	81.121	97,843
108999	University of Florida	81.121	25,052
DE0NE0000507	University of Florida	81.121	146,117
DE0NE0000730	University of Florida	81.121	85,261
DE0NE0000731	University of Florida	81.121	40,233
A000211521	Florida State University	81.122	1,041
DE-FOA-00000152	Florida International University	81.122	28,463
PO 8873	University of South Florida	81.122	13,302
	· · · · · · · · · · · · · · · · · · ·	81.122	
RC102100FSU	Florida A & M Lipitorsity		115,453
219313	Florida A & M University	81.123	55,228
30-21136-001-66122	Florida A & M University	81.123	107,729
B605024	Florida A & M University	81.123	49,196
B608097	University of Central Florida	81.123	4,038

EDERAL AWARDING AGENCY / WARD NUMBER	ADMINISTERING AGENCY	CFDA NUMBER	2013-2014 EXPENDITURE
DE-NA0001874	Florida A & M University	81.123	192,999
EP46745	University of Central Florida	81.123	136,515
DE0NA0002378	University of Florida	81.124	387,820
106910	University of Florida	81.132	2,204
107393	University of Florida	81.134	14,940
	· · · · · · · · · · · · · · · · · · ·		
97958 DEGA BO000422	University of Florida	81.135	232,795
DE0AR0000133	University of Florida	81.135	637,054
DE0AR0000184	University of Florida	81.135	1,012,793
DE0AR0000209	University of Florida	81.135	1,434,522
DEAR0000064	University of Central Florida	81.135	11,389
DE-AR0000064	University of Central Florida	81.135	353
00062267	University of Central Florida	81.UNK	67,098
00095398	University of Central Florida	81.UNK	18,235
00119007	University of Central Florida	81.UNK	19,722
00138716	University of Central Florida	81.UNK	177,180
1000925	University of Central Florida	81.UNK	162
100461	University of Florida	81.UNK	42,964
	· · · · · · · · · · · · · · · · · · ·		
100464	University of Florida	81.UNK	147,312
102696	University of Florida	81.UNK	52,058
102701	University of Florida	81.UNK	1,554
103135	University of Florida	81.UNK	153,000
103136	University of Florida	81.UNK	91,465
103942	University of Florida	81.UNK	99,656
104801	University of Florida	81.UNK	5,502
105161	University of Florida	81.UNK	38,088
105162	University of Florida	81.UNK	13,732
105419	University of Florida	81.UNK	5,962
	•		
105938	University of Florida	81.UNK	1,819
106072	University of Florida	81.UNK	25,664
106348	University of Florida	81.UNK	10,117
106695	University of Florida	81.UNK	23,096
106696	University of Florida	81.UNK	23,220
106762	University of Florida	81.UNK	5,213
107357	University of Florida	81.UNK	7,280
109661	University of Florida	81.UNK	132,849
111082	University of Florida	81.UNK	23,807
111888	University of Florida	81.UNK	41,954
	· · · · · · · · · · · · · · · · · · ·		
112475	University of Florida	81.UNK	39,184
112776	University of Florida	81.UNK	35,112
113257	University of Florida	81.UNK	44,855
113258	University of Florida	81.UNK	13,246
115038	University of Florida	81.UNK	1,308
1289725	University of Central Florida	81.UNK	246,692
152757	Florida State University	81.UNK	3,006
201775	Florida State University	81.UNK	591
201783	Florida State University	81.UNK	3,499
			,
212964	Florida State University	81.UNK	158,838
220023-1	Florida State University	81.UNK	24,925
225000524033331	Florida State University	81.UNK	25,991
0000100172	Florida State University	81.UNK	25,255
000101347	Florida State University	81.UNK	149,890
.000110684	Florida State University	81.UNK	313,233
000110871	Florida State University	81.UNK	8,949
000120753	Florida State University	81.UNK	25,495
000122380	Florida State University	81.UNK	20,040
	,		
000123349	Florida State University	81.UNK	47,424
000124012	Florida State University	81.UNK	64,546
.000126570	University of Central Florida	81.UNK	4,899
50993	University of Florida	81.UNK	2,515
56168	University of Florida	81.UNK	63,807
89175	Florida State University	81.UNK	396
595267	Florida State University	81.UNK	886,354
603311	Florida State University	81.UNK	6,255
510230	Florida State University	81.UNK	103,098
13872	Florida State University	81.UNK	28,769
14739	Florida State University	81.UNK	30,688
1568	University of Florida	81.UNK	804
52923	University of Florida	81.UNK	56,503
6438	University of Florida	81.UNK	48

FEDERAL AWARDING AGENCY / AWARD NUMBER	ADMINISTERING AGENCY	CFDA NUMBER	2013-2014 EXPENDITURES
6500024458	University of Central Florida	81.UNK	152,766
7043521	University of Central Florida	81.UNK	27,106
7052067	University of Central Florida	81.UNK	128,689
74965-001-10/240867-	Florida State University	81.UNK	38,533
81625	University of Florida	81.UNK	40
86321	University of Florida	81.UNK	94,408
86417	University of Florida	81.UNK	56,605
86418	University of Florida	81.UNK	43,133
92103	University of Florida	81.UNK	3,791
92106	University of Florida	81.UNK	24,188
93928	University of Florida	81.UNK	2,583
94270	University of Florida	81.UNK	32,173
96540	University of Florida	81.UNK	18,783
97688	University of Florida	81.UNK	11,919
99415	University of Florida	81.UNK	106,701
99416	University of Florida	81.UNK	93,661
AXL11190901	University of Central Florida	81.UNK	888,418
AXL-3-23356-01	Florida State University	81.UNK	75,806
DE0FG02086ER45268	University of Florida	81.UNK	173,204
DE-AR0000177	University of South Florida	81.UNK	12,937
DE-AR0000179	University of South Florida	81.UNK	806,666
DE-SC0009545	Florida State University	81.UNK	46,959
JSA-12-C2513	Florida State University	81.UNK	52,415
JSA-13-C0852	Florida International University	81.UNK	16,319
KNDJ04033903	University of Central Florida	81.UNK	84,821
KNDJ04033904	University of Central Florida	81.UNK	756,268
KNDJ04033905	University of Central Florida	81.UNK	385,217
LEA-4-23271-01	University of Central Florida	81.UNK	431
MASTER 765019 PO 1351113	University of Central Florida	81.UNK	37,479
NAS-2000001493	Florida State University	81.UNK	21,884
PO1291999	University of Central Florida	81.UNK	210,660
S114CCCPPM4002	University of Central Florida	81.UNK	11,723
SC-14-392	Florida Polytechnic University	81.UNK	77,766
SRNS-F2100-2013-00274/Sub No. 0000108767, Pri	Florida International University	81.UNK	30,764
Subcontract #JSA 11-C0616 /R298422	Florida International University	81.UNK	8,492
XEJ42327301	University of Central Florida	81.UNK	234
Total - U. S. Department of Energy		_	\$37,479,621
U. S. Department of Education			
PURCHASE ORDER 703462	University of West Florida	84.010	44,463
P015A100079	Florida International University	84.015	167,191
P015A100182	University of Florida	84.015	151,003
171-2623B-3C001	University of West Florida	84.027	71,736
171-2623B-3C002	University of West Florida	84.027	75,007
171-2624B-4C001	University of West Florida	84.027	105,586
171-2624B-4C002	University of West Florida	84.027	120,210
291-2622A-2CD06	University of Central Florida	84.027	14
371-2623B-3C003	Florida State University	84.027	98,626
371-2623B-3C004	Florida State University	84.027	449,145
371-2624B-4C003	Florida State University	84.027	171,819
371-2624B-4C004	Florida State University	84.027	812,040
4812624B4CD01	University of Central Florida	84.027	589,498
5830142200	University of Central Florida	84.027	4,625
108867	University of Florida	84.031	8,571
108873	University of Florida	84.031	8,571
108874	University of Florida	84.031	8,571
108875	University of Florida	84.031	8,571
108876	University of Florida	84.031	8,571
108877	University of Florida	84.031	7,102
108878	University of Florida	84.031	8,571
NA11SECC4810001	Florida A & M University	84.031	2,525,166
P031M090054	Florida International University	84.031	516,793
P031S100115	Florida International University	84.031	744,416
P042A101383	University of West Florida	84.042	291,966
220222	Florida A & M University	84.116	3,054
229901PO1342	University of Central Florida	84.116	6,048
76747	University of Florida	84.116	10,621
92615	University of Florida	84.116	3,159
99063	University of Florida	84.116	21,651

EDERAL AWARDING AGENCY / WARD NUMBER	ADMINISTERING AGENCY	CFDA NUMBER	2013-2014 EXPENDITURES
P116G100287	University of Central Florida	84.116	119,152
P116J080033	University of Central Florida	84.116	21,201
P116J100004	University of Central Florida	84.116	16,599
P116M080014	University of Central Florida	84.116	4,062
P116M090009	University of West Florida	84.116	10,762
P120A080094	Florida A & M University	84.120	59
102733	University of Florida	84.133	9,506
H133G120275	University of Central Florida	84.133	74,880
H133S130026 10244.01	University of Central Florida	84.133	19,869
NIDRR GRANT H13	University of Central Florida	84.133	19,205
4812663A3CD01	University of Central Florida	84.173	324,089
481-2663A-3CD01	University of West Florida	84.173	28,235
P O # 14277082	University of West Florida	84.173	54,951
102539		84.181	414,406
	University of Florida		
M0000062964	University of Central Florida	84.184	11,842
Q184N100025	University of Central Florida	84.184	19,475
T195A010010-01	Florida Atlantic University	84.195	987
UCFUSDOE0701	University of Central Florida	84.195	3,636
P200A090061	Florida International University	84.200	28,159
P200A090204	Florida State University	84.200	1,283
P200A100012	Florida State University	84.200	69,963
P200A120073	Florida State University	84.200	174,739
72318	University of Florida	84.215	21
83288	University of Florida	84.215	59
P217A070220	University of Central Florida	84.217	9,233
P217A120229	University of Central Florida	84.217	225,047
P220A100026	Florida International University	84.220	192,146
13ARDC	University of Central Florida	84.224	42,885
14ARDC	University of Central Florida	84.224	85,153
R324 A110173	University of Florida	84.234	978,931
13-UNF-3-1230	University of North Florida	84.283	46,298
CONTR#13-303::9IN-2443A-3PCCI	Florida Atlantic University	84.287	5,803
0023856	Florida State University	84.305	21,165
00514-02794	University of South Florida	84.305	81,051
	•		
00720-02990	University of South Florida	84.305	8,648
21372-S2	Florida State University	84.305	118,166
60023887	Florida State University	84.305	83,497
FCRR-IES-305F	Florida State University	84.305	815,875
FSU# 186000520030852 PRI	University of Central Florida	84.305	274,578
R305A080476	Florida State University	84.305	3,235
R305A090169	Florida State University	84.305	234,436
R305A090481	University of South Florida	84.305	273,265
R305A100301	Florida State University	84.305	126,451
R305A100782	Florida State University	84.305	137,940
R305A100909	Florida State University	84.305	132,106
R305A110121	Florida State University	84.305	434,367
R305A110609	Florida State University	84.305	273,540
R305A120147	Florida State University	84.305	407,444
R305A120781	Florida State University	84.305	1,045,682
R305A120810	Florida State University	84.305	467,219
R305A130131	,		
	Florida State University	84.305	215,462
R305A130460	Florida State University	84.305	303,336
R305B090021	Florida State University	84.305	914,794
R305F100027	Florida State University	84.305	3,380,871
SUBCONTRACT R01553	Florida Atlantic University	84.305	172,629
J60957-09132012	University of South Florida	84.305	71,551
UTA10-000724	Florida State University	84.305	306,210
008295A	Florida State University	84.324	8,590
100697	University of Florida	84.324	333,482
110108	University of Florida	84.324	53,001
324A130262	Florida State University	84.324	447,385
5-39255-FIU-1	Florida International University	84.324	27,804
86865	University of Florida	84.324	42,659
R324A100020	University of Florida	84.324	306,844
R324A100174	Florida State University	84.324	603,003
R324A100196	University of Florida	84.324	149,376
R324A110182	University of Florida	84.324	377,771
R324A120136	Florida International University	84.324	569,390
R324A120169	Florida International University	84.324	940,943

EDERAL AWARDING AGENCY / WARD NUMBER	ADMINISTERING AGENCY	CFDA NUMBER	2013-2014 EXPENDITURES
R324A130121	Florida State University	84.324	225,019
R324B090010	Florida International University	84.324	7,107
SP00010919-05	University of North Florida	84.324	68,741
Subaward No. UT 17500 / Prime Award No R324A1	Florida International University	84.324	206,475
H325D070021	Florida State University	84.325	32,983
	· · · · · · · · · · · · · · · · · · ·		
H325D100048	Florida International University	84.325	267,342
H325D120062	Florida State University	84.325	12,359
H325K070412	Florida International University	84.325	24,302
H325K080350	Florida State University	84.325	25,886
H325K090103	Florida International University	84.325	99,289
H325K090401-01	Florida International University	84.325	43,317
H325K100326	Florida State University	84.325	327,964
H325K120341	Florida State University	84.325	142,995
H325K120415	Florida International University	84.325	224,144
H325K120432	Florida International University	84.325	232,591
H325Q070002	University of Florida	84.325	346,911
H325T070021-10	Florida International University	84.325	3,410
19758-S1	Florida State University	84.326	50,642
P335A100137	Florida International University	84.335	260,392
P335A130182	University of West Florida	84.335	119,585
371-2353A-3CM01	Florida State University	84.366	2,692,305
371-2354A-4C001	Florida State University	84.366	2,889,023
4812353A3CM01	University of Central Florida	84.366	254,912
131-2253A-3C001	Florida International University	84.367	185,784
131-2254A-4C001	Florida International University	84.367	262,682
4812253A3C001	University of Central Florida	84.367	149,369
4812254A4C001	University of Central Florida	84.367	307,595
	•	84.377	
P O # 6061400002	University of West Florida		366,782
P O # 1811300005	University of West Florida	84.377	10,102
371-RA111-3C001	Florida State University	84.395	594,711
371-RA111-3C002	Florida State University	84.395	298,403
371-RA111-4C001	Florida State University	84.395	1,895,132
371-RA111-4C002	Florida State University	84.395	1,098,898
371-RA211-3C001	Florida State University	84.395	122,809
371-RA211-4C001	Florida State University	84.395	1,463,395
371-RA411-3C001	Florida State University	84.395	3,850
371-RA411-3C003	Florida State University	84.395	287,456
	· · · · · · · · · · · · · · · · · · ·		
371-RA411-4C001	Florida State University	84.395	38,364
371-RA411-4C003	Florida State University	84.395	813,413
481-RG411-3C001	University of Central Florida	84.395	614,910
481-RG411-4C001	University of Central Florida	84.395	3,263,118
481RG6114C001	University of Central Florida	84.395	43,419
ARRA 171-RG111-4C001	University of West Florida	84.395	179,016
P407A100034-10A	Florida International University	84.407	1,298
PR/Award #P407A100034-12	Florida International University	84.407	1,213
12-922	Florida State University	84.412	384,263
34133752-I	Florida State University	84.412	571,490
P414A130009	Florida A & M University	84.414	
	· · · · · · · · · · · · · · · · · · ·		16,594
186000524032969	Florida State University	84.416	113,224
124000524032331	Florida State University	84.UNK	7,985
14ED-IES-12-C-0011	Florida State University	84.UNK	9,508,723
51-001286	Florida State University	84.UNK	655
PO # 0000192637	University of Central Florida	84.UNK	9,780
otal - U. S. Department of Education	,		\$55,390,894
S. Department of Health and Human Services			
D86HP24477	University of Florida	93.059	376,225
105121	University of Florida	93.061	17,922
111716	University of Florida	93.061	39,139
U01 EH000421	University of Florida	93.070	1,754
ORIIR130004	University of Florida	93.085	156,285
90FM0039-01-00 (YEAR 1);	University of Central Florida	93.086	2,053,749
114304	University of Florida	93.103	66,328
78997	University of Florida	93.103	1,387
92176	University of Florida	93.103	10,486
R01 FD003707	University of Florida	93.103	199,849
ME 225 55	Florida International University	93.104	33,148
2000 G PG852	Florida State University	93.110	78,713
2000 01 0002	i ionaa otate oniversity	30.110	10,113

EDERAL AWARDING AGENCY / WARD NUMBER	ADMINISTERING AGENCY	CFDA NUMBER	2013-2014 EXPENDITURE
1R15ES021079-01	Florida International University	93.113	101,079
1U19ES020683001	University of Florida	93.113	1,596,001
96235	University of Florida	93.113	14,568
G-4444-1	University of South Florida	93.113	110,491
K01 ES019177	University of Florida	93.113	125,601
R00ES017476	Florida International University	93.113	145,463
	· · · · · · · · · · · · · · · · · · ·		
R01 ES017099	University of Florida	93.113	364,060
R21 ES020521	University of Florida	93.113	145,142
R21 ES020545	University of Florida	93.113	40,568
R21ES018939	University of South Florida	93.113	101,787
UF TBD	University of West Florida	93.113	7,229
103507	University of Florida	93.121	46,694
104900	University of Florida	93.121	21,026
107220	University of Florida	93.121	661,670
107430	University of Florida	93.121	23,809
109277	University of Florida	93.121	50,610
109411	University of Florida	93.121	50,700
	ž .		
109477	University of Florida	93.121	10,610
114656	University of Florida	93.121	171,088
115973	University of Florida	93.121	19,982
1601-209-2008855	Florida State University	93.121	24,966
1R21DE022449001A1	University of Florida	93.121	134,793
7741sc	Florida State University	93.121	29,575
92291	University of Florida	93.121	3,031
98128	University of Florida	93.121	86,672
FY14.236.003	Florida State University	93.121	5,320
K23 DE018414	University of Florida	93.121	8,663
	· · · · · · · · · · · · · · · · · · ·		
K23DE023579	University of Florida	93.121	16,069
K99 DE023833	University of Florida	93.121	51,625
K99DE022368	University of Florida	93.121	124,508
MUSC12-078	Florida State University	93.121	45,025
R00 DE018958	University of Florida	93.121	153,490
R01 DE006672	University of Florida	93.121	391,082
R01 DE008007	University of Florida	93.121	274,059
R01 DE013239	University of Florida	93.121	396,178
R01 DE016593	University of Florida	93.121	356,609
R01 DE019456	University of Florida	93.121	396,425
R01 DE019644	University of Florida	93.121	368,991
	· · · · · · · · · · · · · · · · · · ·		
R01 DE020820	University of Florida	93.121	432,456
R01 DE021789	University of Florida	93.121	373,553
R01 DE023339	University of Florida	93.121	106,555
R01DE016680	Florida State University	93.121	266,400
R01DE019117	University of Florida	93.121	328,313
R01DE019456	University of Florida	93.121	38,616
R01DE020832	University of Florida	93.121	617,750
R01DE022723	University of Florida	93.121	192,445
R01DE023567	University of Florida	93.121	395,319
R030DE021701001	University of Florida	93.121	16,475
R03DE023604	•		
	University of Florida	93.121	14,151
R21 DE019267	University of Florida	93.121	3,598
R21 DE019861	University of Florida	93.121	61,705
R21 DE019862	University of Florida	93.121	7,668
R21 DE021849	University of Florida	93.121	95,963
R21 DE022690	University of Florida	93.121	201,815
R90 DE022530	University of Florida	93.121	61,838
T90 DE021990	University of Florida	93.121	548,834
U54 DE019261	University of Florida	93.121	984,515
			,
98873	University of Florida	93.143	150,259
109069	University of Florida	93.145	1,259
109070	University of Florida	93.145	1,749
113017	University of Florida	93.145	32,748
Subaward No. WSU14045 PO No. P0668299	Florida International University	93.145	6,466
HPPWH100072-01-00	Florida A & M University	93.150	9,124
111877	University of Florida	93.172	49,327
113659	University of Florida	93.172	1,846
113660	University of Florida	93.172	53,959
32186	University of Florida	93.172	38,622
50644	University of Florida	93.172	108

EDERAL AWARDING AGENCY / WARD NUMBER	ADMINISTERING AGENCY	CFDA NUMBER	2013-2014 EXPENDITURE
1 R01 DC010398	University of Central Florida	93.173	122,782
110208	University of Florida	93.173	3,884
112173	University of Florida	93.173	13,102
115277	University of Florida	93.173	15,847
1K99DC013555	University of Florida	93.173	38,232
1R03DC011144	· · · · · · · · · · · · · · · · · · ·	93.173	
	University of South Florida		40,076
1R03DC012123-01	University of South Florida	93.173	80,406
1R15DC012425-01A1	Florida Atlantic University	93.173	123,422
5 R21 DC011859002	University of Florida	93.173	79,644
500308-78050	University of South Florida	93.173	106,112
5R01DC004295-12	University of South Florida	93.173	391,486
5R01DC010189	University of Central Florida	93.173	295,573
75866	University of Florida	93.173	6,000
93499	University of Florida	93.173	48,091
DC013366	Florida State University	93.173	24,429
F32DC013494	Florida State University	93.173	39,585
K23 DC010197	University of Florida	93.173	77,877
kUF12250	Florida State University	93.173	141,592
P30 DC010364	University of Florida	93.173	47,658
	· · · · · · · · · · · · · · · · · · ·		
R01 DC009606	University of Florida	93.173	55,086
R01 DC010809	University of Florida	93.173	342,142
R01 DC012552	University of Florida	93.173	362,787
R01 DC012819	University of Florida	93.173	327,408
R01DC003387	Florida State University	93.173	176,301
R01DC005813	Florida State University	93.173	557
R01DC009821	Florida State University	93.173	349,260
R01DC013080	Florida State University	93.173	55,302
R03 DC011612	University of Florida	93.173	110,844
R03 DC013659	University of Florida	93.173	22,875
R03DC011840	University of Florida	93.173	131,997
R03DC011632	Florida State University	93.173	131,589
	· · · · · · · · · · · · · · · · · · ·		
R21DC011121	Florida State University	93.173	49
R21DC012751	Florida State University	93.173	136,128
RC102921USF	University of South Florida	93.173	140,681
RO10DC005995	University of Florida	93.173	381,278
Γ32DC000044	Florida State University	93.173	179,418
J60957-09082012	University of South Florida	93.173	105,384
I D19HP24304	Florida International University	93.178	482,968
5U01TS000108-03	Florida A & M University	93.206	796
07183	University of Florida	93.213	16,349
IR15AT007352-01A1	Florida Atlantic University	93.213	79,416
5R01AT004106-05	University of Central Florida	93.213	193,582
	•		
35998	University of Florida	93.213	18,363
(23 AT004251	University of Florida	93.213	105,871
R01 AT001424	University of Florida	93.213	362,574
R01 AT006334	University of Florida	93.213	308,503
R01 AT007429	University of Florida	93.213	451,559
R01 AT007564	University of Florida	93.213	61,013
R15AT008252	Florida Atlantic University	93.213	2,317
21 AT005083	University of Florida	93.213	30,592
R21 AT005085	University of Florida	93.213	18,547
R21 AT005246	University of Florida	93.213	8,777
	· · · · · · · · · · · · · · · · · · ·		
06015	University of Florida	93.226	28,914
06528	University of Florida	93.226	19,952
14044	University of Florida	93.226	12,214
R01HS018694	Florida State University	93.226	70,408
R03HS020715	University of Central Florida	93.226	22,991
R03HS020987	Florida State University	93.226	25,584
VSU14016	Florida State University	93.226	34,941
36598	University of Florida	93.233	6,263
100631	University of Florida	93.236	2,432
	· · · · · · · · · · · · · · · · · · ·		
05688	University of Florida	93.236	1,871
05689	University of Florida	93.236	9,913
3724	University of Florida	93.236	486
3124	University of Florida	93.239	5,807
008389	University of South Florida	93.242	90,453
010160	University of South Florida	93.242	4,515
00286	University of Florida	93.242	347
	· · · · · · · · · · · · · · · · · · ·		
100353	University of Florida	93.242	43,550

EDERAL AWARDING AGENCY / WARD NUMBER	ADMINISTERING AGENCY	CFDA NUMBER	2013-2014 EXPENDITURES
1026851	Florida A & M University	93.242	14,188
102775	University of Florida	93.242	3,582
103334	University of Florida	93.242	4,244
	•		
103990	University of Florida	93.242	5,828
104260	University of Florida	93.242	71,360
106516	University of Florida	93.242	11,646
108152	University of Florida	93.242	2,171
109842	University of Florida	93.242	188,832
11001GUCF	University of Central Florida	93.242	64,819
110091	University of Florida	93.242	106,517
112240	University of Florida	93.242	53,184
113349	University of Florida	93.242	38,865
115527	University of Florida	93.242	4,451
153079/129497	Florida International University	93.242	7,142
1F31MH098494-01A1	Florida International University	93.242	579
1R01MH080838-01A1	Florida Atlantic University	93.242	34,368
1R01MH085259-01A1	Florida International University	93.242	189,377
1R01MH097819-01A1		93.242	
	Florida International University		64,822
1R01MH099030-01A1	Florida International University	93.242	456,843
1R15MH099590-01A1	Florida Atlantic University	93.242	106,053
IR-21MH093294-01A1	Florida A & M University	93.242	52,190
1R21MH101025-01	Florida International University	93.242	119,001
1R21MH103054-01	Florida International University	93.242	3,278
1R34MH092466-01A1	Florida International University	93.242	270,156
1R34MH097931-01A1	Florida International University	93.242	204,393
2007-06003-08-00/5P20MH078458-05	Florida International University	93.242	10,952
20343-FSU	Florida State University	93.242	41,495
2R44MH076541-04	University of South Florida	93.242	37,168
	,		
3R21MH087932-03S1	Florida Atlantic University	93.242	46,216
5R01MH079943-02	Florida International University	93.242	204,839
5R01MH086591-05	Florida Atlantic University	93.242	152,395
5R01MH093381-04	University of South Florida	93.242	269,220
5R21MH087849-02	University of South Florida	93.242	64,389
5R34MH092207-03	University of South Florida	93.242	45,659
61-0674FSU	Florida State University	93.242	28,746
61-0834FSU	Florida State University	93.242	1,087
6405-1045-00-A	Florida State University	93.242	14
7K23MH090247-04	Florida International University	93.242	113,707
7R01 MH086322		93.242	
	University of Florida		54,232
7R01MH083692-02	Florida International University	93.242	579,143
7R34MH085796-02	Florida International University	93.242	71,153
39260	University of Florida	93.242	62,883
F31 MH102089	University of Florida	93.242	1,903
F31MH099860	Florida State University	93.242	32,170
F31MH102862	Florida State University	93.242	28,658
G222-11-W3514 / G196-10-W2630	Florida Atlantic University	93.242	89,072
C23MH085659	Florida International University	93.242	161,040
MED141	Florida State University	93.242	255,798
Prime:5R01MH081049-04/Subaward #:2008-04459-	Florida International University	93.242	75,341
	University of Florida		
R0 0MH092321	,	93.242	208,971
R01 MH072780	University of Florida	93.242	1,956
R01 MH080055	University of Florida	93.242	268,920
R01 MH094386	University of Florida	93.242	217,518
R01 MH098078	University of Florida	93.242	396,200
R01MH040826	Florida State University	93.242	29,040
R01MH058616	Florida State University	93.242	335,457
R01MH076277	University of South Florida	93.242	287,047
R01MH077730	Florida State University	93.242	44,710
	Florida Atlantic University	93.242	
R01MH080838	,		92,308
R01MH081012	Florida State University	93.242	11,283
R01MH082639	University of South Florida	93.242	374,201
R01MH087232	University of South Florida	93.242	464,177
R01MH087583	Florida State University	93.242	374,242
R01MH089852	Florida State University	93.242	371,100
R01MH097320	University of Florida	93.242	422,356
R01MH097486	University of South Florida	93.242	313,212
R01MH098737	University of South Florida	93.242	257,462
R01MH099085	Florida State University	93.242	252,859
R15MH097222	University of Central Florida	93.242	94,941

EDERAL AWARDING AGENCY / WARD NUMBER	ADMINISTERING AGENCY	CFDA NUMBER	2013-2014 EXPENDITUR
R21 MH091554	University of Florida	93.242	42,884
R21MH099238	University of South Florida	93.242	131,174
R34 MH080764	University of Florida	93.242	1,39
R34MH092373-01A1	University of South Florida	93.242	200,204
SP00011373/Prime 7R56MH09780-03	Florida International University	93.242	5,53
Su. Awd. No- 153324/131364	Florida International University	93.242	95,963
Sub Award No 6177SubN3	Florida International University	93.242	12,96
Subaward No. 0009512C Prime Award No. 1R01MH	Florida International University	93.242	14,72
Г073018	Florida State University	93.242	192,842
ГUL-HSC-340-11/12 / 7R21MH089808-03	Florida International University	93.242	3,217
J01 MH078594	University of Florida	93.242	58
JF12326	University of South Florida	93.242	83,24
VU-12-224/PO#2917755T	Florida Atlantic University	93.242	17,72
H79SP020202-1	Florida International University	93.243	127,55
3430-8S-1239	University of South Florida	93.243	14,27
5 U79SM060495-01	University of West Florida	93.243	86,10
	<u> </u>		
H79T1023410-03	University of Central Florida	93.243	7,41
6157301001-5340000	University of Central Florida	93.243	10,22
10000064577	University of Central Florida	93.243	10,39
D09HP18993-01-00	Florida International University	93.247	91,40
D09HP25017-01-00	Florida International University	93.247	331,43
UB6HP20189-01-00	Florida International University	93.249	176,82
00433	University of Florida	93.256	239,30
00437	University of Florida	93.256	554,35
04038	University of Florida	93.256	141,03
04047	University of Florida	93.256	280,92
	•		,
06100	University of Florida	93.256	4,01
06101	University of Florida	93.256	3,15
07957	University of Florida	93.256	91,89
07967	University of Florida	93.256	129,68
08117	University of Florida	93.256	21,59
11017	University of Florida	93.256	4,043,89
11019	University of Florida	93.256	345,06
13897	University of Florida	93.256	23,26
14316	University of Florida	93.256	18,62
14804	University of Florida	93.256	5,22
	•		
14805	University of Florida	93.256	5,28
29-140073-00001B	University of Florida	93.256	1,161,78
8240	University of Florida	93.256	3,508,13
021048 122185 2	University of Central Florida	93.262	98
00-2013-M-55975	University of South Florida	93.262	9,34
R03OH010217-02	University of South Florida	93.262	56,88
402-1070-03-A	Florida State University	93.262	9,00
402-1070-03-C	University of Central Florida	93.262	9,19
ubagreetment:6402-1070-03-D Prime:5T42OH008	Florida International University	93.262	12,24
719; Prime # R21AA02202	•	93.273	15,00
	Florida International University		
00991	University of Florida	93.273	31,63
07725	University of Florida	93.273	1,59
08357	University of Florida	93.273	10,81
11803	University of Florida	93.273	129,76
11804	University of Florida	93.273	44,24
13199	University of Florida	93.273	7,68
13503	University of Florida	93.273	47,80
<99AA021264-01A1	Florida International University	93.273	74,53
R01AA018011-01	Florida International University	93.273	536,96
R01AA018084-01	Florida International University	93.273	330,34
	Florida International University	93.273	15,48
R01AA018095-01A1 & 3R01AA018095-01A1S1	•		
R03AA022451-01	Florida International University	93.273	51,52
R21AA021247-01A1	University of South Florida	93.273	106,00
R21AA022185-01A1	University of South Florida	93.273	36,26
R01AA015951-07	University of South Florida	93.273	79,69
R01AA017405-02S1	Florida International University	93.273	4,84
328-FIU-DHHS-2529	Florida International University	93.273	161,70
R01AA013623-10	University of South Florida	93.273	196,35
0900	University of Florida	93.273	4,84
	•		
0901	University of Florida	93.273	34,69
1487	University of Florida	93.273	1,9
31AA019845	Florida State University	93.273	4,23
01 AA018255	University of Florida	93.273	150,45

EDERAL AWARDING AGENCY / WARD NUMBER	ADMINISTERING AGENCY	CFDA NUMBER	2013-2014 EXPENDITURE
K01AA017480	University of Florida	93.273	33,686
Prime:4R37AA011873-16 Subaward: 0032925 (1235	Florida International University	93.273	191,161
Purchase Order No. S9000085	Florida International University	93.273	155,147
R01 AA0117212	University of Florida	93.273	165,871
R01 AA019802	University of Florida	93.273	361,653
R010AA012151	University of Florida	93.273	50,102
R010AA020695	University of Florida	93.273	904,844
R01AA016091-02	University of South Florida	93.273	265,471
R01AA022456	University of Florida	93.273	67,720
R21 AA013570	University of Florida	93.273	861
R21 AA021245	University of Florida	93.273	94,650
R21AA020049-03	University of South Florida	93.273	47,09
R21AA021233	Florida State University	93.273	63,27
Subaward No. 0005431, Prime 5R37AA011873-12	Florida International University	93.273	86,37
Subproject # UF 11260	Florida International University	93.273	213,59
J01 AA020797	University of Florida	93.273	343,74
J24 AA022002	University of Florida	93.273	321,82
JF13051	Florida International University	93.273	86,55
JF13182/R21AA021245	University of South Florida	93.273	88,66
	University of Florida	93.279	
03011	,		4,45
03012	University of Florida	93.279	92
03609	University of Florida	93.279	7,15
07033	University of Florida	93.279	5,47
08369	University of Florida	93.279	195,99
15556	University of Florida	93.279	15,00
K01DA037819-01	Florida International University	93.279	10,71
R01DA023405-01A2	Florida International University	93.279	287,89
R01DA027049-01	Florida International University	93.279	586,27
R01DA029779-01A1	Florida International University	93.279	548,00
R01DA031176		93.279	
	Florida International University		383,65
R01DA031581-01A1	Florida International University	93.279	290,56
R01DA033156-01A1	Florida International University	93.279	354,28
R01DA034547-01	Florida International University	93.279	109,36
R01DA037838-01/FAIN: R01DA037838	Florida International University	93.279	24,79
R03DA034323-01	University of South Florida	93.279	74,81
R03MH096640-01	Florida International University	93.279	61,68
R15DA09863	Florida Atlantic University	93.279	21,15
R34DA029724-01A1	Florida Atlantic University	93.279	107,41
R37DA025576-01	Florida International University	93.279	222,52
0481104410130200	University of Florida	93.279	43,35
60954-USF	University of South Florida	93.279	61,88
	,		
6-1835151/CC0162889	University of South Florida	93.279	40,84
964-FSU-DHHS-8225	Florida State University	93.279	27,13
R01 DA021537-02	Florida International University	93.279	163,30
39128	Florida State University	93.279	1,79
387-S001	University of South Florida	93.279	350,17
R01DA024876-05	Florida International University	93.279	58,5
R03DEA025553-02	Florida International University	93.279	30,2
R21DA032288-03	Florida International University	93.279	148,01
RO1DA012414-08	Florida International University	93.279	170,8
3510	University of Florida	93.279	48,93
R01DA035160	Florida International University	93.279	153,79
	,		
greement, Prime 1R25-DA031608-01	Florida International University	93.279	1,41
01 DA014498	University of Florida	93.279	455,32
01 DA019946	University of Florida	93.279	2,5
01 DA023575	University of Florida	93.279	144,12
01 DA024671	University of Florida	93.279	173,39
01 DA026947	University of Florida	93.279	359,89
01 DA027951	University of Florida	93.279	339,15
01 DA028766	University of Florida	93.279	748,90
01 DA028760 01 DA029894	University of Florida	93.279	462,47
01 DA031017	University of Florida	93.279	830,34
01 DA033436	University of Florida	93.279	286,39
01 DA036414	University of Florida	93.279	24,81
01D035143	Florida Atlantic University	93.279	21,15
01DA026854	Florida State University	93.279	264,48
01DA030387	Florida State University	93.279	49,86
201DA032582	University of South Florida	93.279	432,19
R01DA032302	Florida State University	93.279	313,9

FEDERAL AWARDING AGENCY / AWARD NUMBER	ADMINISTERING AGENCY	CFDA NUMBER	2013-2014 EXPENDITURES
R03DA032517	Florida State University	93.279	16,823
R21 DA023022	University of Florida	93.279	293
R21 DA029828	University of Florida	93.279	94,673
R21 DA030044	University of Florida	93.279	6,668
R21DA027358	Florida State University	93.279	32,413
R33 DA027561	•	93.279	229,942
	University of Florida		
R34DA031326	University of South Florida	93.279	183,875
SUBAWARD 800000782-01	Florida Atlantic University	93.279	76,950
UF10222	University of South Florida	93.279	10,052
00002147	Florida State University	93.280	103,425
5-20422	Florida State University	93.280	24,547
7K08MH077220-05	University of South Florida	93.281	157,488
K08MH080239	Florida State University	93.281	64,224
F31MH095464	Florida State University	93.282	1,910
T32MH093311	Florida State University	93.282	126,588
A76C74	University of West Florida	93.283	322
	•		
A89807	Florida State University	93.283	5,911
A8B9AD	University of West Florida	93.283	1,669
U01 DD000754	University of Florida	93.283	54,544
1R01EB009351001A2	University of Florida	93.286	505,850
1R01EB009429	University of Central Florida	93.286	137,844
1R01EB012142	University of Central Florida	93.286	11,789
1R01EB014869	University of Florida	93.286	395,505
4R01 EB009772	University of Florida	93.286	124,937
78561	University of Florida	93.286	4,741
7R01EB008578-05	Florida International University	93.286	382,879
	•		
7R15EB013439-02	Florida International University	93.286	49,492
96898	University of Florida	93.286	70,790
R01 EB012874	University of Florida	93.286	498,956
R01 EB01862501A1	University of Florida	93.286	5,408
R21 EB015684	University of Florida	93.286	363,027
R21EB013358	University of Florida	93.286	86,239
UF09092	Florida State University	93.286	190,531
110800	University of Florida	93.307	40,167
111039	University of Florida	93.307	98,601
111738	University of Florida	93.307	26,579
1P20MD006738-01	Florida A & M University	93.307	1,139,748
1R01MD004002-01	Florida International University	93.307	
	•		309,402
1R01NR012150-01	Florida International University	93.307	319,647
1U24MD006954-01	University of Central Florida	93.307	430,394
2G12MD007582-29	Florida A & M University	93.307	2,318,439
2P20MD002288	Florida International University	93.307	1,524,405
2R24MD002807-06	Florida State University	93.307	399,296
5P20MD003375-04	University of South Florida	93.307	682,703
5R24MD001779	Florida International University	93.307	194,187
5R24MD008056-02REV	University of South Florida	93.307	466,934
101811311	University of South Florida	93.310	101,106
105415	University of Florida	93.310	140,889
111801	University of Florida	93.310	82,481
	University of Florida		
115190	,	93.310	10,462
1P20MD008692-01 REVISED	Florida Atlantic University	93.310	182,873
1P41GM089163-01	Florida Atlantic University	93.310	161,633
669239904	University of Central Florida	93.310	480,145
DP2EB016572	University of Central Florida	93.310	5,188
RL1AA017541	Florida State University	93.310	3,093
U24 DK097209	University of Florida	93.310	697,235
103742	University of Florida	93.350	2,340
UL1 TR000064	University of Florida	93.350	3,767,379
1G20OD016593	University of Florida	93.351	395,000
R21 OD011075	University of Florida	93.351	152,281
S10 OD016350	University of Florida	93.351	250,310
1UF1HP26491-01-00	Florida International University	93.359	194,484
113530	University of Florida	93.361	8,848
113548	University of Florida	93.361	34,409
1R01NR012675-01	Florida International University	93.361	558,721
1R01NR012936-01A1	Florida Atlantic University	93.361	178,903
1R01NR013378-01	Florida International University	93.361	363,019
	•		
1R01NR014508-01A1	University of Central Florida	93.361	73,942
5R01NR010751-04REVIS	University of South Florida	93.361	19,965

EDERAL AWARDING AGENCY / NARD NUMBER	ADMINISTERING AGENCY	CFDA NUMBER	2013-2014 EXPENDITURI
5R21NR013094-02	University of South Florida	93.361	115,963
K01 NR013672	University of Florida	93.361	78,719
R01 NR014019	University of Florida	93.361	268,781
R01 NR014049	University of Florida	93.361	348,765
	· ·		
R01 NR014181	University of Florida	93.361	447,872
R01NR012936	Florida Atlantic University	93.361	307,524
R15 NR013566	University of Florida	93.361	125,530
RES508271	University of South Florida	93.361	7,660
NSM/01012012	University of South Florida	93.361	7,492
115967	University of Florida	93.389	11,03°
13-14-MB-G007RN0A-FA	Florida A & M University	93.389	29,30
R21RR026215	University of Florida	93.389	131,39
67038480301	University of South Florida	93.389	46,93
612MD007582-28	Florida A & M University	93.389	92,55
(26 OD012218	University of Florida	93.389	97,61
			37,01
(30 RR022258A	University of Florida	93.389	
41 RR016105	University of Florida	93.389	4
R01 CA157823-01A1	University of South Florida	93.393	15,66
00035	University of Florida	93.393	7,61
0-15885-04-01-G3	University of South Florida	93.393	3,79
0-16930-99-01-G1	University of South Florida	93.393	60,96
03441	University of Florida	93.393	50,23
08047	University of Florida	93.393	26,52
08414	Florida State University	93.393	90,90
	•		
08925	University of Florida	93.393	187,75
10527	University of Florida	93.393	22,16
2BCAAN-04-01	Florida State University	93.393	24,32
R21CA140036-01A2	Florida International University	93.393	274,84
R01CA138808	University of Florida	93.393	196,52
R15CA119253-02	Florida International University	93.393	95,59
5159	University of Florida	93.393	5,61
00044080-1	University of South Florida	93.393	87,74
MUSC 13-071	<u> </u>	93.393	
	University of South Florida		14,97
663633109	Florida State University	93.393	4,74
01 CA113975	University of Florida	93.393	193,52
01 CA114229	University of Florida	93.393	43
R01 CA139429	University of Florida	93.393	177,10
01 CA139984	University of Florida	93.393	321,48
01 CA155390	University of Florida	93.393	303,85
01 CA157663	University of Florida	93.393	80,56
01 CA172743	University of South Florida	93.393	358,82
010CA088763	University of Florida	93.393	211,44
03 CA165766	University of Florida	93.393	60,33
03CA168411	Florida State University	93.393	33,51
21 CA153139	University of Florida	93.393	29,26
21CA167554	University of Florida	93.393	121,94
21CA178592	Florida State University	93.393	14,98
O1 CA119917	University of Florida	93.393	290,15
00627	University of Florida	93.394	5,31
0-16069-01-01-C1	University of South Florida	93.394	59,32
R15CA173617-01A1	Florida International University	93.394	65,5
	•		
R21CA159073-01A1	Florida International University	93.394	65,93
2032	University of Florida	93.394	55,58
01 CA129311	University of Florida	93.394	62,89
21 CA161384	University of Florida	93.394	66,68
21CA161666	Florida State University	93.394	212,42
0-16862-99-01-G1	University of South Florida	93.395	9,70
0-16914-99-01-G1	University of South Florida	93.395	19,97
03342	University of Florida	93.395	88
	,		
03617	University of Florida	93.395	57,22
07259	University of Florida	93.395	53,98
07487	University of Florida	93.395	1,236,47
08031	University of Florida	93.395	31,30
12979	University of Florida	93.395	99,81
1-614	University of South Florida	93.395	1,25
245	<u> </u>		
	University of South Florida	93.395	17,04
R01CA164147-01	University of South Florida	93.395	318,85
R03CA168403	University of South Florida	93.395	60,54
R15CA167571-01A1	Florida International University	93.395	83,18

EDERAL AWARDING AGENCY / WARD NUMBER	ADMINISTERING AGENCY	CFDA NUMBER	2013-2014 EXPENDITURE
1R21CA167259-01A1	University of South Florida	93.395	102,002
1R21CA175625-01A1	University of Central Florida	93.395	33,082
216288	University of South Florida	93.395	23,954
2R01CA093455-06	Florida Atlantic University	93.395	52,725
34092	University of Florida	93.395	608
57502A P4239 7802 21	University of South Florida	93.395	21,453
	•		
5U10CA081920-12	University of South Florida	93.395	1,887,054
67646	University of Florida	93.395	219
73210	University of Florida	93.395	704
85079	University of Florida	93.395	3,484
90225	University of Florida	93.395	9,994
95630	University of Florida	93.395	55,976
HHSN261201300044C	University of South Florida	93.395	72,429
Prime Award # 1R01CA157477-01A1 Sub Award # 0	Florida Gulf Coast University	93.395	5,765
R01 CA084408	University of Florida	93.395	194,298
R01 CA089655	University of Florida	93.395	80
R01 CA127378	University of Florida	93.395	11,041
R01 CA133086	University of Florida	93.395	240,958
R01 CA136683	University of Florida	93.395	148,216
R01 CA138541	University of Florida	93.395	277,836
	•		
R01 CA160200	University of Florida	93.395	68,706
R01 CA169300	University of Florida	93.395	279,854
R01CA131080-05	University of South Florida	93.395	184,982
R01CA138544	University of Florida	93.395	149,480
R01CA152005	University of South Florida	93.395	270,451
R21 CA115982	University of Florida	93.395	533
R21CA176222	Florida Atlantic University	93.395	91,524
S420849	Florida International University	93.395	20,386
J10 CA180899	University of Florida	93.395	541,624
100100	University of Florida	93.396	19,145
108790	University of Florida	93.396	12,540
	•		
108791	University of Florida	93.396	6,269
112231	University of Florida	93.396	197,926
1R15CA179287-01A1/FAIN R15CA179287	Florida International University	93.396	4,356
2R15CA135513-02A1	Florida Atlantic University	93.396	141,816
BR15CA135513-02A1S1	Florida Atlantic University	93.396	27,255
5R05CA132977	University of Central Florida	93.396	253,158
R01 CA127636	University of Florida	93.396	76,346
R01 CA129155	University of Florida	93.396	300,797
R01 CA137021	University of Florida	93.396	265,990
R01 CA137186	University of Florida	93.396	249,972
	•		
R01 CA142808	University of Florida	93.396	36,667
R01 CA165284	University of Florida	93.396	305,334
04970	University of Florida	93.397	61,475
07594	University of Florida	93.397	38,868
9855	University of Florida	93.397	118,838
K22CA126979-01A2	Florida International University	93.398	95,118
K25CA149080	University of Florida	93.398	225,556
F31CA165863	Florida State University	93.398	42,078
G10A183250	Florida State University	93.398	23,107
22 CA084535	University of Florida	93.398	2,761
	•		
24 CA139570	University of Florida	93.398	113,782
⁻³ 20CA009126	University of Florida	93.398	130,825
04234	University of Florida	93.399	1,025
107226	University of Florida	93.399	9,723
09586	University of Florida	93.399	879
R03CA171806-01A1	University of South Florida	93.399	55,495
2011/02/02	University of South Florida	93.399	11,202
8037	University of Florida	93.399	162
98897	University of Florida	93.399	83,898
6C12CS254860102	•	93.501	
	University of Central Florida		16,478
JB6 HP22825	University of Florida	93.516	113,076
P04CS22965	Florida State University	93.527	13,998
CG006	Florida State University	93.564	141,248
05738	University of Florida	93.600	91,397
00FI0107	Florida State University	93.601	39,762
9568	University of Florida	93.610	10,466
RF0039-2012-002	Florida Atlantic University	93.610	221,397
N 0000-20 IZ-00Z	r ionua Atlantic Oniversity	93.010	221,397
RF0039-2012-004	University of South Florida	93.610	45,659

EDERAL AWARDING AGENCY / WARD NUMBER	ADMINISTERING AGENCY	CFDA NUMBER	2013-2014 EXPENDITURES
49007	University of Florida	93.630	4,074
72473	University of Florida	93.630	155
79047	University of Florida	93.630	16
AJ489	University of West Florida	93.658	57,623
LJ928	Florida State University	93.658	141,354
3P20MD003375-02S1	University of South Florida	93.701	24,472
87019	University of Florida	93.701	3,062
94174	University of Florida	93.701	15,781
94693	University of Florida	93.701	59,512
9-526-5232	University of South Florida	93.701	53,707
P30HL101265-01	University of South Florida	93.701	251
R01 AG033005	University of Florida	93.701	24,165
R01 Al080349	University of Florida	93.701	3,574
R01 ES014617	University of Florida	93.701	1,530
R01 HD057026	University of Florida	93.701	12,936
R01 HD059961	University of Florida	93.701	145,128
R21 HD059092	University of Florida	93.701	32,565
SP0013174-PROJ0005878	Florida International University	93.701	41,169
U01HD060292	Florida State University	93.701	38
108340	University of Florida	93.708	160,989
108341	University of Florida	93.708	48,054
108342	University of Florida	93.708	7,460
106113	University of Florida	93.715	24,929
1R01HS019997-01REVIS	University of South Florida	93.715	81,799
93908	University of Florida	93.715	47,903
	· · · · · · · · · · · · · · · · · · ·		
90RC004301	University of Central Florida	93.718	2,637,285
90RC0046/01-10	University of South Florida	93.718	946,198
Contract No. EXD029	Florida International University	93.719	37,673
755513Z	University of South Florida	93.723	52,160
J51PS003942	University of Florida	93.736	149,182
JWF001 PRIME 90ET0434/01	University of West Florida	93.747	26,251
106231	University of Florida	93.767	412,439
106234	University of Florida	93.767	65,329
MED155	Florida State University	93.778	1,118,655
71410	University of Florida	93.779	260
	•		
HQA016	University of Central Florida	93.779	26,346
1000877858	University of South Florida	93.837	6,433
100344	University of Florida	93.837	44,766
103982	University of Florida	93.837	2,623
104765	University of Florida	93.837	3,000
107745	University of Florida	93.837	127,999
107884	University of Florida	93.837	48
108724	University of Florida	93.837	4,981
108857	University of Florida	93.837	6,538
108939	University of Florida	93.837	4,141
	•		
109722	University of Florida	93.837	2,614
112150	University of Florida	93.837	85,780
IR01HL117241-01A1	University of Central Florida	93.837	112,269
R15HL112130-01	Florida Atlantic University	93.837	156,724
SC1HL095101-01	Florida International University	93.837	54,499
R00HL103840	Florida State University	93.837	297,277
5-30141	University of South Florida	93.837	61,129
55267	University of Florida	93.837	18,195
55554	University of Florida	93.837	4,467
559908	University of South Florida	93.837	222,513
	<u> </u>		
5R00HL088520-04	University of South Florida	93.837	222
5R01HL096640-06	University of South Florida	93.837	291,858
5R01HL102171-03	University of South Florida	93.837	478,732
7K01HL092588-06	University of South Florida	93.837	66,734
7R01HL061507-14	University of South Florida	93.837	106,976
7R01HL070752-10	University of South Florida	93.837	174,269
7R01HL088397-05	University of Central Florida	93.837	295,386
32627	University of Florida	93.837	29
	•		
34632	University of Florida	93.837	2,153
94534	University of Florida	93.837	894
94664	University of Florida	93.837	1,017
95864	University of Florida	93.837	49,341
96941	University of Florida	93.837	81,564

DERAL AWARDING AGENCY / VARD NUMBER	ADMINISTERING AGENCY	CFDA NUMBER	2013-2014 EXPENDITURE
98506	University of Florida	93.837	9,440
(23 HL115673	University of Florida	93.837	88,032
P01 HL059412	University of Florida	93.837	388,865
Prime Awd No. R21HL093605 / Subawd No. UF0912	Florida International University	93.837	4,320
R00 HL096830	University of Florida	93.837	186,189
R00 HL098453	University of Florida	93.837	213,794
R01 HK088207	University of Florida	93.837	252,125
R01 HL033610	University of Florida	93.837	603,203
R01 HL056921	University of Florida	93.837	635,174
R01 HL064024	University of Florida	93.837	265,309
R01 HL067277	University of Florida	93.837	5,384
R01 HL076803	University of Florida	93.837	313,508
R01 HL076807	University of Florida	93.837	256,163
R01 HL087800	University of Florida	93.837	239,478
R01 HL091005	-	93.837	89,547
	University of Florida		
R01 HL093186	University of Florida	93.837	403,150
R01 HL095508	University of Florida	93.837	94,979
R01 HL105764	University of Florida	93.837	272,009
R01 HL110170	University of Florida	93.837	33,590
R01 HL121023	University of Florida	93.837	107,315
R01HL090646	University of Central Florida	93.837	217,68
R01HL098215	University of South Florida	93.837	390,530
R18 HL112720	University of Florida	93.837	412,72
221 HL107348	University of Florida	93.837	20,26
	•		
R37 HL033610	University of Florida	93.837	80,48
Site # 001116	University of South Florida	93.837	26,81
Subaward No. M12A11369 (A08727)	Florida International University	93.837	27,81
ubaward No. WSU14026 Prime Award: 1U01HL09	Florida International University	93.837	4,01
01 HL119178	University of Florida	93.837	280,66
110 HL069301	University of Florida	93.837	133,60
IM1 HL087366	University of Florida	93.837	585,44
00045	University of Florida	93.838	2,00
00046	University of Florida	93.838	13,89
04512	University of Florida	93.838	29,18
	•		
05120	University of Florida	93.838	10,04
06219	University of South Florida	93.838	59
06410	University of Florida	93.838	63,50
08142	University of Florida	93.838	88,66
10752	University of Florida	93.838	56,24
12709	University of Florida	93.838	10,91
13162	University of Florida	93.838	16,59
70721-01	University of South Florida	93.838	5,49
61756-Project 2	University of South Florida	93.838	136,55
R01HL071609-10			,
	University of South Florida	93.838	358,20
R01HL091490-05	University of South Florida	93.838	210,52
R01HL119802-02	University of South Florida	93.838	308,91
8726	University of Florida	93.838	64,62
8727	University of Florida	93.838	53,35
R37HL045967-22	University of South Florida	93.838	276,85
01 HL085133	University of Florida	93.838	105,15
01 HL087839	University of Florida	93.838	7,00
01 HL102033	University of Florida	93.838	464,30
01 HL103415	University of Florida	93.838	293,83
	University of Florida	93.838	454,31
01 HL109025	•		
01 HL114907	University of Florida	93.838	244,67
01HL105932	University of South Florida	93.838	304,57
F10134	University of South Florida	93.838	169,45
F12180	University of South Florida	93.838	288,17
00417	University of Florida	93.839	52,22
07831	University of Florida	93.839	210,86
08995	University of Florida	93.839	77,72
09531	University of Florida	93.839	306,82
	•		
G12RR003020-27	Florida A & M University	93.839	71
4658	University of Florida	93.839	3,28
4659	University of Florida	93.839	29
4665	University of Florida	93.839	1,93
5064	University of Florida	93.839	19,10
55316	University of Florida	93.839	3,77
			-,

EDERAL AWARDING AGENCY /	ADMINISTERING	CFDA	2013-2014
WARD NUMBER	AGENCY	NUMBER	EXPENDITURES
66006	University of Florida	93.839	1,647
89499	University of Florida	93.839	21,965
92181	University of Florida	93.839	6,349
R01 HL090589	University of Florida	93.839	64,930
R01 HL091929	University of Florida	93.839	170,824
R01 HL093606	University of Florida	93.839	4,481
R01 HL095674	University of Florida	93.839	356,255
R01 HL097088	University of Florida	93.839	440,081
R01 HL109442	University of Florida	93.839	689,954
R01HL094467	University of Central Florida	93.839	202,025
103344	University of Florida	93.846	82,752
104018	University of Florida	93.846	52,215
104961	University of Florida	93.846	346
105286	University of Florida	93.846	7,067
105997	University of Florida	93.846	1,628
105998	University of Florida	93.846	10,100
106651	•	93.846	877
	University of Florida		
106678	University of Florida	93.846	70,387
109543	University of Florida	93.846	6,350
109784	University of Florida	93.846	39,789
112733	University of Florida	93.846	2,747
113334	University of Florida	93.846	137,869
113335	University of Florida	93.846	142,734
113338	University of Florida	93.846	9,014
113604	University of Florida	93.846	7,805
1R15AR062331	Florida International University	93.846	128,084
1R21AR061136-01	University of South Florida	93.846	142,851
1R21AR064402	University of Florida	93.846	109,006
1R21AR064956	University of Florida	93.846	8,687
2R01AR040994-15A1	Florida Atlantic University	93.846	187,623
2R01AR044745-16	University of South Florida	93.846	354,326
560004	University of South Florida	93.846	12,016
560224	University of South Florida	93.846	47,174
562000	University of South Florida	93.846	65,932
5F32AR058027-03	University of South Florida	93.846	496
K01 AR054331	University of Florida	93.846	101,682
K01 AR056725	University of Florida	93.846	106,032
K23 AR061146	University of Florida	93.846	115,572
K23 AR062099	University of Florida	93.846	103,593
R00AR257426	University of Florida	93.846	158,835
R01 AR044731	University of Florida	93.846	264,000
	•		
R01 AR046799	University of Florida	93.846	310,959
R01 AR048566	University of Florida	93.846	176,727
R01 AR055160	University of Florida	93.846	60,164
R01 AR055568	University of Florida	93.846	79,820
R01 AR055899	University of Florida	93.846	179,791
R01 AR056973	University of Florida	93.846	1,452,315
R01 AR057422	University of Florida	93.846	351,901
R01 AR060209	University of Florida	93.846	347,383
R01 AR060320	University of Florida	93.846	550,139
R01 AR064189	University of Florida	93.846	306,216
R01 AR065943	University of Florida	93.846	104,038
R03 AR057552	University of Florida	93.846	4,406
R03 AR059786	University of Florida	93.846	1,416
R21 AR062690	University of Florida	93.846	182,746
R21 AR063805	University of Florida	93.846	138,202
R21AR061173	Florida State University	93.846	163,744
074012524033641	Florida State University	93.847	538
080R1DK56747A001A1	University of Florida	93.847	7,465
102929	University of Florida	93.847	6,856
	,		
103245 103734	University of Florida	93.847	114,939
103724	University of Florida	93.847	28,575
104980	University of Florida	93.847	150,418
104982	University of Florida	93.847	41,809
105414	University of Florida	93.847	48,562
106078	University of Florida	93.847	3,571
107443	University of Florida	93.847	3,737
108258	University of Florida	93.847	56,363

WARD NUMBER	AGENCY	NUMBER	2013-2014 EXPENDITURES
111413	University of Florida	93.847	1,168,265
112582	University of Florida	93.847	37,931
114644	University of Florida	93.847	23,423
116133	University of Florida	93.847	13,053
	•		
1K23DK091558	Florida State University	93.847	146,964
1R01DK092311	University of Florida	93.847	327,114
1R13DK102349	University of Florida	93.847	18,000
1R21DK092845-01	University of South Florida	93.847	681
1SC1DK083060-01	Florida International University	93.847	22,359
1UC4DK095300-01	University of South Florida	93.847	7,522,952
1UC4DK097835-01	University of South Florida	93.847	608,391
3009110001	University of South Florida	93.847	470
59726	University of Florida	93.847	1
5U01DK094157	University of South Florida	93.847	96,177
65090	University of Florida	93.847	237
70704	University of Florida	93.847	197
75674	University of Florida	93.847	69
84076	University of Florida	93.847	61,805
84078	•		
	University of Florida	93.847	17,377
84259	University of Florida	93.847	8
87352	University of Florida	93.847	483
89313	University of Florida	93.847	12,449
94974	University of Florida	93.847	2,669
DP3 DK101120	University of Florida	93.847	164,356
DP3DK101109	University of South Florida	93.847	1,539
HHSN267200700014C	University of South Florida	93.847	13,836,656
IN-4684828-FSU	Florida State University	93.847	9,108
K01 DK085193	University of Florida	93.847	96,527
K08 DK089000	University of Florida	93.847	58,054
K08DK085141001	University of Florida	93.847	122,542
	•		
P01 DK58327	University of Florida	93.847	45
R00DK078779	Florida State University	93.847	16,065
R01 DK047700	University of Florida	93.847	260,426
R01 DK052356	University of Florida	93.847	256,137
R01 DK056843	University of Florida	93.847	348,599
R01 DK058614	University of Florida	93.847	438,269
R01 DK065096	University of Florida	93.847	395,372
R01 DK072398	University of Florida	93.847	337,908
R01 DK073338	University of Florida	93.847	206,940
R01 DK074656	University of Florida	93.847	288,659
R01 DK074867	University of Florida	93.847	332,666
R01 DK074607	•		
	University of Florida	93.847	173,294
R01 DK079879	University of Florida	93.847	154,379
R01 DK080706	University of Florida	93.847	174,521
R01 DK081695	University of Florida	93.847	31,386
R01 DK082680	University of Florida	93.847	79,541
R01 DK083389	University of Florida	93.847	286,966
R01 DK088892	University of Florida	93.847	360,603
R01 DK090115	University of Florida	93.847	344,279
R01 DK091443	University of Florida	93.847	274,544
R01 DK091701	University of Florida	93.847	457,291
R01 DK094244	University of Florida	93.847	258,751
	•		
R01DK043200	Florida State University	93.847	373,734
R01DK046635	University of Florida	93.847	141,399
R01DK059466	Florida State University	93.847	169,531
R01DK073936	Florida State University	93.847	61,609
R01DK080714	Florida State University	93.847	258,674
R01DK081358	Florida State University	93.847	173,528
R01DK081413	University of Central Florida	93.847	114,630
R01DK090730	University of Florida	93.847	12,820
R01DK091658	University of Florida	93.847	323,166
	•		
R01DK095757	Florida State University	93.847	201,449
R03 DK098460	University of Florida	93.847	38,146
R18 DK082374	University of Florida	93.847	308,653
R21 DK092476	University of Florida	93.847	113,129
R21 DK095269	University of Florida	93.847	162,195
RES507541	University of South Florida	93.847	4,875
	-		301,837
RO1 DK092062	University of Florida	93.847	

FEDERAL AWARDING AGENCY /	ADMINISTERING	CFDA	2013-2014
AWARD NUMBER	AGENCY	NUMBER	EXPENDITURES
U01 DK060987	University of Florida	93.847	3,735
U01 DK085461	University of Florida	93.847	585,222
U01 DK094523	University of Florida	93.847	359,766
UF11028	Florida State University	93.847	3,508
73624	University of Florida	93.848	400
K08 DK067359	University of Florida	93.849	1
R01 DK045788	University of Florida	93.849	308,082
R37 DK049108	University of Florida	93.849	510,862
	•		
U01 DK048677	University of Florida	93.849	168
U01 DK082189	University of Florida	93.849	224,255
080R1NS34901B004A1	University of Florida	93.853	25
080R1NS41094A001	University of Florida	93.853	9,065
1 R01 NS069848	University of Florida	93.853	241,232
100252	University of Florida	93.853	59,056
100476	University of Florida	93.853	3,865
101009	University of Florida	93.853	10,139
103234	University of Florida	93.853	75,261
	•		
104414	University of Florida	93.853	28,417
105377	University of Florida	93.853	6,561
105729	University of Florida	93.853	15,772
105787	University of Florida	93.853	16,391
107807	University of Florida	93.853	28,526
107857	University of Florida	93.853	13,506
107895	University of Florida	93.853	99
108287	University of Florida	93.853	235,900
	•		,
108839	University of Florida	93.853	32,673
110586	University of Florida	93.853	23,830
112361	University of Florida	93.853	11,558
112537	University of Florida	93.853	2,324
112670	University of Florida	93.853	90,913
114739	University of Florida	93.853	59,633
1K02NS066091001A2	University of Florida	93.853	176,796
1R01NS063360	University of Florida	93.853	82,560
1R01NS066340001A1	University of Florida	93.853	500,408
	•		
1R01NS086088-01	Florida International University	93.853	50,967
1R21NS078517-01	University of South Florida	93.853	206,157
1R21NS080779	Florida State University	93.853	67,278
1R24NS086554	University of Florida	93.853	35,452
1RO1NS055193	University of Central Florida	93.853	416,878
2001596907	University of South Florida	93.853	46,108
221341	Florida State University	93.853	155,539
2R15NS066339-02A1	Florida Atlantic University	93.853	149,033
2U10NS044425-11	University of South Florida	93.853	35,714
5R01NS019814-29	University of South Florida	93.853	646,781
5R01NS036761	University of Central Florida	93.853	294,271
5R01NS048501-10	University of Central Florida	93.853	306,997
5R01NS050452	University of Central Florida	93.853	458,016
5R01NS071956-04	University of South Florida	93.853	300,399
5R01NS072114-04	University of South Florida	93.853	440,881
5R01NS076308-03	University of South Florida	93.853	425,367
5R21NS072785-02	University of South Florida	93.853	1,789
60341	University of Florida	93.853	5,457
60586	University of Florida	93.853	12,315
78226	University of Florida	93.853	26,602
7R21NS072608-03	University of South Florida	93.853	138,126
82101	University of Florida	93.853	2,190
85653	University of Florida	93.853	40,700
93376	University of Florida	93.853	91,249
97443	University of Florida	93.853	6,590
98525	University of Florida	93.853	2,378
	•		
98526	University of Florida	93.853	3,396
98527	University of Florida	93.853	10,703
98714	University of Florida	93.853	14,907
99050	University of Florida	93.853	668
99550	University of Florida	93.853	21,118
K08 NS067024	University of Florida	93.853	161,335
K08 NS067058	University of Florida	93.853	183,081
	•		
K23 NS052557	University of Florida	93.853	24,344
K23 NS054715	University of Florida	93.853	41,480

EDERAL AWARDING AGENCY / NWARD NUMBER	ADMINISTERING AGENCY	CFDA NUMBER	2013-2014 EXPENDITURES
N000000004	Hairranite of Courth Florida	00.050	2.744
N000936921	University of South Florida	93.853	3,744
P01 NS058901	University of Florida	93.853	982,857
R01 NS041012	University of Florida	93.853	280,805
R01 NS046400	University of Florida	93.853	326,474
R01 NS047225	University of Florida	93.853	167,373
R01 NS052318	University of Florida	93.853	415,645
R01 NS052831	University of Florida	93.853	233
R01 NS054025	University of Florida	93.853	292,123
R01 NS055165	University of Florida	93.853	271,060
R01 NS058487	University of Florida	93.853	29,187
R01 NS063275	University of Florida	93.853	68,936
R01 NS063897	University of Florida	93.853	449,911
R01 NS065849	University of Florida	93.853	307,332
R01 NS067037	University of Florida	93.853	35,103
R01 NS068039	University of Florida	93.853	390,336
	-		
R01 NS069574	University of Florida	93.853	358,883
R01 NS071122	University of Florida	93.853	331,709
R01 NS073346	University of Florida	93.853	393,930
R01 NS075012	University of Florida	93.853	550,233
R01 NS080180	University of Florida	93.853	399,820
R01 NS080929	University of Florida	93.853	144,185
R01 NS082244	University of Florida	93.853	34,239
R01 NS082386	University of Florida	93.853	171,968
R01 NS082672	University of Florida	93.853	315,694
	•		
R01 NS083319	University of Florida	93.853	140,329
R01 NS083564	University of Florida	93.853	357,586
R01 NS086456	University of Florida	93.853	211,419
R01NS011892	Florida State University	93.853	68,151
R01NS050355	Florida State University	93.853	89,026
R01NS052233	University of Florida	93.853	319,578
R01NS061914	Florida Atlantic University	93.853	183,390
R01NS062827-03	University of Central Florida	93.853	29,991
R01NS073899	University of South Florida	93.853	286,010
R01NS076291-01	University of South Florida	93.853	43
	•		
R01NS083673	University of Florida	93.853	104,634
R03 NS074423	University of Florida	93.853	88,256
R15NS062402	University of Central Florida	93.853	113,172
R15NS084293	Florida State University	93.853	69,037
R21 NS072872	University of Florida	93.853	66,704
R21 NS077032	University of Florida	93.853	85,800
R21 NS079767	University of Florida	93.853	146,442
R21 NS081356001	University of Florida	93.853	198,366
R21 NS081431	University of Florida	93.853	231,284
	•		
R21 NS083006	University of Florida	93.853	169,445
R21 NS085455	University of Florida	93.853	3,131
R21 NSO74354	University of Florida	93.853	49,489
R21NS074162	University of Florida	93.853	185,726
RO1 NS081112	University of Florida	93.853	2,181
SC001-0000000783	University of South Florida	93.853	14,457
J01NS052592	University of South Florida	93.853	26,837
J10 NS053381	University of Florida	93.853	76,259
J54NS064808-10 &10S1	University of South Florida	93.853	4,206,030
0002.5061105	University of South Florida	93.855	40,945
	University of Central Florida		
0010712 (122054-01)	•	93.855	103,150
0080.0195/993	University of South Florida	93.855	20,759
100154	University of Florida	93.855	6,374
102292	University of Florida	93.855	211,885
103798	University of Florida	93.855	16,223
105131	University of Florida	93.855	52,071
105694	University of Florida	93.855	6,628
106489	University of Florida	93.855	120,331
	•		
106586	University of Florida	93.855	23,662
107314	University of Florida	93.855	12,184
107549	University of Florida	93.855	15,666
107598	University of Florida	93.855	83,875
107937	University of Florida	93.855	15,773
108339	University of Florida	93.855	95,360
108594	University of Florida	93.855	20,510
	UHIVEISILV OF FIORIDA	93.000	20,010
108971	University of Florida	93.855	5,078

EDERAL AWARDING AGENCY / WARD NUMBER	ADMINISTERING AGENCY	CFDA NUMBER	2013-2014 EXPENDITURES
MAKA MAMPEK	AGENCI	NUMBER	LAFENDITUKE
109532	University of Florida	93.855	116,018
109534	University of Florida	93.855	23,088
109856	University of Florida	93.855	13,513
110478	University of Florida	93.855	25,138
110526	University of Florida	93.855	3,423
111003	University of Florida	93.855	10,189
111344050-7435783	University of South Florida	93.855	2,411
111953	University of Florida	93.855	36,720
111979	University of Florida	93.855	90,783
112066	University of Florida	93.855	69,084
112141	University of Florida	93.855	46,054
112142	University of Florida	93.855	79,437
112256	University of Florida	93.855	8,846
112406	University of Florida	93.855	72,400
112832	University of Florida	93.855	31,443
113069	University of Florida	93.855	20,504
115512	University of Florida	93.855	2,848
1158002	Florida State University	93.855	9,192
115826	University of Florida	93.855	563
116072	University of Florida	93.855	14,493
116598	University of Florida	93.855	7,202
1188403	Florida State University	93.855	253
1188404	Florida State University	93.855	9,113
1R01Al080626-01A2	University of South Florida	93.855	219,683
1R01Al099210-01A1	Florida Gulf Coast University	93.855	345,054
1R01AI100147-02	University of South Florida	93.855	92,862
1R01AI103158-01	University of South Florida	93.855	301,956
1R01AI109843-01	University of South Florida	93.855	53,962
1R03Al09759101A1	University of Central Florida	93.855	55,068
1R15Al093229-01A1	Florida Atlantic University	93.855	148,020
	•		
1R15AI10388001A	University of Central Florida	93.855	182,494
1R21A1094360	University of Florida	93.855	221,428
1R21Al079706-01A2	University of South Florida	93.855	45,836
1R21Al098098-02	University of South Florida	93.855	120,678
IR21AI100280-01	University of Central Florida	93.855	42,086
1R21AI103673-01	University of South Florida	93.855	149,803
1R21Al103715-01A1	University of South Florida	93.855	106,251
1R21AI105324-01	University of Central Florida	93.855	155,819
1R21AI105977-01	University of Central Florida	93.855	78,497
1R21Al107845-01	University of Central Florida	93.855	21,915
IR56AI101072-01A1	•		
	University of South Florida	93.855	141,469
IR56AI107763-1	Florida State University	93.855	247,769
SC1Al081376	Florida International University	93.855	11,251
2R01Al045545	Florida International University	93.855	356,841
I-01862	Florida State University	93.855	31,256
2R01Al038178-13Revi	University of South Florida	93.855	17,141
R01Al023338-29	University of South Florida	93.855	256,233
FR01AI057559-09	University of South Florida	93.855	284,113
R01Al064478-08REVIS	University of South Florida	93.855	604,902
R01Al077662-05	University of South Florida	93.855	289,085
R01Al094973-04	University of South Florida	93.855	375,992
	,		
R01Al099493	University of Central Florida	93.855	361,629
R21AI103302-02	University of South Florida	93.855	131,836
R21AI103664-02	University of South Florida	93.855	150,493
iR33Al082693	University of Central Florida	93.855	515,686
60033736	University of South Florida	93.855	43,381
'R01Al069313-07	Florida International University	93.855	364,542
'R01Al092120-04	Florida Atlantic University	93.855	316,394
34629	University of Florida	93.855	5,526
35969	University of Florida	93.855	4,369
37614	University of Florida	93.855	109,737
00809	University of Florida	93.855	103,221
92747	University of Florida	93.855	171,598
4188	University of Florida	93.855	68,220
94189	University of Florida	93.855	10,054
95813	University of Florida	93.855	24,431
98209	University of Florida	93.855	8,972
F32 AI100322	University of Florida	93.855	55,941
UE DITUUJEE	UTILVELDILY OF FIORIDA	33.000	55,941
FHI 360 ID / FCO #: ID0080.0194/992	Florida International University	93.855	7,738

FEDERAL AWARDING AGENCY / AWARD NUMBER	ADMINISTERING AGENCY	CFDA NUMBER	2013-2014 EXPENDITURES
K00 Al095302	University of Florida	93.855	176,667
K08 Al077713	University of Florida	93.855	99,330
K22Al095015	University of Florida	93.855	87,570
M22-TA-032-0907-3	University of South Florida	93.855	53,025
MMV 09/000107	University of South Florida	93.855	361,102
NIH000258	University of South Florida	93.855	82,811
P01 Al042288	University of Florida	93.855	1,088,150
P01Al074805	Florida State University	93.855	1,845,589
PO#0000791276 PO0000750606	University of Central Florida University of Central Florida	93.855 93.855	17,149 262,869
PO10035958	University of South Florida	93.855	5,855
R01 A1058150	University of Florida	93.855	30
R01 A1079729	University of Florida	93.855	221,043
R01 Al018094	University of Florida	93.855	211,318
R01 Al030904	University of Florida	93.855	4,506
R01 Al034276	University of Florida	93.855	327,216
R01 Al039126	University of Florida	93.855	112,036
R01 Al045050	University of Florida	93.855	314,715
R01 Al047859	University of Florida	93.855	56,646
R01 Al048633	University of Florida	93.855	358,771
R01 Al051390	University of Florida	93.855	260,442
R01 Al055461	Florida State University	93.855	323,445
R01 Al055560	University of Florida	93.855	375,979
R01 Al055864B	University of Florida	93.855	73
R01 Al056152 R01 Al058150	University of Florida University of Florida	93.855 93.855	741 358,922
R01 Al073674	University of Florida	93.855	124,617
R01 Al07583	University of Florida	93.855	183,376
R01 Al079014	University of Florida	93.855	510,791
R01 Al079578	University of Florida	93.855	90,898
R01 Al080607	University of Florida	93.855	209,037
R01 Al090802	University of Florida	93.855	857,131
R01 Al093370	University of Florida	93.855	580,813
R01 Al093372	University of Florida	93.855	481,009
R01 Al097376	University of Florida	93.855	437,998
R01 Al097405	University of Florida	93.855	592,677
R01 Al100987	University of Florida	93.855	343,121
R01 Al103348	University of Florida	93.855	332,755
R01 Al111970	University of Florida	93.855	45,810
R01Al023007 R01Al035272	Florida State University	93.855 93.855	396,019
R01Al073891	University of Central Florida Florida State University	93.855	222,347 202,605
R01Al081921	University of Florida	93.855	284,548
R01AI081977	University of South Florida	93.855	54,103
R01Al089885	University of South Florida	93.855	363,755
R01Al099094-01A1	University of Central Florida	93.855	212,326
R01Al079150	Florida State University	93.855	97,635
R03 Al101625	University of Florida	93.855	53,354
R03AI103750	Florida Atlantic University	93.855	48,974
R21 A1096345	University of Florida	93.855	40,334
R21 Al095780	University of Florida	93.855	154,329
R21 Al1015711	University of Florida	93.855	176,727
R21AI101560-01 SUBAWARD 1 R21AI107845	University of Central Florida Florida Atlantic University	93.855 93.855	40,118 97,307
R37 Al028571	University of Florida	93.855	414,906
RAI078938C	University of Florida	93.855	264,922
RO1 A1087734	University of Florida	93.855	432,526
SUB#22206051/1R21A1105977-01	Florida Atlantic University	93.855	73,627
Subaward #: 108973 Prime Award #:1R01AI104344-	Florida International University	93.855	49,936
SUBAWARD 22206047	Florida Atlantic University	93.855	124,343
106196	University of Florida	93.856	7,554
106309	University of Florida	93.856	31,707
106310	University of Florida	93.856	3,484
106312	University of Florida	93.856	582
113186	University of Florida	93.856	191,734
113189	University of Florida	93.856	6,334
113190	University of Florida	93.856	7,823
114629 48434	University of Florida University of Florida	93.856 93.856	55,892 1,153
	Chiversity of Fioritia	90.000	1,100

EDERAL AWARDING AGENCY / WARD NUMBER	ADMINISTERING AGENCY	CFDA NUMBER	2013-2014 EXPENDITURES
00047 U05	Linius anitus of County Florida	02.050	740
00647-USF	University of South Florida	93.859	749
080R1GM54048B005A1	University of Florida	93.859	1.069
1 R01 GM082935-01A1	University of South Florida	93.859	1,968
1002249-FLST	Florida State University	93.859	5,085
1002700-FLST	Florida State University	93.859	18,018
104102	University of Florida	93.859	7,647
105659	University of Florida	93.859	34,439
107669	University of Florida	93.859	6,856
109063	University of Florida	93.859	29,684
109064	University of Florida	93.859	8,556
109885	University of Florida	93.859	19,902
110474	University of Florida	93.859	81,394
111594	University of Florida	93.859	33,350
111694	University of Florida	93.859	124,665
112252	•		
	University of Florida	93.859	54,754
112299	University of Florida	93.859	160,904
112300	University of Florida	93.859	86,186
112301	University of Florida	93.859	15,426
112302	University of Florida	93.859	10,202
113006	University of Florida	93.859	24,808
114928	University of Florida	93.859	8,571
114929	University of Florida	93.859	10,441
114930	University of Florida	93.859	6,898
115140	University of Florida	93.859	22,536
	•		
1F32GM103217	Florida State University	93.859	49,241
1R01GM081425	University of South Florida	93.859	140,272
1R01GM086707-05	University of South Florida	93.859	114,067
1R01GM097118-01	University of South Florida	93.859	339,023
1R01GM107172	Florida State University	93.859	200,780
1R15GM094763-01A1	University of Central Florida	93.859	95,900
1R15GM109404	University of Central Florida	93.859	40,327
1R15HL113905 NSU# 331720	Florida International University	93.859	15,506
1R25GM107777-01	Florida A & M University	93.859	79,838
	•		
1SC1CA138176-01	Florida International University	93.859	71,054
1SC1CA143958-01A1	Florida International University	93.859	64,077
1SC1CA161676-01A1	Florida A & M University	93.859	267,678
1SC1DK084343-01A1	Florida International University	93.859	61,869
1SC1GM092778-01A1	Florida International University	93.859	212,589
1SC1HD063059-01A1	Florida International University	93.859	34,294
1SC2HH76043-01/FAIN# SC2HD076043	Florida International University	93.859	152,724
1SC3GM083671	Florida International University	93.859	7,194
1SC3GM084752-01	Florida International University	93.859	3,421
	Florida International University		
1SC3GM084827-01A1		93.859	116,066
1SC3GM096903-01	Florida International University	93.859	41,971
1SC3GM096948-01A1	Florida International University	93.859	98,788
1T34GM083688-01	Florida International University	93.859	127,052
1T34GM110517	University of West Florida	93.859	11,454
1T36GM078004-01	Florida International University	93.859	5,665
2R01GM079359005A1	University of Florida	93.859	225,224
2R25GM061347	Florida International University	93.859	849,035
2T34GM083699	Florida International University	93.859	4,939
402137	Florida State University	93.859	51,004
	,		
4R00GM106414-03	Florida International University	93.859	88,790
4R37GM055425	Florida International University	93.859	420,534
5R01GM097270	University of South Florida	93.859	401,773
5R01GM098777-03	University of South Florida	93.859	229,978
5R37GM041574	University of Central Florida	93.859	328,078
5SC1GM088451-02	Florida A & M University	93.859	5,362
5SC1GM088451-04	Florida A & M University	93.859	66,904
5SC3GM083723-02	Florida International University	93.859	577
60031531	University of Central Florida	93.859	12,991
	•		
7R01GM054226-14	Florida International University	93.859	214,515
95178	University of Florida	93.859	6,785
97910	University of Florida	93.859	44,104
98684	University of Florida	93.859	48,510
A12403	Florida Gulf Coast University	93.859	37,843
CS120029	University of South Florida	93.859	41,764
	<u> </u>		
K23 GM087709	University of Florida	93.859	160,540

EDERAL AWARDING AGENCY / WARD NUMBER	ADMINISTERING AGENCY	CFDA NUMBER	2013-2014 EXPENDITURES
WARD HOMBER	AGENOT	HOMBER	EXI ENDITOREC
kk1405	University of South Florida	93.859	1,552
R00 GM087533	University of Florida	93.859	103,607
R01 GM025154	University of Florida	93.859	66,320
R01 GM040586	University of Florida	93.859	278,462
R01 GM044974	University of Florida	93.859	19,712
R01 GM057481	University of Florida	93.859	490,932
R01 GM057498	University of Florida	93.859	188,240
R01 GM059969	University of Florida	93.859	375,770
R01 GM066859	University of Florida	93.859	27,014
R01 GM070641	University of Florida	93.859	266,475
R01 GM072639	University of Florida	93.859	31,288
R01 GM081923	University of Florida	93.859	352,075
R01 GM082946	University of Florida	93.859	335,077
R01 GM083192	University of Florida	93.859	38,462
R01 GM085285	University of Florida	93.859	95,483
R01 GM086570	University of Florida	93.859	202,863
R01 GM087485	University of Florida	93.859	216,095
R01 GM093036	University of Florida	93.859	293,625
R01 GM093116	University of Florida	93.859	370,209
R01 GM097502	University of Florida	93.859	362,094
R01 GM097531	University of Florida	93.859	329,855
R01 GM102227	University of Florida	93.859	362,468
R01 GM103604	University of Florida	93.859	214,380
R01 GM104481	University of Florida	93.859	414,497
R01 GM105409	University of Florida	93.859	184,080
R01 GM105893	University of Florida	93.859	77,073
R01 GM46951	University of Florida	93.859	469
	· · · · · · · · · · · · · · · · · · ·		
R01GM030598	Florida State University	93.859	319,781
R01GM058187	Florida State University	93.859	226,313
R01GM065268	Florida State University	93.859	40,980
R01GM066041	Florida State University	93.859	83,048
R01GM066958	Florida State University	93.859	61,319
R01GM068756	Florida State University	93.859	272,592
R01GM072562	Florida State University	93.859	281,215
R01GM073039	Florida State University	93.859	181,561
R01GM073120	Florida State University	93.859	270,678
R01GM081382	Florida State University	93.859	185,579
R01GM082948	Florida State University	93.859	129,498
R01GM083337	Florida State University	93.859	386,505
R01GM084331	University of Central Florida	93.859	29,537
R01GM085165	Florida State University	93.859	9,371
R01GM086892	Florida State University	93.859	300,354
R01GM088187	Florida State University	93.859	191,976
R01GM094424	Florida State University	93.859	388,740
R01GM097381	University of South Florida	93.859	97,996
R01GM099604	Florida State University	93.859	335,080
R01GM099723	Florida State University	93.859	277,463
R01GM102115	Florida State University	93.859	150,300
R01GM102515	University of Central Florida	93.859	134,516
R01GM106174	University of Florida	93.859	41,610
R01GM109459-02	University of South Florida	93.859	198,315
	<u> </u>		
R01GM110077	University of Florida	93.859	67,496
R15GM097326	Florida State University	93.859	64,633
R15GM097723-01A1	University of South Florida	93.859	115,119
R15GM102714	University of Central Florida	93.859	81,074
R15GM110651	Florida Atlantic University	93.859	40,143
R21GM101552	Florida State University	93.859	175,882
R25 GM102149	University of Florida	93.859	185,925
R34 GM102711	University of Florida	93.859	42,858
RGM102486A	University of Florida	93.859	384,253
RR166-732/4689078	Florida State University	93.859	52,643
RR166-732/4693638	Florida Atlantic University	93.859	25,648
SUB# 2108-1037-00-A	Florida Atlantic University	93.859	14,904
T32 GM008721B	University of Florida	93.859	574
U01 GM074492	University of Florida	93.859	2,294,703
U01635-03012011	University of South Florida	93.859	568
	University of Florida	93.864	166
D01 HD054554			
R01 HD054554 000342391-017	University of South Florida	93.865	28,114

EDERAL AWARDING AGENCY / WARD NUMBER	ADMINISTERING AGENCY	CFDA NUMBER	2013-2014 EXPENDITURE
000388010-033	University of South Florida	93.865	54,146
000388010-033 0007774A	Florida State University	93.865	26,590
104002	•	93.865	
	University of Florida		8,213
105007	University of Florida	93.865	42,115
105373	University of Florida	93.865	138,133
105374	University of Florida	93.865	1,865
105679	University of Florida	93.865	3,035
105735	University of Florida	93.865	72,696
107582	University of Florida	93.865	6,719
107806	University of Florida	93.865	7,883
107846	University of Florida	93.865	27,767
110886	University of Florida	93.865	15,758
110892	University of Florida	93.865	78,147
111684	University of Florida	93.865	453,112
111686	University of Florida	93.865	3,081
1R01HD057116-01A2	-		
	Florida Atlantic University	93.865	598,398
1R01HD080096-01	University of South Florida	93.865	67,622
1R21HD074240-01	Florida International University	93.865	146,572
IR21HD075225-01A1	University of South Florida	93.865	73,662
R21HD075327-01A1	University of South Florida	93.865	144,24
R21HD076685-01A1	Florida International University	93.865	99,213
SC2HD072494-01A2	Florida International University	93.865	164,994
R01HD053776-06	Florida International University	93.865	394,92
R01HD068421-04	Florida Atlantic University	93.865	36,17
P01 HD065647003	University of Florida	93.865	1,221,51
	•		
5R01HD050725-05	Florida Atlantic University	93.865	85,80
5R01HD068421-04	Florida Atlantic University	93.865	39,43
5U01HD040497-07	University of South Florida	93.865	4,083
5U01HD040497-14	University of South Florida	93.865	441,28
5U01HD051997-09	University of South Florida	93.865	724,06
6101-S041	University of South Florida	93.865	394,39
7R01HD058005-06	Florida Atlantic University	93.865	292,48
30615	University of Florida	93.865	72,00
35326	University of Florida	93.865	2,31
97756	University of Florida	93.865	7,38
9377	University of Florida	93.865	95
	•		
(01 HD064778	University of Florida	93.865	14,63
K01HD052713	University of Florida	93.865	13,48
K02HD064943	Florida International University	93.865	109,17
(08 HD079674	University of Florida	93.865	18,00
P0022128	University of South Florida	93.865	76,38
P50HD052120	Florida State University	93.865	1,514,68
Prime Grant No. 1R01HD067314-02	Florida International University	93.865	7,65
R01 HD033053	University of Florida	93.865	259,59
R01 HD042751	University of Florida	93.865	391,48
R01 HD052682	University of Florida	93.865	546,46
	•		
R01 HD056288	University of Florida	93.865	124,86
R01 HD057561	University of Florida	93.865	107,29
R01 HD057871	University of Florida	93.865	231,33
R01 HD059143	University of Florida	93.865	114,59
R01 HD065200	University of Florida	93.865	676,80
R01 HD075635	University of Florida	93.865	56,40
R01HD058869	Florida State University	93.865	193,98
R01HD078410	Florida State University	93.865	52,05
R03 HD071288	University of Florida	93.865	76,29
R13 HD071401	University of Florida	93.865	22,39
R21HD072286	Florida State University	93.865	156,55
	,		,
R24HD077946	University of South Florida	93.865	266,13
Subaward PO R676993, Prime R01-H058588	Florida International University	93.865	5,06
J01 HD060474	University of Florida	93.865	113,04
J01HD060292-05	Florida State University	93.865	258,71
JFDSP00010020	University of North Florida	93.865	76,89
089009524032131	Florida State University	93.866	65,00
09785	University of Florida	93.866	10,89
	•		
10420	University of Florida	93.866	564,62
111030	University of Florida	93.866	82,57
111508	University of Florida	93.866	26,36
116737	University of Florida	93.866	4,30
	University of South Florida		

EDERAL AWARDING AGENCY / NARD NUMBER	ADMINISTERING AGENCY	CFDA NUMBER	2013-2014 EXPENDITURE
IR41AG044956-01A1	University of South Florida	93.866	112,778
2008-03931	University of South Florida	93.866	194,931
2R01AG029421	University of Florida	93.866	28,340
2R15AG028448-02	University of West Florida	93.866	51,544
2R15AG028512-02A1	University of North Florida	93.866	66,718
36-5360-2141-001	University of North Florida	93.866	52,653
	•		
R01AG039495-03	University of South Florida	93.866	373,259
R01AG032290	University of Central Florida	93.866	218,591
R01AG032432-05	University of South Florida	93.866	246,762
R01AG044919-03	University of South Florida	93.866	432,940
9411	University of Florida	93.866	18,322
8239	University of Florida	93.866	13,545
9161	University of Florida	93.866	73,163
9162	University of Florida	93.866	16,601
DC-039	University of South Florida	93.866	70,585
ADC-046-INI	University of South Florida	93.866	22,073
FD12038	Florida State University	93.866	124,178
01 AG031327	University of Florida	93.866	65,851
1178481	Florida State University	93.866	230,130
01AG009524	University of South Florida	93.866	928,592
30 AG028740	University of Florida	93.866	625,226
30AG028740	University of Florida	93.866	191,844
30AG028740 -TrackSBIR09012012	University of South Florida	93.866	1,528
01 AG017994	University of Florida	93.866	2,342
01 AG018454	University of Florida	93.866	16,904
01 AG029353	University of Florida	93.866	18,503
01 AG031769	University of Florida	93.866	90,270
01 AG033906	University of Florida	93.866	610,465
01 AG036800	University of Florida	93.866	330,604
01 AG039659	University of Florida	93.866	522,769
01 AG042525	University of Florida	93.866	157,443
01AG033055	University of South Florida	93.866	143,625
03 AG040400	University of Florida	93.866	31,408
21 AG031974	University of Florida	93.866	399
21 AG035054	University of Florida	93.866	6,280
21 AG044449	University of Florida	93.866	23,421
21 AG046711	University of Florida	93.866	19,158
21 AG055969	University of Florida	93.866	139,145
21AG042813	University of South Florida	93.866	40,456
O1 AG037984	University of Florida	93.866	372,006
X 4222-095-USF	University of South Florida	93.866	202,787
1023409152010	University of South Florida	93.866	59,285
ubaward2001816549/Prime 1R03AG041992-01	Florida International University	93.866	14,755
32 AG020499	University of Florida	93.866	194,640
01 AG022376	University of Florida	93.866	12,647,129
01 AG046139	University of Florida	93.866	737,184
NC: 5-33278 PRIME: 3R01	University of Central Florida	93.866	112,183
00188	University of Florida	93.867	14,634
00537	University of Florida	93.867	6,007
00538	University of Florida	93.867	2,350
03063	University of Florida	93.867	10,669
04895	University of Florida	93.867	2,839
05043	University of Florida	93.867	6,252
05044	•		
	University of Florida	93.867	3,814
06827	University of Florida	93.867	2,518
07853	University of Florida	93.867	166,40
07978	University of Florida	93.867	6,356
09822	University of Florida	93.867	193,320
11327	University of Florida	93.867	65,400
11498	University of Florida	93.867	25,979
11699	University of Florida	93.867	109,748
11700	University of Florida	93.867	10,986
12732	University of Florida	93.867	91,823
13961 14300	University of Florida	93.867	1,814
14300	University of Florida	93.867	49,892
14415	University of Florida	93.867	111,033
14435	University of Florida	93.867	14,012
16399	University of Florida	93.867	58,453

EDERAL AWARDING AGENCY / Ward Number	ADMINISTERING AGENCY	CFDA NUMBER	2013-2014 EXPENDITURE
2R01EY005129	University of South Florida	93.867	520,534
2R01EY013022-11	Florida Atlantic University	93.867	102,928
5R01HD068421-04	Florida Atlantic University	93.867	404,756
65088	University of Florida	93.867	147,264
555566 57380	University of Florida	93.867	167,104
79082	•	93.867	
	University of Florida		120,963
7R01EY019951-03	Florida International University	93.867	1,017,715
32463	University of Florida	93.867	4,442
33738	University of Florida	93.867	9,818
3756	University of Florida	93.867	4,060
35927	University of Florida	93.867	10,108
36482	University of Florida	93.867	2,694
6483	University of Florida	93.867	18,491
39491-A	University of South Florida	93.867	51,095
91060	University of Florida	93.867	3,809
91065	University of Florida	93.867	561
6685	University of Florida	93.867	11,321
6686	University of Florida	93.867	2,012
98658	University of Florida	93.867	2,313
8660	University of Florida	93.867	1,218
	•	93.867	
8913 0007	University of Florida		17,613
9097	University of Florida	93.867	51,808
30 EY021721	University of Florida	93.867	496,444
R01 EY005587	University of Florida	93.867	101,378
R01 EY006225	University of Florida	93.867	10
R01 EY007739	University of Florida	93.867	94,502
R01 EY007883	University of Florida	93.867	315,148
R01 EY012601	University of Florida	93.867	17,703
01 EY014864	University of Florida	93.867	359,958
01 EY016459	University of Florida	93.867	220,322
01 EY018358	University of Florida	93.867	694
01 EY019688	University of Florida	93.867	33,617
201 EY020825	•	93.867	
	University of Florida		434,780
01 EY021752	University of Florida	93.867	544,663
R01EY017753	Florida State University	93.867	11,719
21 EY023543	University of Florida	93.867	151,753
R21EY021876	University of South Florida	93.867	206,196
R24 EY022023	University of Florida	93.867	1,171,975
RS2011134502 PRIME: 1R01E	University of Central Florida	93.867	21,791
J10EY008057	University of South Florida	93.867	75,539
10EY014660-02	University of South Florida	93.867	2,494
52801/151799	University of South Florida	93.879	3,274
R01LM01081301	University of Central Florida	93.879	153,329
R01LM10813001	University of Florida	93.879	217,299
	,		
9068	University of Florida	93.879	56,747
9462	University of Florida	93.879	5,056
6016	University of Florida	93.879	19,021
313LM009832	Florida State University	93.879	11,331
55HP23207001000	University of Florida	93.884	222,629
76HF19382	University of Florida	93.887	6,878
76HA01312009	University of Florida	93.918	269,410
100000061481	University of Central Florida	93.959	34,196
10000061725	University of Central Florida	93.959	1,482
00000066258	University of Central Florida	93.959	15,917
	•		
100000066259	University of Central Florida	93.959	9,569
12622LC POM0000058953	University of Central Florida	93.959	14,975
R01EY013022-12	Florida Atlantic University	93.969	164,232
rime Award No. UB4HP19066 Subaward #: 661458	Florida International University	93.969	4,563
D43TW009125-01	Florida International University	93.989	198,501
R03TW009108-01	University of South Florida	93.989	37,307
R01TW008508-05REVIS	University of South Florida	93.989	225,339
043TW009373	University of Florida	93.989	75,491
Prime #:1R25TW009338-01/Subaward #: 00007903	Florida International University	93.989	6,248
R24 TW009546	University of Florida	93.989	21,659
00406190-009	University of South Florida	93.UNK	5,851
80R1GM59884A001A1	University of Florida	93.UNK	2
00282	University of Florida	93.UNK	15,235
01134	University of Florida	93.UNK	527

FEDERAL AWARDING AGENCY / AWARD NUMBER	ADMINISTERING AGENCY	CFDA NUMBER	2013-2014 EXPENDITURES
103725	University of Florida	93.UNK	520,408
103789	University of Florida	93.UNK	397,169
104098	University of Florida	93.UNK	236,650
104099	University of Florida	93.UNK	15,644
104100	University of Florida	93.UNK	20,699
104424	University of Florida	93.UNK	3,743
105294	University of Florida	93.UNK	412
105434	University of Florida	93.UNK	32,746
105903	University of Florida	93.UNK	14,166
105945	University of Florida	93.UNK	2
105958	University of Florida	93.UNK	127,678
106296	University of Florida	93.UNK	4,158
106347	University of Florida	93.UNK	143,815
107379	University of Florida	93.UNK	75,518
107384	University of Florida	93.UNK	8,515
107385	University of Florida	93.UNK	1,859
107386	University of Florida	93.UNK	4,530
107448	University of Florida	93.UNK	7,200
107697	University of Florida	93.UNK	15,707
107878	University of Florida	93.UNK	37,724
108039		93.UNK	7,511
	University of Florida		
108180	University of Florida	93.UNK	18,803
108416	University of Florida	93.UNK	56,767
108417	University of Florida	93.UNK	15,351
108418	University of Florida	93.UNK	89,476
108419	University of Florida	93.UNK	33,086
108420	University of Florida	93.UNK	40,372
108421	University of Florida	93.UNK	6,699
108422	University of Florida	93.UNK	12,179
108423	University of Florida	93.UNK	504,572
108427	University of Florida	93.UNK	12,500
108438	University of Florida	93.UNK	1,565
108440	University of Florida	93.UNK	6,038
108919	University of Florida	93.UNK	13,996
109640	University of Florida	93.UNK	24,530
109907	University of Florida	93.UNK	309,800
109920	University of Florida	93.UNK	11,749
109960	University of Florida	93.UNK	8,235
110226	University of Florida	93.UNK	138,185
110327	University of Florida	93.UNK	1,834
110423	University of Florida	93.UNK	2,783
110436	University of Florida	93.UNK	4,570
110506	University of Florida	93.UNK	13,862
110507	University of Florida	93.UNK	4,381
110508	University of Florida	93.UNK	22,816
110509	University of Florida	93.UNK	1,175
110520	University of Florida	93.UNK	9,425
110521	University of Florida	93.UNK	1,305
110566	University of Florida	93.UNK	68,894
110567	University of Florida	93.UNK	6,112
	·		
110568	University of Florida	93.UNK	3,104
110716	University of Florida	93.UNK	14,263
110749	University of Florida	93.UNK	47,188
111253	University of Florida	93.UNK	13,851
111312	University of Florida	93.UNK	522
111480	University of Florida	93.UNK	3,917
111722	University of Florida	93.UNK	4,745
112251	University of Florida	93.UNK	1,946
112700	University of Florida	93.UNK	39,959
112727	University of Florida	93.UNK	2,171
112729	University of Florida	93.UNK	24,205
112730	University of Florida	93.UNK	2,993
112731	University of Florida	93.UNK	1,963
113071	University of Florida	93.UNK	36,520
113342	University of Florida	93.UNK	13,342
114376	University of Florida	93.UNK	115,149
114403	University of Florida	93.UNK	8,149
114405	University of Florida	93.UNK	10,267
114406		93.UNK 93.UNK	
ı ı⊤⊤∪∪	University of Florida	JJ.UNN	2,782

EDERAL AWARDING AGENCY / WARD NUMBER	ADMINISTERING AGENCY	CFDA NUMBER	2013-2014 EXPENDITURES
WARD NUMBER	AGENCY	NUMBER	EXPENDITURES
114748	University of Florida	93.UNK	9,381
114828	University of Florida	93.UNK	747
114829	University of Florida	93.UNK	18,474
114830	University of Florida	93.UNK	3,057
114831	University of Florida	93.UNK	2,209
115109	University of Florida	93.UNK	900
115333	University of Florida	93.UNK	2,040
115518	University of Florida	93.UNK	40,738
115803	University of Florida	93.UNK	63,144
115805	University of Florida	93.UNK	5,425
115806	University of Florida	93.UNK	2,202
115807	University of Florida	93.UNK	10,022
11IPA	University of Florida	93.UNK	6,795
1R15GM097693-01	•		
	Florida Atlantic University	93.UNK	93,265
1U01CA177711-01	Florida International University	93.UNK	86,833
20002011041272	University of Florida	93.UNK	319,184
52636	University of Florida	93.UNK	3,373
5F32AA016449-04	University of South Florida	93.UNK	571
6101-S038	University of Florida	93.UNK	702,686
62094	University of Florida	93.UNK	377
62350	University of Florida	93.UNK	2
65030	University of Florida	93.UNK	81,755
72579	University of Florida	93.UNK	4,000
75922	University of Florida	93.UNK	4,500
	•		
75936	University of Florida	93.UNK	1,391
76177	University of Florida	93.UNK	3,959
76332	University of Florida	93.UNK	15,762
31215	University of Florida	93.UNK	226,633
32550	University of Florida	93.UNK	259
35673	University of Florida	93.UNK	632,128
35960	University of Florida	93.UNK	14
39444	University of Florida	93.UNK	2,462
39653	University of Florida	93.UNK	7,480
91502	University of Florida	93.UNK	29,450
	•		
93572	University of Florida	93.UNK	46
93576	University of Florida	93.UNK	34,138
94557	University of Florida	93.UNK	133,038
94563	University of Florida	93.UNK	381
95618	University of Florida	93.UNK	156,805
97664	University of Florida	93.UNK	19,339
98208	University of Florida	93.UNK	140,171
98342	University of Florida	93.UNK	32,691
98743	University of Florida	93.UNK	677
98760	University of Florida	93.UNK	59,129
99683	University of Florida		
99083 99702	•	93.UNK 93.UNK	1,377
	University of Florida		200,000
99934	University of Florida	93.UNK	57,017
A7EDC9	Florida State University	93.UNK	880
A8E5E8	Florida State University	93.UNK	7,455
F31DE023492	University of Florida	93.UNK	31,504
HHSF223201000090C	University of Florida	93.UNK	203,113
HHSF223201010141A	University of Florida	93.UNK	112,835
HHSF223201310220C	University of Florida	93.UNK	145,307
HHSN261201100510P	University of Florida	93.UNK	117
HSN263200800022C	University of South Florida	93.UNK	167,366
	•		
HHSN26620070023C	University of Florida	93.UNK	1,059,889
HSN267200800019C	University of South Florida	93.UNK	19,039,191
HHSN267200800019C	University of Florida	93.UNK	582,609
HSN2722001000043C	University of Florida	93.UNK	1,489,832
HHS-N-276-2011-00004-C	University of Central Florida	93.UNK	2,969
K08 AR064836	University of Florida	93.UNK	89,443
N01 HD0303345	University of Florida	93.UNK	68,211
N62044	University of Florida	93.UNK	4,837
Prime HHSP23320095624WC / Task No. HHSP233	•		
	Florida International University	93.UNK	16,287
R01 CA172310	University of Florida	93.UNK	415,267
R01 DE012236	University of Florida	93.UNK	344,338
R01 EY024280	University of Florida	93.UNK	31,026
R01 GM099871	University of Florida	93.UNK	452,394

FEDERAL AWARDING AGENCY / AWARD NUMBER	ADMINISTERING AGENCY	CFDA NUMBER	2013-2014 EXPENDITURES
R36 HS022384	University of Florida	93.UNK	34,561
Sub 46-312-0212050, Prime HHSP23320095651WC	Florida International University	93.UNK	197,111
U01 FD004950	University of Florida	93.UNK	40,976
U01 HG007269	University of Florida	93.UNK	547,149
UL1TR000457	University of Central Florida	93.UNK	12,775
Total - U. S. Department of Health and Human Services		-	\$300,760,508
. S. Corporation for National and Community Service			
12VSSFL009 Total - U. S. Corporation for National and Community Service	University of Central Florida	94.013	18,000
,			\$18,000
J. S. Department of Homeland Security HSFEHQ-09-D-0368	University of North Florida	97.029	33,387
11HM-2X-01-27-05-005	University of West Florida	97.039	1,220
12HM-2X-01-27-05-005	University of West Florida	97.039	3,847
92055	University of Florida	97.039	10,834
97051	University of Florida	97.039	7,854
UF 05 07 0001	University of North Florida	97.039	277
083010/0002251 P.O.# 0000018530	Florida International University	97.061	1,813
4112-35822	Florida International University	97.061	40,014
5-36300	University of North Florida	97.061	55,280
2010-ST-062-000039	Florida International University	97.062	66,855
171-5321A-2PE01	University of West Florida	97.067	33,700
171-5322A-3PE01	University of West Florida	97.067	10,000
171-5323A-4PE01	University of West Florida	97.067	42,500
4815321A2PE01	University of Central Florida	97.067	446
4815322A3PK01	University of Central Florida	97.067	34,475
4815323A4PE01	University of Central Florida	97.067	28,000
4815323A4PK01	University of Central Florida	97.067	22,500
114631	University of Florida	97.UNK	19,484
115957	University of Florida	97.UNK	29,530
UCFPTS001	University of Central Florida	97.UNK	12,791
Total - U. S. Department of Homeland Security	Chivology of Contract Honda	57.51W	\$454,807
J. S. Agency for International Development			
100397	University of Florida	98.001	61,184
100873	University of Florida	98.001	30,706
111132	University of Florida	98.001	841
112862	University of Florida	98.001	4,039
115243	University of Florida	98.001	3,340
14-476	Florida State University	98.001	51,633
2-330-0213997	Florida State University	98.001	67,910
621-A-00-10-00010-00	Florida International University	98.001	3,937,004
92744	University of Florida	98.001	250,459
AID00AA0A011000060	University of Florida	98.001	1,104,854
AID05120A011000001	University of Florida	98.001	1,956,599
AID-114-LA-10-00004	Florida International University	98.001	1,858,433
AID-624-LA-11-00001	Florida International University	98.001	6,626,277
AID-OFDA-A-13-00041	Florida International University	98.001	147,731
DFD-A-00-08-00259-00	Florida International University	98.001	699,673
EPP-A-00-04-00015-00	Florida International University	98.001	299,774
LWA EEO-A-00-04-00015-00	Florida International University	98.001	2,848,767
106454	University of Florida	98.012	160,402
113399	University of Florida	98.012	44,200
HED 012-9748-LAC-12-03	Florida International University	98.012	242,998
PGA-2000003667	Florida State University	98.012	23,328
109275	University of Florida	98.UNK	3,122
110998	University of Florida	98.UNK	30,879
112799	University of Florida	98.UNK	1,852
112800	University of Florida	98.UNK	2,604
1-330-0213559	Florida State University	98.UNK	271,348
81883	University of Florida	98.UNK	153,171
	University of Florida	98.UNK	2,506
94890			
94890 AID-114-I-13-00001/AID-114-to-14-00002 TCCC-USAID-GETF, WADA	Florida International University Florida International University	98.UNK 98.UNK	21,631 228,512

FEDERAL AWARDING AGENCY / AWARD NUMBER	ADMINISTERING AGENCY	CFDA NUMBER	2013-2014 EXPENDITURES
Other Federal Grants			
2012-12062700008 74321	Florida State University University of Florida	99.UNK 99.UNK	100,149 11,271
Total - Other Federal Grants			\$111,420
Total Research and Development Awards			\$739,117,867

THIS PAGE INTENTIONALLY LEFT BLANK.

OTHER REPORTS

The Auditor General reports below include findings and information that may enhance the reader's understanding of the State of Florida's administration of Federal awards.

Report Type/Number	Report Title	Date of Report
Operational Audit 2015-109	Department of Elder Affairs - State Long-Term Care Ombudsman Program and Selected Administrative Activities - Operational Audit	February 2015
Information Technology Operational Audit 2015-101	Florida State University Northwest Regional Data Center - Data Center Operations - Information Technology Operational Audit	February 2015
Operational Audit 2015-045	Agency for Health Care Administration - Financial Management - Operational Audit	November 2014
Information Technology Operational Audit 2015-023	Department of Children and Families - Grants and Other Revenue Allocation and Tracking System (GRANTS) - Information Technology Operational Audit	October 2014
Information Technology Operational Audit 2015-014	Department of Financial Services - Florida Accounting Information Resource Subsystem (FLAIR) - Information Technology Operational Audit	September 2014
Operational Audit 2015-011	Agency for Health Care Administration - Prior Audit Follow-Up and Selected Administrative Activities - Operational Audit	August 2014
Information Technology Operational Audit 2015-007	Department of Education - Federal Family Education Loan Program (FFELP) Program - Information Technology Operational Audit	August 2014
Information Technology Operational Audit 2015-006	Department of Revenue - System for Unified Taxation (SUNTAX) - Information Technology Operational Audit	August 2014
Operational Audit 2015-005	Primary Data Centers Cost Allocation Processes - Operational Audit	July 2014
Operational Audit 2014-201	Department of Education - Class Size Reduction, Information Technology Controls, and Prior Audit Follow-Up	June 2014
Operational Audit 2014-193	Agency for Health Care Administration - Statewide Medicaid Managed Care Program Implementation - Operational Audit	May 2014

Audit reports prepared by the Auditor General can be obtained through our Web site (www.myflorida.com/audgen).

THIS PAGE INTENTIONALLY LEFT BLANK.

INDEX OF FINDINGS BY STATE AGENCY

State Agency Finding N	lumber Program Title	State Agency Finding N	lumber Program Title
Florida Agenc	y for Health Care Administration	Florida Depart	tment of Education
2014-001	Net Receivables, Unavailable Revenue, and Grants and Donations	2014-015 2014-016	Special Education Cluster
2014-002	Other Revenue, Expenditures, Current		Career and Technical Education - Basic Grants to States
2014-005	Schedule of Expenditures of Federal Awards	2014-018	
2014-033	Children's Health Insurance Program	2014-019	Rehabilitation Services - Vocational Rehabilitation Grants to States
2014-036	Medicaid Cluster	Fig. 11. Box of	week of Figure 1410 or the c
2014-037	Children's Health Insurance Program	•	tment of Financial Services
	Medicaid Cluster Refugee and Entrant Assistance - State Administered Programs		Claims Payable, Long-Term Liabilities, and Expenditures, Current
2014-038	Children's Health Insurance Program		Homeland Security Grant Program
	Medicaid Cluster Refugee and Entrant Assistance - State Administered	•	tment of Health
2014-039	Programs Children's Health Insurance Program		Refugee and Entrant Assistance - State Administered Programs
2014-033	Medicaid Cluster	2014-034	Children's Health Insurance Program
	Medicaid Cluster	Florida Depart	ment of Transportation
2014-041 Florida Depart	ment of Children and Families	2014-012	Highway Planning and Construction Cluster Federal Transit Cluster
•	Medicaid Cluster	2014-013	Highway Planning and Construction Cluster
2011 020	Refugee and Entrant Assistance - State Administered	2014-014	Federal Transit Cluster
	Programs SNAP Cluster	2014-035	Medicaid Cluster
	Temporary Assistance for Needy Families	Florida Divisio	on of Emergency Management
2014-022	Adoption Assistance Foster Care - Title IV-E Social Services Block Grant Temporary Assistance for Needy Families		Disaster Grants - Public Assistance (Presidentially Declared Disasters) Hazard Mitigation Grant Program
2014-023	Block Grants for Prevention and Treatment of Substance Abuse Temporary Assistance for Needy Families	2014-043	Disaster Grants - Public Assistance (Presidentially Declared Disasters) Hazard Mitigation Grant Program Homeland Security Grant Program
2014-024	Temporary Assistance for Needy Families	2014-044	Disaster Grants - Public Assistance (Presidentially
2014-025	Adoption Assistance Block Grants for Prevention and Treatment of Substance Abuse Foster Care - Title IV-E		Declared Disasters) Homeland Security Grant Program
	SNAP Cluster	Florida Northy	vood Shared Resource Center ¹
	Social Services Block Grant Temporary Assistance for Needy Families		Adoption Assistance
2014-026 2014-027 2014-028	Temporary Assistance for Needy Families		Block Grants for Prevention and Treatment of Substance Abuse Foster Care - Title IV-E Medicaid Cluster
2014-030	Block Grants for Prevention and Treatment of Substance Abuse Refugee and Entrant Assistance - State Administered		Refugee and Entrant Assistance - State Administered Programs SNAP Cluster
0044.000	Programs		Social Services Block Grant Temporary Assistance for Needy Families
	Children's Health Insurance Program		
•	ment of Economic Opportunity		
	Net Receivables, Benefit Payments, and Restricted for Reemployment Assistance		
	CDBG - State-Administered CDBG Cluster		
2014-007 2014-008 2014-009 2014-010 2014-011	Unemployment Insurance Program		
		1	

2014-031 Low-Income Home Energy Assistance

 $^{^{\}rm 1}$ The Florida Northwood Shared Resource Center was transferred to the Florida Agency for State Technology, effective July 1, 2014.

THIS PAGE INTENTIONALLY LEFT BLANK.

INDEX OF FINDINGS BY STATE UNIVERSITIES AND COLLEGES

State Universities and Colleges

Finding Number Program Title

Florida Atlantic University

2014-048 Student Financial Assistance Cluster

2014-049

Florida State University

2014-048 Student Financial Assistance Cluster

2014-049

2014-053

2014-059 2014-063

2014-066

New College of Florida

2014-048 Student Financial Assistance Cluster

2014-049

University of Central Florida

2014-062 Student Financial Assistance Cluster

University of North Florida

2014-048 Student Financial Assistance Cluster

2014-049

University of South Florida

2014-060 Student Financial Assistance Cluster

2014-069 Research and Development Cluster

University of West Florida

2014-048 Student Financial Assistance Cluster

2014-049

2014-051

2014-067

Broward College

2014-048 Student Financial Assistance Cluster

2014-049

Florida Gateway College

2014-048 Student Financial Assistance Cluster

2014-049

Edison State College¹

2014-048 Student Financial Assistance Cluster

2014-049

State Universities and Colleges

Finding Number

Program Title

Florida State College at Jacksonville

2014-048 Student Financial Assistance Cluster

2014-049

Gulf Coast State College

2014-048 Student Financial Assistance Cluster

2014-049

Miami Dade College

2014-057 Student Financial Assistance Cluster

Pasco-Hernando State College

2014-064 Student Financial Assistance Cluster

Polk State College

2014-048 Student Financial Assistance Cluster

2014-049

Seminole State College

2014-048 Student Financial Assistance Cluster

2014-049 2014-054

2014-055

2014-058

2014-061

2014-065

St. Johns River State College

2014-048 Student Financial Assistance Cluster

2014-049

2014-050 2014-052

2014-056

Valencia College

2014-068 Student Financial Assistance Cluster

¹Edison State College was renamed Florida Southwestern State College, effective July 1, 2014.

THIS PAGE INTENTIONALLY LEFT BLANK.

INDEX OF FEDERAL FINDINGS BY FEDERAL AGENCY AND COMPLIANCE REQUIREMENT

			1		1	1	ı	1		1	
CFDA Number	Activities Allowed or Unallowed	Allowable Costs/Cost Principles	Cash Management	Eligibility	Equipment and Real Property Management	Matching Level of Effort, Earmarking	Period of Availability of Federal Funds	Procurement and Suspension and Debarment	Reporting	Subrecipient Monitoring	Special Tests and Provisions
United S	tates Depar	tment of Ag	riculture								
10.551 10.561	2014-020 2014-021	2014-020 2014-021		2014-020 2014-021			2014-021	2014-021	2014-021		2014-021
10.561									2014-025		
United S	tates Depar	tment of Ho	using and U	rban Deve	lopment						
14.228 14.255									2014-006		
United S	tates Depar	tment of Lal	bor								
17.225	2014-007 2014-008	2014-007 2014-008		2014-008					2014-008 2014-009		2014-008 2014-010 2014-011
United S	tates Depar	tment of Tra	nsportation								
20.205 ^R 20.219 23.003	2014-012	2014-012								2014-013	2014-012
20.500 20.507 20.525 20.526	2014-012	2014-012							2014-014		2014-012
United S	tates Depar	tment of Ed	ucation								
84.007 84.063 84.268											2014-057 2014-062
84.007 84.033 84.063 84.268			2014-050								2014-054 2014-058
84.063		2014-048 2014-049		2014-048 2014-049							
84.063 84.268				2014-051 2014-052							2014-059 2014-061 2014-053
84.268											2014-055 2014-056 2014-060 2014-063 2014-064 2014-065 2014-066 2014-067 2014-068
84.027 84.173						2014-015 2014-016					
84.048		2014-017				2014-018			2014-018		
84.126		2014-019									
United S	tates Depar	tment of He	alth and Hun	nan Servic	es						
93.558	2014-020 2014-021 2014-022 2014-023	2014-020 2014-021 2014-022 2014-023 2014-024		2014-020 2014-021 2014-024	2014-022		2014-021	2014-021 2014-023	2014-021 2014-025 2014-026	2014-022 2014-023	2014-021 2014-024 2014-027 2014-028
93.566	2014-020 2014-021 2014-029 2014-037	2014-020 2014-021 2014-029 2014-037 2014-038	2014-037	2014-020 2014-021			2014-021	2014-021	2014-021 2014-037	2014-030	2014-021 2014-037
93.568						2014-031	2014-031				
93.658	2014-021 2014-022	2014-021 2014-022			2014-022		2014-021	2014-021	2014-021 2014-025	2014-022	2014-021
93.659	2014-021 2014-022	2014-021 2014-022			2014-022		2014-021	2014-021	2014-021 2014-025	2014-022	2014-021

^R CFDA number includes expenditures of American Recovery and Reinvestment Act (ARRA) funding. * CFDA number is included within the Research and Development Cluster.

INDEX OF FEDERAL FINDINGS BY FEDERAL AGENCY AND COMPLIANCE REQUIREMENT

CFDA Number	Activities Allowed or Unallowed	Allowable Costs/Cost Principles	Cash Management	Eligibility	Equipment and Real Property Management	Matching Level of Effort, Earmarking	Period of Availability of Federal Funds	Procurement and Suspension and Debarment	Reporting	Subrecipient Monitoring	Special Tests and Provisions
United S	States Depar	tment of He	alth and Hun	nan Servic	es (Continue	ed)					
93.667	2014-021 2014-022	2014-021 2014-022			2014-022		2014-021	2014-021	2014-021 2014-025	2014-022	2014-021
93.767	2014-032 2014-033 2014-037	2014-032 2014-033 2014-037 2014-038	2014-034 2014-037 2014-039						2014-037		2014-037
93.775 93.777 93.778 ^R	2014-020 2014-021 2014-035 2014-036 2014-037	2014-020 2014-021 2014-035 2014-036 2014-037 2014-038	2014-037 2014-039	2014-020 2014-021			2014-021	2014-021	2014-021 2014-037		2014-021 2014-037 2014-040 2014-041
93.847		2014-069*									
93.959	2014-021 2014-023	2014-021 2014-023					2014-021	2014-021 2014-023	2014-021 2014-025	2014-023 2014-030	2014-021
United S	tates Depar	tment of Ho	meland Secu	urity							
97.036	2014-042	2014-042				2014-042			2014-043 2014-044	2014-042	
97.039	2014-042	2014-042				2014-042			2014-043	2014-042	
97.067	2014-045 2014-046	2014-045 2014-046				2014-047			2014-043		

 $^{^{\}rm R}$ CFDA number includes expenditures of American Recovery and Reinvestment Act (ARRA) funding. * CFDA number is included within the Research and Development Cluster.